## NATIONAL LIBRARY OF AUSTRALIA

# **ANNUAL REPORT**





Published by the National Library of Australia Parkes Place CANBERRA ACT 2600

ABN: 28 346 858 075

Telephone:(02) 6262 1111Hearing or speech impaired—call us via the National Relay Service on 133 677Facsimile:(02) 6257 1703Website:www.nla.gov.auAnnual report:www.nla.gov.au/policy/annual.html

© National Library of Australia 2011

National Library of Australia

Annual report/National Library of Australia – 8th (1967/68) Canberra: NLA, 1968 – v.; 25 cm. Annual. Continues: National Library of Australia. Council. Annual report of the Council = ISSN 0069-0082. Report year ends 30 June. ISSN 0313-1971 = Annual report – National Library of Australia. 1. National Library of Australia – Periodicals.

#### 027.594

Coordinated by the Executive and Public Programs Division, National Library of Australia Printed by Union Offset

Front-cover images, clockwise from top left: see page 110; The National Library of Australia; Jacques Arago (1790–1855), *Réception à Diely, Timor* (detail) 1818, nla.pic-vn5016825; see page 18; see page 16; see page viii; see page 40; Jacques Arago (1790–1855), *Réception à Diely, Timor* (detail) 1818, nla.pic-vn5016825; see page 58; see page 138



CANBERRA ACT 2000 AUSTRALIA TEL +01 2 0202 1390 FAX +01 2 0273 1133 aschaittich@nia.gov.au www.nia.gov.au

The Hon Simon Crean MP Minister for the Arts Parliament House CANBERRA ACT 2600

Dear Minister

The Council of the National Library of Australia has pleasure in submitting to you, for presentation to each House of Parliament, its annual report covering the period 1 July 2010 to 30 June 2011.

The report is submitted to you in accordance with section 9 of the Commonwealth Authorities and Companies Act 1997 and the Commonwealth Authorities and Companies (Report of Operations) Orders 2008.

The report has been prepared in conformity with the requirements set out under Clause 1 of Schedule 1 of the Commonwealth Authorities and Companies Act 1997 and with select regard to the Requirements for Departmental Annual Reports, approved by the Joint Committee of Public Accounts and Audit under subsections 63(2) and 70(2) of the Public Service Act 1999 and made available by the Department of the Prime Minister and Cabinet on 8 July 2011.

We commend the Library's achievements to you.

Yours sincerely

Chair of Council

annenvenie - insulus

Ms Anne-Marie Schwirtlich Director-General

## CONTENTS

| 1 Introd       | uction  | 1   |  |  |
|----------------|---|-----|--|--|
| Chair's repoi  | rt  | 3   |  |  |
| Director-Ger   | neral's review  | 5   |  |  |
| Summary of     | financial performance   | 11  |  |  |
| 2 Corpo        | rate Overview   | 17  |  |  |
| Role           |   | 19  |  |  |
| Legislation    |   | 19  |  |  |
| Organisatio    | 1   | 19  |  |  |
| Corporate go   | overnance   | 21  |  |  |
| Public accou   | ntability   | 24  |  |  |
| Corporate m    | anagement   | 28  |  |  |
| Information    | technology  | 36  |  |  |
| 3 Report       | t of Operations   | 41  |  |  |
| Strategy one   |   | 43  |  |  |
| Strategy two   | )   | 48  |  |  |
| Strategy three |   |     |  |  |
| 4 Finano       | cial Statements   | 59  |  |  |
| -              | ncial statements  | 61  |  |  |
| 5 Appen        | dices   | 109 |  |  |
|                | Council of the National Library of Australia and its committees | 111 |  |  |
|                | The National Library of Australia Development Council           | 117 |  |  |
| Appendix C     | National Library of Australia committees                        | 118 |  |  |
| Appendix D     | Freedom of information statement                                | 120 |  |  |
| Appendix E     | Key supporting policies and documents                           | 122 |  |  |
| Appendix F     | Consultancy services  | 124 |  |  |
| Appendix G     | Staffing overview   | 126 |  |  |
| Appendix H     | Gifts, grants and sponsorships                                  | 130 |  |  |
| Appendix I     | Treasures Gallery Appeal  | 133 |  |  |
| Appendix J     | National Library of Australia Fund                              | 136 |  |  |
| 6 Glossa       | ary and Indexes   | 139 |  |  |
| Glossary       | -   | 141 |  |  |
| Shortened fo   | orms  | 142 |  |  |
| Compliance     | index   | 143 |  |  |
| Index          |   | 144 |  |  |

## Figures

| Figure 1.1 | Income, 2010–11 and 2009–10                                  | 11 |
|------------|--|----|
| Figure 1.2 | Expenses, 2010–11 and 2009–10                                | 12 |
| Figure 1.3 | Total assets, 2010–11 and 2009–10                            | 13 |
| Figure 1.4 | Total liabilities, 2010–11 and 2009–10                       | 14 |
| Figure 1.5 | Net cash flow, 2010–11 and 2009–10                           | 15 |
| Figure 2.1 | Organisational structure, 30 June 2011                       | 20 |
| Figure 2.2 | Corporate governance structure, 2010–11                      | 21 |
| Figure 2.3 | Growth in digital collection storage, January 2003–June 2011 | 37 |
| Figure 2.4 | Digital collection storage by material, 30 June 2011         | 37 |
| Figure 2.5 | Use of Library web services, 2000–10                         | 38 |
| Figure 3.1 | Number of collection items stored and maintained             | 46 |
| Figure 3.2 | Number of collection items catalogued or indexed             | 47 |
| Figure 3.3 | Number of physical collection items delivered to users       | 50 |
| Figure 3.4 | Website access—number of pageviews                           | 51 |
| Figure 3.5 | Number of agencies subscribing to key collaborative services | 56 |
| Figure 3.6 | Number of records/items contributed by subscribing agencies  | 56 |
|            |  |    |

## Tables

| Table 3.1 | Develop, store and maintain the national collection:  |     |
|-----------|---|-----|
|           | Deliverables and key performance indicators, 2010–11  | 45  |
| Table 3.2 | National collection—storage [%]   | 46  |
| Table 3.3 | National collection—processing [%]  | 47  |
| Table 3.4 | Provide access to the national collection and other documentary resources: Deliverables and key performance indicators, 2010–11 | 50  |
| Table 3.5 | National collection delivered [% growth]  | 51  |
| Table 3.6 | Collection access—Service Charter [%]   | 51  |
| Table 3.7 | Website access—pageviews [% growth]   | 52  |
| Table 3.8 | Provide and support collaborative projects and services:  |     |
|           | Deliverables and key performance indicators, 2010–11  | 55  |
| Table 3.9 | Collaborative services standards and timeframes [%]   | 57  |
| Table F.1 | Consultancy services engaged, 2010–11   | 124 |
| Table G.1 | Staff distribution by division, 30 June 2011  | 126 |
| Table G.2 | Ongoing and non-ongoing full-time and part-time staff   |     |
|           | by classification and gender, 30 June 2011  | 127 |
| Table G.3 | Staff by equal employment opportunity group and   |     |
|           | Australian Public Service classification, 30 June 2011  | 128 |
| Table G.4 | Training days, 2010–11  | 129 |
|           |   |     |



George W. Bell Three Women and Two Men Playing Cricket in a Back Alley c.1965 digital b&w photograph Pictures Collection, nla.pic-vn5149565 New acquisition

# INTRODUCTION





George W. Bell Women Workers Supervising Sterilised Sliced Beans Being Filled into Cans at Leeton Co-operative Cannery, Leeton, New South Wales c.1942 b&w photograph; 16.0 x 21.0 cm Pictures Collection, nla.pic-vn4969329 New acquisition

## **CHAIR'S REPORT**

In November 2010, Jan Fullerton AO retired as Director-General of the National Library of Australia after 11 years in that role and 43 years as a Library employee. The retirement of such a long-serving leader is a moment of great significance in the history of any organisation.

Over the entire period of her service and, more particularly, in her leadership role, Jan has left an indelible stamp on the collection, the means of access to that collection and on the culture of the Library. Her contribution to the employees and users of the Library and to the library profession throughout Australia has been justly celebrated on a number of occasions. I wish to add my appreciation of that contribution on behalf of the Council of the Library.

The transition to the new leadership of Anne-Marie Schwirtlich has been smooth; the Council has already come to appreciate her leadership as the new Director-General. Her experience, as the State Librarian of Victoria, has given her worthy preparation for her new



role. This transition has occurred at a time when libraries throughout the world are facing what is perhaps the greatest challenge since their creation. The proliferation of electronic material and issues of access to it via the internet create opportunities, demands and risks for all major libraries throughout the world. The Library was one of the first to react to the significance of this development, but its early leadership in adapting to this challenge is gradually slipping away.

Unlike the overwhelming majority of nations, which have legislation requiring publishers to deposit all publications with a central library, Australian legislation has not caught up with digital publishing. The legislation has not yet been extended to encompass electronic forms of publication and to public websites. The Library has made significant progress in digitising its collection, particularly pictures, newspapers and music. This is only the beginning, however, of a very long and expensive process, which is not yet funded. The Library has begun scoping a project to replace our ageing digital system and to put us in a position to substantially expand the availability of our collection through the innovative *Trove* service.

This technology ensures that the Library is a truly national library and not simply a service available to those who live in or visit Canberra. In asserting this, I do not underestimate the significance of the 500,000 visitors that use the reading rooms and enjoy our exhibitions in the Library as a physical space. This remains a primary focus of the services that the Library provides.

During the 2010–11 year the Library embarked on a project to open the entire ground floor of the Library building to the public. The Treasures Gallery and new Exhibition Gallery are nearing completion and a new entry service desk and work area have been created in the Main Reading Room. With the conclusion of this project, it is proposed to integrate and redevelop other reading rooms, to improve reader services and amenities and increase service efficiency.

This reconfiguration is designed to ensure that the Library remains a leading centre for scholarship and research and continues to act as host to the large number of writers, academics, researchers, creative artists and others who use the collections and the services on site.

In conclusion, I wish to acknowledge the skill and professionalism of the staff of the Library. In this, my first full year as Chair, I have been increasingly impressed by these qualities. I also wish to thank the other members of the Council for their dedication and the stream of ideas and comments which have ensured that the Council has successfully fulfilled its role of determining broad policy issues and supervising the implementation of those policies, in order to serve the purposes of the legislation under which we are constituted.

The Hon James J. Spigelman AC

## **DIRECTOR-GENERAL'S REVIEW**

Collaboration has been a strong focus for the National Library of Australia during 2010–11. The Australian library sector is renowned for its collaborative achievements and the Library makes a significant contribution to this through its leadership role and investment in infrastructure to support national resource discovery and sharing.

In particular, we have been working closely with our National and State Libraries Australasia (NSLA) colleagues to complete several of nine major projects known as *Reimagining Libraries*, and to progress the remaining projects. Two years ago, NSLA libraries agreed to work together to achieve a shared vision of 'one library' where anyone seeking to use the services of a NSLA library would receive a consistently high level of service that is based on a common set of policies and standards. The Library is



leading and contributing to a wide range of strategic projects, including: uniform copyright access guidelines, improved user access to electronic resources, new models for reference services, improvements to the delivery of collection items through interlibrary loan and document supply services, models for collaborative collection development and collaborative approaches to digital collecting and preservation. Much of the work undertaken under the auspices of *Reimagining Libraries* has been based around improving internal workflows and practices in NSLA libraries. For example, the Library has recently completed a major survey and report on processing archival collections, which will lead to improvements in organisational structures, workflow practices and performance in collections management.

While the Library shares a special working relationship with the state and territory libraries, we collaborate with many other libraries and collecting institutions to build national systems to support the information needs of Australians. *Libraries Australia* is the key service through which the Library collaborates with Australian libraries, and provides infrastructure to support collection management, cataloguing, interlibrary lending and document supply. During the year, membership of *Libraries Australia* increased from 1263 to 1301 libraries, with growth in the membership of school libraries, a previously under-represented group. The Library continues to collaborate with the global library network, Online Computer Library Center (OCLC), through which *Libraries Australia* members have access to, and share their data with, a global database of library collections known as WorldCat.

Our newest service, *Trove*, reaches well beyond the library sector and heralds a new stage in the Library's collaboration with the broader collecting and research sectors. *Trove* offers a single place where users can discover the wealth of information that is held in the collections of more than 1,000 Australian libraries, galleries, museums, archives and universities. After a short period of operation, *Trove* is now an essential starting point for discovering information about Australia and Australians, with the number of visits per day averaging 35,000 and the number of pageviews per day averaging 500,000. *Trove* provides public access to more than 240 million items, 67 per cent of which are available online. In the past year the content in *Trove* has grown significantly, with a highlight being the addition in May 2011 of more than 113 million records for electronic journal articles, which were added through a partnership arrangement with two vendors. Users of *Trove* are able to access the full text of these articles if their library has a relevant subscription. *Trove*  continues to attract very strong engagement and data contribution from users: over 30,000 of these users have registered their profile with *Trove*; over 33 million lines of digitised newspaper text have been corrected; over 3,500 lists and bibliographies have been created; and over 800,000 subject tags have been added.

*Trove* received the 2011 'Excellence in eGovernment' Award as the most outstanding government IT initiative across federal, state and local government from 62 nominations. *Trove* also won the award for the best initiative in the Service Delivery Category.

Digitisation remains a high priority for the Library and this has been a highly productive year working in partnership with libraries and publishers to increase access to freely available digitised content. Early in the year, we issued guidelines for institutions wanting the Library to digitise newspaper titles on their behalf for inclusion in the digitised Australian Newspapers collection, which is searchable through Trove. Collaborative projects included digitisation of: regional Victorian newspapers, funded by the State Library of Victoria; the Longreach Leader, funded by the Longreach Regional Council; three local titles, funded by the Liverpool City Council; three titles funded by the ACT Library Service; and six others, funded by the Hawkesbury Library Service. Digitisation of an early feminist newspaper, The Dawn, was funded by the public following an online fundraising campaign. The Library also recently commenced a fundraising campaign in collaboration with The Canberra Times, in order to digitise in-copyright issues published between 1955 and 1996. It is hoped that the first stage of this major project, 1955 to 1975, will be completed in time for the Centenary of Canberra celebrations in 2013. Digitisation of *The Australian Women's Weekly*, undertaken in association with Australian Consolidated Press and the State Library of New South Wales, was completed in November 2010. The first 50 years of *The Weekly*, representing 232,000 pages of articles, photographs and advertisements, which offer a unique insight into the social history of Australia in the twentieth century, are now freely available to the public. In addition to these collaborative projects, the Library has continued its regular digitisation program, adding 12,907 items online this year, including photographs by Peter Dombrovskis, E.W. Searle and Wes Stacey and selected maps and music.

The Library values the opportunity to work cooperatively with other national cultural institutions and government agencies. We manage the Community Heritage Grants Program on behalf of several funding partners: the Department of the Prime Minister and Cabinet Office for the Arts, the National Archives of Australia, the National Film and Sound Archive and the National Museum of Australia. In November, the program distributed \$418,000 to 70 community groups representing every state and territory, to assist with the preservation of locally held collections of national significance. Funding from the Department of Families, Housing, Community Services and Indigenous Affairs (FaHCSIA) enabled the Library to make 190 interviewes from the *Bringing Them Home* oral history project available online. We also re-interviewed 29 original interviewees about their lives and views since the national Apology to the Stolen Generations. The Library has made good progress on a much larger FaHCSIA-funded oral history project, *Forgotten Australians and Former Child Migrants*. To date, 66 interviews have been conducted, 35 of which are available online via the Library's website.

The fundamental work of collection building was a strong priority for the Library. As well as receiving 17,969 Australian publications through legal deposit and acquiring 51,513 items for the Australian and overseas printed collections, the Library acquired a wide selection of interesting, rare and iconic items across a range of formats, for example:

- A rare botanical book from the Napoleonic era by botanist and gardener to Empress Josephine, Aimé Bonpland, *Description des Plantes Rares Cultivées à Malmaison et à Navarre*, containing 20 plates of Australian flora, including plants collected by Baudin and from the earlier d'Entrecasteaux voyage.
- A Bible, issued by the Royal Navy, featuring a convict broad arrow on the cover. This copy belonged to convict Amos Crisp, who arrived in New South Wales in 1816. It was donated by his descendants.
- Henric Nicander's *Dissertatio de Quadrante Murali*, a 1770 Swedish thesis on John Bird's method of constructing mural quadrants which contains an overview on navigation and longitude. A mural quadrant was used aboard the *Endeavour*.
- A large collection of material relating to the 2010 federal election collected for the *PANDORA* archive. More than 300 websites were collected ranging from party and candidate sites, YouTube video sites for the major parties, media commentary, *The Sydney Morning Herald*'s election coverage pages from 17 July until 14 September and the Australian Electoral Commission's virtual tally room, which was collected twice on election night and again at the completion of counting. In addition, over 2,800 printed items were collected, including how-to-vote cards, fliers and posters.
- Zhong gong zhong yao li shi wen xian zi liao hui bian (Classified Documents on the Chinese Communist Party), an outstanding 300-volume resource containing copies of thousands of important classified documents related to the history of the Chinese Communist Party.
- A copy of Teodosio Ximenes' *Ha'u maka Lucas*, the first novel written in the Tetum language of East Timor. The work deals with Timor's stolen generation—children removed from their families by the Indonesian military to be brought up as Indonesian Muslims. The Library's copy is signed by the author.
- The Fitzwilliam Book of Hours, a Folio Society facsimile of the original held by the Fitzwilliam Museum, in Cambridge. Created in Bruges around 1510, when Flemish illumination was at its peak, this superbly illustrated volume is considered one of the finest Books of Hours.
- *Irish Newspaper Archives*, the largest online database of Irish newspapers, with coverage of titles from 1763 to the present.
- Asia Studies Full Text Online, which brings together thousands of reports covering 55 countries in Asia, Australasia, the Pacific rim and Pacific islands on a multitude of business, government, economic and social issues.
- Two charts annotated by French navigator Louis de Freycinet during his 1817–20 voyage on the Uranie, several letters discussing the voyage, and a beautiful Jacques Arago watercolour of Freycinet and his wife Rose stepping ashore in Dili, East Timor, in 1818. These items were supplemented by a generous donation of Freycinet material from the Woodside Valley Foundation, comprising letters by Freycinet family members, another annotated chart, and a full manuscript transcription of Rose de Freycinet's journal recording her voyage around the world.
- Several maps highlighting the interest of Japan in Australia and the world, including a large woodblock world map published in Edo in the 1780s, showing an anachronistic *Terra Incognita*, and a series of Japanese industrial and military maps of Australia and the region published during the 1930s–40s.

- A rare eye-witness drawing of an armed attack by a group of Darling Downs squatters on a group of Indigenous people. The 1840s drawing is by squatter Thomas John Domville Taylor.
- Documentary photography of many aspects of contemporary life, including use of the 'basics card' and gathering bush tucker in Northern Territory communities, Islamic communities in Melbourne, the Queensland floods, protesting detainees at the Villawood Detention Centre, and the first public charge pod for electric cars. Photographs from past decades include 1950s women factory workers, 1960s domestic scenes at the Lake Tyers Aboriginal Mission, and 1970s fellmongers and tanners.
- Notable Manuscripts acquisitions, including the archives of art historian Professor Bernard Smith and Professor Hugh Stretton, one of Australia's most influential public intellectuals; the personal papers of two Miles Franklin award-winning novelists Randolph Stow and David Foster, and the collection of musical manuscripts of refugee composer Felix Werder, an important acquisition arising from the exhibition *The Dunera Boys: Seventy Years On.*
- Among the many prominent Australians interviewed for the Oral History collection were expatriate author Kate Jennings, gardener Peter Cundall, champion axeman Vic Summers, director Neil Armfield and many former politicians for a joint project with the Museum of Australian Democracy. New social history projects included interviews on the experience of polio and with Indigenous service personnel, and a project on dog trappers.

Construction of the Treasures and Exhibition galleries and associated renovation of the Main Reading Room was completed on time and on budget in June 2011. The Main Reading Room features new service desks and an informal reading area as well as new shelving for reference collections and journals. Opening on 8 October 2011, the new Treasures Gallery will feature some of the Library's most prized items, including James Cook's *Endeavour* journal, the papers of Edward Koiki Mabo, Australia's earliest printed document and Jørn Utzon's model for the Sydney Opera House shells.

The Friends Lounge was relocated from the ground to the fourth floor to make space for the Treasures Gallery. The Friends are strong advocates for the Library and they continue to support our activities through a vibrant events program and funding for an annual travelling fellowship. This year's major Friends events, the Kenneth Myer Lecture—given by Maggie Beer—and the celebration of gardening guru Peter Cundall, both resulted in a packed theatre.

The Library's events program was also well supported. Notable events included the 2010 Seymour Lecture in Biography by acclaimed English author Frances Spalding, David Suzuki's lecture on his publication *The Legacy*, and our major conference, *True Stories: Writing History*. There were no major exhibitions during the year due to building works. The highly successful Dunera Boys exhibition, which was held in the Visitor Centre, brought us into contact with many Dunera Boys and their families, resulting in donations of collection material.

The generosity of friends and supporters enables the Library to offer fellowships, hold exhibitions, lectures and other events, and continue with important work such as digitising collections for national access. Four postgraduate researchers benefited from the Norman McCann Summer Scholarships and the Seymour Summer Scholarship. The inaugural Minerals Council of Australia Fellowship supported postdoctoral research into the origins of the Billiton Company. The Library also offered a Japan Fellowship and four Japan Study Grants, from the Harold S. Williams Trust, to support research at the Library using the Japanese collections.

The Kenneth Binns Lecture was delivered by Christopher Koch as the opening address at the *True Stories* conference. The Binns and Friends of the National Library fellowships supported travel for two staff to Washington and the United Kingdom to undertake research into the use of social media by libraries and management of digital archives.

In last year's *Annual Report* the need to replace old and inadequate systems with new, robust scalable tools for collecting and preserving digital collections was noted as a significant issue. To address this need, the Library has commenced a project to implement a next-generation digital library infrastructure to support rich, petabyte-level, digital Australian collections that are well managed, preservable and accessible for the long term. Prior to starting the project, the Library undertook a detailed investigation of existing open-source and proprietary solutions that are in use or development by other national libraries and vendors. The Library will work on this as one of its highest priorities for the next four years.

The Library has initiated an in-depth review of its collecting of print publications from overseas. Last financial year, approximately 22,000 publications were collected, with most published in the United States, the United Kingdom, Indonesia and China. The objective of the review is to assess options for reducing the costs associated with acquiring and processing overseas print publications, taking into account the needs of researchers and trends and developments in information dissemination, such as e-publishing and mass digitisation of older publications. The review will recommend a strategy for implementation over the next five years and will form part of the Library's forthcoming strategic planning.

Council members and senior staff have embarked on discussions to develop a set of strategic priorities that will guide the Library's work over the next three years. The outcome of our strategic planning process may necessitate a realignment of priorities and funding in order for the Library to operate effectively in the digital world. At the same time, the Library will be seeking to take advantage of the opportunities offered through the National Broadband Network to extend the reach of our discovery service, *Trove*, and our significant digital content. We will also pay close attention to the government's agenda for the National Cultural Policy and we will actively promote the role of libraries within the Australian cultural landscape.

Two corporate management priorities have been a review of the Library's occupational health and safety systems and the development of an environmental management system. These initiatives reflect a strong commitment to our responsibilities that will build upon our recent achievements.

The government funding model, including the application of the efficiency dividend, will continue to challenge the Library to meet its statutory obligations. The challenge is significant, with the efficiency dividend having reduced the Library's base funding by almost \$4 million in the last four years. Much work has been done to improve efficiency and the Library will work closely with the portfolio department and other agencies to identify further opportunities for efficiency savings. With information increasing rapidly and client expectations at an all-time high, this is a critical time for the Library.

anne Marie Schwirthen

Anne-Marie Schwirtlich

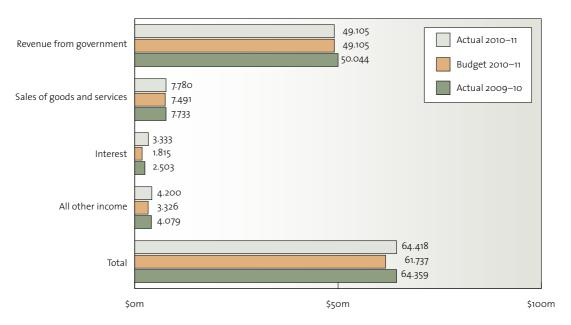
## SUMMARY OF FINANCIAL PERFORMANCE

#### **Operating outcome**

During 2010–11, income, including revenue from government, amounted to \$64.418 million and expenses were \$71.982 million, resulting in a deficit of \$7.564 million. It should be noted that, from an income statement perspective, the Library does not receive appropriation funding for depreciation of the national collection totalling \$11.936 million, which forms part of operating expenses. Government funding for the purchase of collection material is instead provided through an equity injection totalling \$9.743 million.

#### Income

Total income of \$64.418 million for 2010–11 was \$2.681 million above budget and compares to total actual income of \$64.359 million for the 2009–10 financial year. Figure 1.1 below shows a comparison of income across items against budget for the 2010–11 and the 2009–10 financial years.

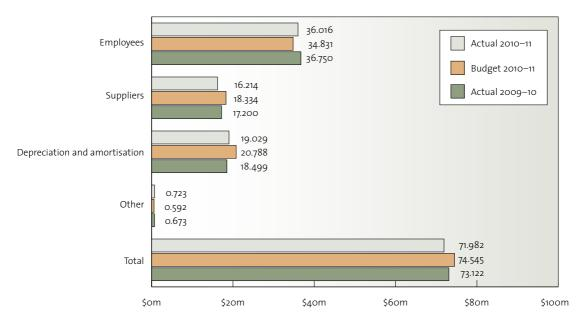


#### Figure 1.1 Income, 2010–11 and 2009–10

The major variations between financial years relate to increases in interest revenue of \$0.830 million and a decrease in revenue from government of \$0.939 million. The increase in interest revenue is primarily the result of increased deposit rates received during 2010–11. The reduction in revenue from government largely reflects one-off funding of \$0.805 million received in 2009–10 to develop a business case for the implementation of infrastructure to enable various cultural institutions, including the Library, to digitise existing collections and to collect, manage and provide access to their digital collections.

#### **Expenses**

Total expenses of \$71.982 million were \$2.563 million below budget and \$1.140 million less than the 2009–10 financial year expenditures. Figure 1.2 shows a comparison of expenditure across items and against budget for the 2010–11 and 2009–10 financial years.



#### Figure 1.2 Expenses, 2010–11 and 2009–10

Employee expenses were \$0.734 million less than 2009–10 expenditure and this is largely the result of a combination of factors including: a net reduction in leave expenses of \$0.797 million associated with a reduction in the value of long service leave liabilities due to the movements in the long-term bond rate during 2010–11 and increased leave expenses having been recognised in 2009–10 as a result of the Library's enterprise agreement, where performance based pay was abolished and incorporated into base salary; increased capitalisation of staff time of \$0.320 million associated with the development of internally developed software and digitisation of collection material, which has the effect of reducing salary expenditure; and a small reduction in staff numbers (8.2 average staffing level). These reductions were partially offset by base salary increases that were provided to staff under the Library's enterprise agreement.

Supplier expenses were lower (\$0.986 million) than 2009–10 expenditure largely due to the expenditures associated with the funding received in 2009–10 to develop a business case for the implementation of digital collection infrastructure.

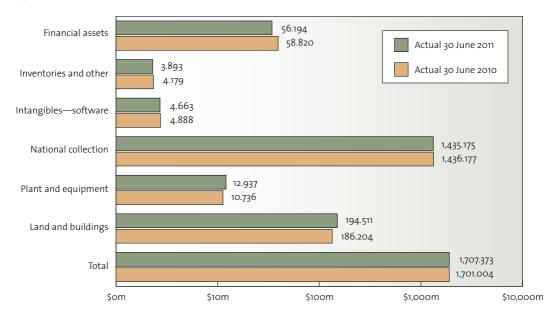
Depreciation and amortisation expenses were \$0.530 million higher than 2009–10. Of this variation, the primary reasons for the increase include: building depreciation increased by \$0.174 million as a consequence of the building revaluation undertaken in June 2010; and depreciation for plant and equipment increased by \$0.251 million largely as a result of the replacement of existing assets.

## Equity

The Library's total equity increased by \$5.564 million to \$1,689.765 million in 2010–11. The net increase was a result of an equity injection (\$9.743 million) for collection acquisitions; a net revaluation increment (\$3.385 million) following the revaluation of the Library's land and buildings; and the net operating result (\$7.564 million) for 2010–11.

#### Total assets

Figure 1.3 shows that the total value of the Library's assets increased by \$6.369 million to \$1,707.373 million in 2010–11.



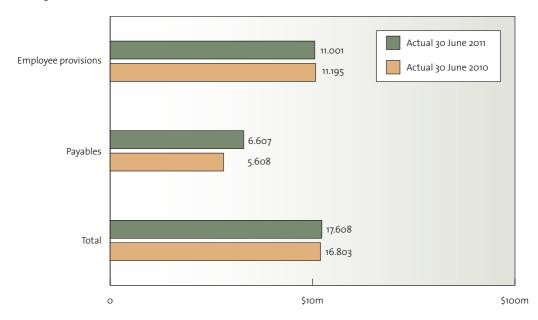
#### Figure 1.3 Total assets, 2010–11 and 2009–10

Note: A logarithmic scale is used.

The increase in non-financial assets (\$8.995 million) was the result of the revaluation of the Library's land and buildings (a net increment of \$3.385 million); and the net difference between current year assets acquisitions, disposals and current year depreciation expenses (\$5.346 million). In addition, there were increases in the value of inventories (\$0.182 million) and the value of prepaid supplier expenses (\$0.082 million). The decrease in financial assets (\$2.626 million) relates primarily to an increase in receivables (\$0.361 million); an increase in cash at bank (\$2.088 million); and a reduction in investments (\$4.969 million).

#### **Total liabilities**

As Figure 1.4 shows, the Library's total liabilities increased by \$0.805 million from last financial year to \$17.608 million.



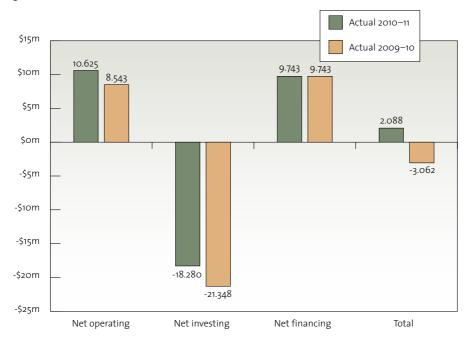
#### Figure 1.4 Total liabilities, 2010–11 and 2009–10

Note: A logarithmic scale is used.

The changes in liabilities relate to an increase in supplier payables (\$1.261 million) and reductions in grants payable (\$0.007 million); employee provisions (\$0.194 million); and other payables (\$0.255 million).

#### Cash flow

Overall, in 2010–11 there was an increase in the Library's cash balance, which increased by \$2.088 million to \$6.224 million as at 30 June 2011. Figure 1.5 shows a comparison of cash flow items for 2010–11 and 2009–10.



#### Figure 1.5 Net cash flow, 2010–11 and 2009–10

The decrease (\$2.082 million) in net cash from operating activities reflects the comments previously made under 'Income' and 'Expenses'. The decrease (\$3.068 million) in the net cash used by investing activities primarily reflects the net movement of funds from investments to cash at bank between financial years (\$8.585 million); an increase (\$6.122 million) in the investment in property, plant and equipment, and intangibles; and an increase (\$0.605 million) in proceeds from the sale of property and plant and equipment as a consequence of the sale of an apartment gifted to the Library. The increase in the investment in property, plant and equipment and intangibles is largely the result of increased building expenditure during 2010–11 as a result of the construction of the Treasures Gallery. There was no variance in net cash from financing activities between financial years, as the Library's equity injection provided by government to fund collection acquisitions remained unchanged.



Pierre Redouté (1795–1840) Acacia Armata plate 55 in Description des Plantes Rares Cultivées à Malmaison et à Navarre by Aimé Bonpland Paris: De l'Impr. de P. Didot l'aîne, 1813 nla.aus-vn5013035-79X New acquisition ACACIA: foliis vertical

Habitat in

visé dès

RAMEAUX drique

> mèn prin dir do

ACACIA ARMATA. ibus, dimidiato-oblongis, glabris, mucronulatis, margine altero rectiusculo, otundato ; stipulis spinoso-setaceis; capitulis globosis , solitariis.

sposées de manière à ce que l'un des bords regarde. dles sont attachées. Ce bord, qu'on VERVIEW CORPORATE O

#### ACACIA ARMATA

Habitat in seven Hellendia

Perer commune, de trois à quatre piede de hauteur ( c mittre), di siné des le collet de sa racine, feuilla.

RAMMARX diterrets, desits, tressempprochés les uns des autres, cylindréques, très-finilles et parsenés de poils dans leur entremite.

Furnaria diterines, verticales, longues de six a huit lignes (a estinmètre), acoides, macroaces, aregolemant divisées par la terranaprintipide et uniqueste de manière à ce que l'an des hords regards directement le ramean aupurt elles sont attachées. Ce hord, qu'un distributives que l'appelle exteriore, est arrondi, plane; l'antre, au sontraire, que l'appelle exteriour, est arrondi, plan grand et a peine codule dans son contour.

Serreuxs : deux petites epines, opposees, molles, tres-faildes et anvertes a la base de choque fonille.

Fursiai espírales globalens, siraés dans les nisselles des feuilles, solutiers ou génines, pédonendes.

Penniceurs glabres, cylindriques, de la longueur des feuilles.

FLEXAS d'un ponte chie, d'une odeur douer et agréable.

Giases, composule, Manchaire, marqué à son limbe de chay denna signes, droites et cipiles.

- Gossaars: cinq petales lanceolés, de la lungueur du valice, droits, de couleur bluechitre.
- Erannas: trente ou quarante de conferr janne, plus longues que la enrolle; ambieres aplériques.

Pasena, ovaire petit, style unilatiend, stigmate en tête.

Pierre Redouté (1795–1840) Acacia Armata plate 55 in *Description des Plantes Rares Cultivées à Malmaison et à Navarre* by Aimé Bonpland Paris: De l'Impr. de P. Didot l'aîne, 1813 nla.aus-vn5013035-79X New acquisition



## ROLE

The functions of the Library are set out in Section 6 of the National Library Act 1960. They are:

- to maintain and develop a national collection of library material, including a comprehensive collection of library material relating to Australia and the Australian people;
- to make library material in the national collection available to such persons and institutions, and in such manner and subject to such conditions, as the Council determines with a view to the most advantageous use of that collection in the national interest;
- to make available such other services in relation to library matters and library material (including bibliographical services) as the Council thinks fit, and in particular, services for the purposes of:
  - i the library of the Parliament;
  - ii the authorities of the Commonwealth; and
  - iii the Territories; and
  - iv the Agencies (within the meaning of the Public Service Act 1999);
- to co-operate in library matters (including the advancement of library science) with authorities or persons, whether in Australia or elsewhere, concerned with library matters.

The Library is one of several agencies within the Prime Minister and Cabinet portfolio with responsibilities for collecting Australian cultural heritage materials and making them available to the Australian public. The Minister for the Arts, the Hon Simon Crean MP, has been the Minister with responsibility for the Library since 14 September 2010. The then Minister for Environment Protection, Heritage and the Arts, the Hon Peter Garrett AM, MP, was the Minister responsible from 1 July 2010 to 13 September 2010. The affairs of the Library are conducted by the National Library Council, with the Director-General as executive officer of Council.

## LEGISLATION

The Library was established by the *National Library Act 1960*, which defines the Library's role, corporate governance and financial management framework. As a Commonwealth statutory authority, the Library is subject to the *Commonwealth Authorities and Companies Act 1997*, which provides the reporting and accountability framework.

## ORGANISATION

The Library's senior management structure comprises the Director-General and six Assistant Directors-General. Figure 2.1 describes the organisational structure and senior management structure at 30 June 2011.

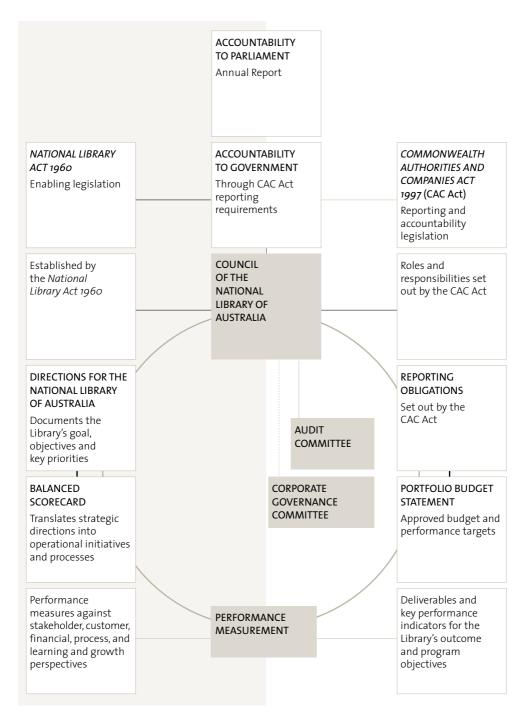
|  |  | CORPORATE<br>SERVICES                            | Mr Gerry Linehan<br>Assistant Director-<br>General               | Accountability and<br>Reform<br>Building and<br>Security Services<br>Contracts and<br>Legal Support<br>Finance<br>Human Resources   |
|--|--|--|--|---|
| DIRECTOR-GENERAL<br>Ms Anne-Marie<br>Schwirtlich |  | EXECUTIVE AND<br>PUBLIC PROGRAMS                 | Ms Jasmine Cameron<br>Assistant Director-<br>General             | Communications and<br>Marketing<br>Community Outreach<br>Development<br>Events and Education<br>Executive Support<br>Exhibitions<br>Publications  |
|  |  | INFORMATION<br>TECHNOLOGY                        | Mr Mark Corbould<br>Assistant Director-<br>General               | Collection Access<br>Collection<br>Infrastructure<br>IT Services<br>Web Publishing  |
|  |  | RESOURCE SHARING<br>AND INNOVATION               | Ms Debbie Campbell<br>(Acting)<br>Assistant Director-<br>General | Collaborative Services<br>Database Services   |
|  |  | AUSTRALIAN<br>COLLECTIONS AND<br>READER SERVICES | Ms Margy Burn<br>Assistant Director-<br>General                  | Collection Delivery<br>and Storage<br>Maps<br>Music and Dance<br>Oral History and<br>Folklore<br>Pictures and<br>Manuscripts<br>Reader Services   |
|  |  | COLLECTIONS<br>MANAGEMENT                        | Ms Pam Gatenby<br>Assistant Director-<br>General                 | Australian Collections<br>Management and<br>Preservation<br>Digitisation and<br>Photography<br>Overseas Collections<br>Management<br>Serials Collection<br>Management and<br>Standards<br>Web Archiving and<br>Digital Preservation |

#### Figure 2.1 Organisational structure, 30 June 2011

## **CORPORATE GOVERNANCE**

Figure 2.2 shows the key elements of the Library's corporate governance structure.

#### Figure 2.2 Corporate governance structure, 2010–11



#### Council

The *National Library Act 1960* provides that a Council shall conduct the affairs of the Library. The Council has 12 members, including the Director-General, one senator elected by the Senate and one member of the House of Representatives elected by the House.

At 30 June 2011 there was one vacancy on the Council. Appendix A lists Council members and their attendance at Council meetings.

In addition to general administrative compliance and financial matters, the Council considered a range of specific issues in 2010–11, including:

- the Library's strategic directions for 2012–14
- budget trend analysis information 2004–11
- new acquisitions
- the Digital Library Infrastructure Replacement project
- collection storage management
- the Strategic Workforce Plan
- collaboration in collection digitisation
- the impact of exchange rates on overseas collecting
- the publishing program
- building works and maintenance plans
- extension of legal deposit provisions.

The Council has two advisory committees: the Audit Committee and the Corporate Governance Committee.

#### Audit Committee

The role of the Audit Committee is to:

- support the Library and members of the Council in complying with their obligations under the *Commonwealth Authorities and Companies Act 1997*
- provide a forum for communication among members of the Council, Library senior managers and the internal and external auditors
- ensure that there is an appropriate ethical climate in the Library and to review policies relating to internal controls and the management of risks.

The Audit Committee comprises a minimum of three non-executive Council members. The Council Chair and Director-General also attend meetings. Details of Audit Committee members and meeting attendance can be found at Appendix A.

In 2010–11, the Audit Committee considered a range of matters, including:

- financial statements for 2009–10
- Library investments
- Library trust-account disbursements
- internal assessment of Audit Committee performance
- internal audit schedule
- Audit Committee annual report for 2009–10
- Australian National Audit Office financial statement audit strategy
- compliance report

- internal audit plan
- internal audits of: *Libraries Australia* administration; facilities management; sales and promotion and bookshop annual stocktake; collection cataloguing and the Integrated Library Management System; information technology governance and strategic planning; payroll and leave processing; and management and compliance in relation to energy, water and waste
- reports on legal services, compliance, fraud management, risk management and business continuity, contract management and training.

#### **Corporate Governance Committee**

The role of the Corporate Governance Committee is to:

- evaluate the Council's effectiveness in its corporate governance role
- evaluate the performance and remuneration of the Director-General
- oversee the development of a list of prospective members for appointment to the Council, subject to consideration and approval by the Minister.

The Committee is comprised of three non-executive Council members—the Chair, the Deputy Chair and the Chair of the Audit Committee—and has the power to co-opt non-executive Council members. Appendix A lists the Corporate Governance Committee members. The Committee met in February 2011 to consider remuneration arrangements for the Director-General.

#### Corporate Management Group

The Corporate Management Group, consisting of the Director-General and six senior executive staff, provides strategic and operational leadership for the Library. In particular, it monitors the achievement of objectives and strategies, oversees budget matters, develops policy, coordinates activities across the organisation and oversees a range of operational issues. The group meets weekly.

A number of cross-organisational committees advise the Corporate Management Group in key areas such as workforce planning, asset management, building works, public programs, collection development, events and education, exhibitions and publications.

#### **Corporate Planning Framework**

The Balanced Scorecard continues to be the Library's principal planning support system, facilitating the integration of strategic, operational and budget planning. Since its adoption in 2000–01, the Balanced Scorecard has proven to be a successful performance management tool that is well accepted by staff and other stakeholders. All scorecard achievements, initiatives and targets are reviewed regularly as part of the strategic management planning and monitoring processes.

#### **Risk Management Framework**

The Library's Risk Management Framework continues to provide effective tools for the identification, evaluation and response to risks that may impact on the collection, core business functions or strategic decision making. The Library's Risk Management Register, which is subject to annual review, is central to this framework. The register lists all identified risks to the Library, as well as risk-reduction strategies. These strategies are managed through established procedures and plans such as the Collection Disaster Plan, the Information

Technology Disaster Recovery Plan, the Business Contingency Plan for Critical Building Systems, and the Business Continuity Plan.

Risk management within the Library is overseen by the Library's Emergency Planning Committee—chaired by the Assistant Director-General, Corporate Services and including executive staff representing all business areas—which provides a clear control structure to identify, monitor, respond to and mitigate risks that may impact on the Library.

## PUBLIC ACCOUNTABILITY

#### External and internal audit

The Library's Audit Committee met three times to consider external and internal audit reports.

#### Australian National Audit Office reports

Australian National Audit Office reports containing Auditor-General recommendations that were implemented by the Library during 2010–11 were:

- Management of Recruitment in the Australian Public Service (2007–08, No. 31)
- Green Office Procurement and Sustainable Office Management (2008–09, No. 25)
- Security Awareness and Training (2009–10, No. 25)
- Fraud Control in Australian Government Agencies (2009–10, No. 42)
- Direct Source Procurement (2010–11, No. 11)
- Capitalisation of Software (2010–11, No. 14).

#### Internal audit reports

The Audit Committee considered a number of internal audit reports which are listed on page 23.

#### Parliamentary committees and government inquiries

The Library made a submission to the Book Industry Strategy Group which was established by the Minister for Innovation, Industry, Science and Research, Senator the Hon Kim Carr.

The Library made a submission to the Inquiry into the Role and Potential Benefits of the National Broadband Network conducted by the House of Representatives Standing Committee on Infrastructure and Communications.

The Library made a submission to the Office of the Australian Information Commissioner on the Draft Principles on Open Public Sector Information.

#### **Ministerial directions**

Under Section 48A of the *Commonwealth Authorities and Companies Act 1997*, the Finance Minister may make General Policy Orders specifying a general policy of the Australian Government that is to apply to the Library, provided that the Finance Minister is satisfied the Minister for the Arts has consulted the Library on the application of the policy. No General Policy Orders applying to the Library were made in 2010–11. The Library did receive, however, a Charter of Operations from the Minister and has responded with a statement of how it will fulfil the Charter. General policies of government that apply to the Library under Section 28 of the *Commonwealth Authorities and Companies Act 1997* are the Foreign Exchange Risk Management Policy, Australian Government Cost Recovery Guidelines and National Code of Practice for the Construction Industry.

#### Legal action

Action remained outstanding on a claim that was lodged in the ACT Supreme Court in 2003 on behalf of Wagdy Hanna and Associates Pty Ltd, which is seeking damages for an alleged disclosure of information in respect of a 1996 tender process for one of the Library's offsite storage facilities. The court proceedings were held in December 2008, with Justice Refshauge reserving his decision. The Library is awaiting the judgement.

#### Ombudsman

One issue relating to the Library's handling of a complaint concerning an alleged virus in a reading room computer was referred to the Commonwealth Ombudsman by a member of the public for investigation. Having examined the complaint and the Library's handling of the matter, the Ombudsman's office decided that no further investigation of the case was warranted.

#### Freedom of information

The Library received and is processing one access request under the *Freedom of Information Act 1982* (FOI Act). The Library's freedom of information statement is at Appendix D.

#### Indemnities and insurance premiums

Directors and officers of the Library are indemnified under Comcover insurance coverage. Insurance premiums cover general liability; directors and officers indemnity; property loss, damage or destruction; business interruption and consequential loss; motor vehicles; personal accidents and official travel overseas.

The Library's insurance premium received an 8.2 per cent discount as a result of its performance as measured by Comcover's Risk Management Benchmarking Survey. Under the terms of the insurance schedule of cover, the Library may not disclose its insurance premium price.

No insurance claims were made during the reporting year.

The Library is represented at the Insurance and Risk Management Corporate Insurance Forum of cultural agencies which holds regular meetings with Comcover to discuss insurance issues.

## Social justice and equity

The Library serves a culturally and socially diverse community and aims to make its collections accessible to all. The Library's collections include material in over 300 languages. Its programs and services are developed with an emphasis on public accessibility and adhere to the principles outlined in the government's Charter of Public Service in a Culturally Diverse Community. The Library is conscientiously implementing the charter, and seeks to provide all Australians with the opportunity to access documentary resources of national significance. In particular, during 2010–11 the Library:

- hosted visits from Indigenous groups, including Barkindji Elders and representatives from the Burrup Archives and Collections group, to view collection materials relating to their people and regions
- provided an introductory program to facilitate visits by members of community and educational groups for whom English is a second language and provided 9 tours to 138 people from culturally and linguistically diverse backgrounds

- supported community-based projects, including National Reconciliation Week, the Indigenous Literacy Project, Children's Book Week, Books Alive and Libraries and Information Week
- supported the development of youth and special needs arts activities through the Library's events and education programs, including collaborating with Canberra Youth Theatre Company and Liz Lea Dance
- made available online 190 interviews that were recorded for the *Bringing Them Home* oral history project
- hosted a tour for individuals from organisations that represent Forgotten Australians and Former Child Migrants as part of events that were held to mark the anniversary of the national Apology
- adopted the free National Relay Service which enables deaf and hearing- and speech-impaired people to contact the Library
- built a new assistive technology room where clients can use upgraded screen-reading software at adjustable-height desks
- continued an ongoing customer service training program for front-line staff, including mental health awareness
- initiated a collecting project on contemporary Indigenous dance to document the people and organisations involved in the evolution of this art form.

#### Service Charter

The Library's Service Charter sets out its commitment to users, the standards of service that users can expect, and the mechanisms for providing feedback or making a complaint. The Service Charter is available on the Library's website and as a print publication.

During 2010–11, the Service Charter standards were met as follows:

- 98.3 per cent of general reference inquiries were answered within standards (target: 90 per cent)
- 90.75 per cent of collection items were delivered within standards and timeframes (target: 90 per cent)
- the Library's website was available 24 hours a day for 99.86 per cent of the time (target: 99.5 per cent).

The Library welcomes feedback and suggestions for service improvements. Feedback forms are placed throughout the Library and on its website. This year, 480 formal compliments and 107 formal complaints were received from users (see Tables 2.1 and 2.2).

#### Table 2.1 Compliments received, 2010–11

| Subject  | Number | Nature   |
|--|--------|--|
| Information and online services to individuals | 432    | <ul> <li>quality, professionalism, responsiveness and dedication<br/>of staff</li> <li>quality and speed of response to inquiries and delivery of<br/>collection material</li> <li>quality of reproduction services</li> <li>quality of the website</li> </ul> |
| Public programs activities                     | 45     | <ul> <li>quality of tours and support provided for educational visits</li> <li>quality of events programs</li> <li>quality of publications</li> </ul>  |
| Facilities and support                         | 3      | <ul><li> quality of food services</li><li> quality of security staff</li></ul>   |
| Total  | 480    |  |

In addition, this year there have been several hundred informal compliments received from users of the Library's *Trove, Australian Newspapers*, and *The Australian Women's Weekly* digitisation services, as well as from participants in conferences, forums and tours organised by the Library and contributors to events and publications.

| Subject   | Number | Nature  |
|---|--------|---|
| The collection                                    | 16     | <ul> <li>availability of perceived inappropriate material</li> <li>cataloguing information provided for some collection material</li> <li>collecting decisions relating to donation offers</li> <li>collecting of digital format material</li> <li>online access to some collection material</li> </ul>   |
| Information and online<br>services to individuals | 50     | <ul> <li>access to e-resource material</li> <li>access to research resources</li> <li>browser set up, security and virus concerns</li> <li>delays, misunderstandings and perceived lack of assistance<br/>relating to requesting/receiving and discharging material</li> <li>reader registration processing</li> <li>reproduction and interlibrary lending fees</li> <li>restricted access to the collection</li> <li>users engaged in noisy behaviour</li> <li>website redesign</li> <li>wireless connectivity problems and slow response times</li> </ul> |
| Public programs<br>activities                     | 5      | <ul><li>customer service issue</li><li>quality of an event</li></ul>  |
| Facilities and support                            | 36     | <ul> <li>bag restrictions in reading rooms</li> <li>building works, noise and related issues, including reduced access to some collection material</li> <li>car parking availability</li> <li>food services</li> <li>handling of some security incidents</li> <li>maintenance undertaken in some public areas</li> <li>relocation of facilities</li> <li>space availability in the reading room during busy periods</li> </ul>  |
| Total   | 107    |   |

The Library provided explanations and/or apologies in response to all complaints, and undertook remedial action to address them as appropriate. Complaints relating to car parking were referred to the National Capital Authority as the responsible body.

During the year the Library also responded to multiple complaints from a few patrons expressing dissatisfaction with access to a range of Library services and facilities and concerns relating to browser security.

#### **Consultancy services**

The Library entered into 36 new consultancy contracts during 2010–11, at a total actual expenditure of \$601,656 (inclusive of GST). Major new consultancies involved design work for the Main Reading Room upgrade; a range of legal services; and the commencement of an internal audit services contract. Appendix F lists those consultancies with an individual value of \$10,000 or more. In addition, nine ongoing consultancy contracts were active during the same period, involving total actual expenditure of \$496,251.

#### Advertising and market research

Advertising and market research in excess of \$11,000 for non-recruitment and non-tender services amounted to \$56,940 (inclusive of GST) contracted to Adcorp Australia Ltd for newspaper advertising promoting the Library.

## CORPORATE MANAGEMENT

Corporate management can be broadly defined as covering people and asset management. Activities within these areas continued to provide staff with suitable skills, tools and an environment in which to operate at the highest levels within a building that is required to meet access and storage demands associated with a dynamic national collection. Along with these functions, the Library played a part in corporate management across other collecting and portfolio agencies through its participation in the Corporate Management Forum and shared procurement activities.

## People management

Since bringing the Aurion Human Resource Management Information System in house last year, the Library has improved service delivery to staff and management of pay- and leaverelated administration, including enhanced reporting to internal and external stakeholders.

#### Workforce planning

The Workforce Planning Committee meets quarterly to review and monitor policy and initiatives. The Council considers the annual report on workforce planning.

A Strategic Workforce Plan is developed every three years with the current plan in operation since 2009 and scheduled to conclude at the end of 2011. A range of actions and workforce planning initiatives is included in the plan, which is overseen by the Workforce Planning Committee. The Strategic Workforce Plan was augmented in 2010 to include an Information Communications and Technology sub-plan.

Under the Strategic Workforce Plan, a key focus of the past year has been the development of standard selection criteria, embedding the new e-recruitment system and related processes and the development and implementation of an employment brand for the Library.

Library staff participated in the annual Australian Public Service Commission State of the Service Employee Survey. Overall the results reflect a very positive work environment, with

most employee engagement indicators exceeding the Australian Public Service (APS)–wide benchmark. These results are monitored by the Workforce Planning Committee to inform decision-making.

#### Staff engagement

The Library's Consultative Committee continued operations within the context of the Library's Enterprise Agreement (EA) and provided an open forum for discussion. Staff and their representatives were invited to review a number of personnel-related policies and procedures that required modernising. Other major issues considered by the committee included energy management, disability services, the implications of savings and efficiency measures and parking arrangements in the Parliamentary Zone.

The Library commenced negotiations on a new EA in accordance with the government's Enterprise Bargaining Framework.

#### Remuneration (including non-salary benefits)

The Council, in accordance with the government's regime for Principal Executive Officers, determines the Director-General's remuneration. At 30 June 2011, terms and conditions of employment, such as non-salary benefits including access to motor vehicles and mobile phones for Senior Executive Service (SES) staff, continued under common law contract.

At 30 June 2011, 40 non-SES staff had enhanced benefits through salary supplementation.

Table 2.3 below shows the salary ranges for classification below SES level and the number of employees at each level.

| Classification | Salary range (\$) | Number of employees |
|----------------|-------------------|---------------------|
| EL 2           | 107,663–131,842   | 27                  |
| EL 1           | 87,384–110,021    | 72                  |
| APS 6          | 69,473–91,281     | 76                  |
| APS 5          | 61,225–65,500     | 71                  |
| APS 4          | 55,264–59,642     | 80                  |
| APS 3/Graduate | 50,292-54,315     | 75                  |
| APS 2          | 43,398-49,237     | 52                  |
| APS 1          | 37,979–41,976     | 1                   |

#### Table 2.3 Salary ranges below SES level and number of employees, 30 June 2011

As in previous years, all ongoing and longer-term non-ongoing staff participated in the Library's Performance Management Framework with progression through the pay points subject to achieving a satisfactory performance rating.

#### Fraud risk assessment and fraud control

The Library is required to review and update its Fraud Risk Assessment and Fraud Control Plan every two years. The last review was undertaken in 2009–10. Under the Library's Fraud Management Policy, all staff must be aware of their responsibilities in relation to fraud against the Commonwealth. Fraud awareness training is mandatory for all staff and, during 2010–11, a series of training sessions was made available to new staff and to staff who had not attended such training in the past four years. Fraud prevention, detection, investigation, reporting and data collection procedures are in place which, with the Fraud Risk Assessment and Fraud Control Plan, meet the Library's specific needs and comply with Commonwealth Fraud Control Guidelines. The Australian National Audit Office's *Better Practice Guide: Fraud Control in Australian Government Entities*, is currently being reviewed to identify possible improvements to fraud control processes within the Library.

#### **Ethical standards**

The Library promotes and endorses ethical behaviour by all its employees by informing staff of their responsibilities and reinforcing compliance with the APS Values and Code of Conduct through:

- references in the Enterprise Agreement
- the mandatory completion of an online induction program that includes an APS Values and Code of Conduct module by all new employees
- regular review and feedback under the Library's Performance Management Framework
- mandatory participation in fraud and ethics awareness training
- participation in, and promotion of, the Australian Public Service Commission's Ethics Advisory Service
- supporting policy and procedures such as the Fraud Awareness Policy
- clearly identified channels and support networks for employees to raise matters of concern.

#### **Disability strategy**

The Library is committed to the principles of the National Disability Strategy and continues to focus on improving access for people with disabilities to programs, services and facilities.

To integrate disability access issues into existing strategic and business planning processes the Library has substantially revised its Disability Action Plan and turned it into a Disability Framework. The key elements of the framework include: providing access to information and services; access to employment; purchasing accessible services; recognising people with disabilities as consumers of services; and consulting with people with disabilities about their needs. These elements provide the platform for further developments in reader and visitor services, collections management, and building and security services.

#### Workplace diversity

At 30 June 2011, 71 per cent of staff were female and 24 per cent identified as being from a culturally and linguistically diverse background. In 2010 the Library revised its Mature Age Staff Strategy. The Library participates in Indigenous employment programs that are offered by the Australian Public Service Commission.

#### **Occupational Health and Safety**

The Library undertook a comprehensive review of all Occupational Health and Safety (OHS) policies and engaged the National Safety Council of Australia to conduct a review of its OHS management to ensure legislative compliance.

The Library participated in Comcare's National Campaign on Health and Safety Management Arrangements (HSMAs). Comcare advised that the Library's HSMAs are compliant with the *Occupational Health and Safety Act 1991* and concluded that the Library demonstrated a commitment to consultation of HSMAs, and that adequate processes were in place to review and vary agreements and resolve OHS disputes.

The Library reviewed identified OHS risks and, in consultation with employees, undertook risk assessments of high-risk tasks or high-frequency incidents to ensure that appropriate control measures are in place.

Scheduled biannual hazard assessments were conducted of all work locations. iPads were made available to Health and Safety Representatives to record hazards in the online system. This arrangement provided an efficient and effective workflow to identify hazards against the Balanced Scorecard.

The Library installed two defibrillators and provided targeted training in their use. The opportunity of an in-house influenza vaccination was taken up by 158 employees.

Training courses that were offered to staff this year included training in dangerous goods and hazardous substances, disability confidence and peer support, and managers' and employers' OHS responsibilities. Ongoing training included mental health first aid, building resilience and conflict resolution.

The Library continued to offer employees and their families confidential counselling and provided presentations to staff on issues, including coping with workplace change, retirement, managing conflict and goal setting.

Health promotions briefings were provided on issues such as depression, bipolar disorder, wellbeing and resilience, arthritis and osteoporosis and men's health.

#### Occupational health and safety statistics

Table 2.4 Reporting requirements under the Occupational Health and Safety Act 1991

| Section 68 occurrences    | Notification and reporting<br>of accidents and dangerous<br>occurrences | There were five notifications |
|---------------------------|---|-------------------------------|
| Section 45 directions     | Power to direct that workplace, etc.<br>not be disturbed                | No directions were issued     |
| Section 29 notices        | Provisional improvement notices   | No notices were issued        |
| Section 30 notices        | Duties of employers in relation to health and safety representatives    | No notices were issued        |
| Section 41 investigations | Investigations addressing non-<br>compliance and possible breaches      | There were no investigations  |
| Section 46 notices        | Power to issue prohibition notices                                      | No notices were issued        |
| Section 47 notices        | Power to issue improvement notices                                      | No notices were issued        |
|                           |   |                               |

Data as at 30 June 2011.

There were no injuries or illness during 2010–11 that resulted in a claim for workers' compensation. This continues the decreasing premium trend that was evident during the 2009–10 financial year and is reflected in the declining premium rates as set out in Table 2.5.

## Table 2.5 Premiums for injuries suffered, 2008–09 to 2011–12 (as a percentage of wages and salaries)

| Premium rates  | 2008–09 | 2009–10 | 2010–11 | 2011–12 |
|--|---------|---------|---------|---------|
| Latest premium rates for the Library                     | 1.03%   | 1.12%   | 0.71%   | 0.59%   |
| Premium rates for all agencies combined (for comparison) | 1.36%   | 1.25%   | 1.20%   | 1.41%   |
| Library premium rate as a percentage of all agencies     | 75.74%  | 89.60%  | 59.17%  | 41.84%  |

#### Asset management

#### **Collection asset**

The collection is the Library's major asset, on which many of its services are based. The total value of the collection is \$1.435 billion.

#### Plant and equipment

The Asset Management Committee oversees the Library's strategic asset management plan and coordinates operational asset-acquisition programs. It also develops and monitors a four-year forward asset-acquisition program for strategic planning purposes and an assetdisposal program for items reaching the end of their working life. Major asset acquisitions in 2010–11 included the purchase of information technology network infrastructure and desktop equipment, shelving and equipment, as well as furniture for the new Treasures Gallery. The total value of the plant and equipment at 30 June 2011 was \$12.937 million.

#### Land and buildings

The Library's land and buildings are valued at \$194.511 million and encompass the main building in the Parliamentary Zone and the repository at Hume. These assets are managed by the Library's building management staff in accordance with priorities set by the Building Works Coordination Committee. The Committee utilises a 15-year Strategic Management Plan to set directions for building works, including a supporting maintenance program and fiveyear capital works program, which are reviewed annually by the Council.

A Strategic Building Master Plan ensures that building works are consistent with the longterm strategic direction of the Library and underpins Library facility planning and outlines estimated costs.

In 2010–11, a number of major capital works projects were managed by Library staff:

- Construction of the Treasures Gallery and Exhibition Gallery, and the refurbishment of the Main Reading Room was completed in June 2011.
- The Fire and Mechanical Services upgrade project, which commenced in late 2009, has continued, with completion anticipated by mid-2012. The works are being conducted in response to a fire services report and include the sealing of penetrations throughout the building, surveying of the fire mains to upgrade fire hydrants and hose reels, ensuring pressurisation to fire stairs and floor corridors, and upgrading of emergency lighting and exit signage.
- Documentation and scheduling for a complete mechanical refurbishment of all five passenger lifts were completed. The lifts are over 40-years old and require modernisation to ensure continued reliability. They will be refurbished progressively over a period through to March 2012.

A number of other capital works projects were completed, including: an upgrade to components of the Security Access Control system; additional digital surveillance cameras were installed to improve security control; the storage capacity of a Manuscripts stack was substantially increased by the installation of compactus shelving in line with the Strategic Building Master Plan; and the Oral History work area was remodelled in order to remove a wet area from the collection storage area, thereby minimising risk to the collection, in accordance with the Strategic Building Master Plan.

#### Heritage management strategy

The Library considers heritage issues in accordance with the endorsed Heritage Management Strategy. This includes undertaking consultation with recognised heritage specialists prior to any building works in heritage-sensitive areas.

A Conservation Management Plan was prepared in compliance with the *Environment Protection and Biodiversity Conservation Act 1999*, which provides the framework for the conservation and management of the Library building in recognition of its heritage values. The plan outlines the history of the Library and the construction of its building, describes elements that have heritage significance, and assesses that significance using the Commonwealth Heritage List criteria.

The policy for the management and preservation of the Library's historical furniture was updated during 2010–11.

## Security and business continuity

The Library's Emergency Planning Committee oversees all aspects of protective security and business continuity planning. It comprises senior staff with responsibility for corporate communications, security of staff, the collections, the building and other assets.

In 2010–11 the Library continued to focus on policy and practice in ensuring a safe, secure and accessible collection. The Library utilised external service providers to train staff and managers in current risk-management techniques.

#### Energy consumption and environmental management

The Library is committed to fulfilling its role in enhancing, protecting and sustaining Australia's natural environment and resources. In 2010–11 the Library appointed a full-time Sustainability Project Manager to oversee and coordinate all of the Library's activities in this area. During the finanacial year, the Library developed a comprehensive Environmental Management System (EMS), consistent with its obligations as a Commonwealth agency and more generally in compliance with Australian and international standards.

These strategies will ensure that the Library's EMS is consistent with the requirements of ISO 14001:2004 and is being effectively utilised by, and communicated to, staff and other stakeholders. The Library's environmental policy and EMS were formally endorsed by the Corporate Management Group in May 2011.

To date, the Library has reviewed the existing annual program of environmental management initiatives to enhance the Environmental Management Plan. Objectives and targets have been set for the Library's environmental performance and include a detailed Environmental Action Plan (EAP) for implementation. The EAP will also be integrated within the Library's broader business strategies. Other specific initiatives designed to improve environmental performance and the sustainability of the Library's operations during the financial year have included:

- plant and equipment upgrades designed to optimise energy efficiency
- a detailed environmental assessment and energy audit of the Library building to identify opportunities to improve energy efficiency
- development of a project plan to expand the existing recycling program and investigate new opportunities to reduce, reuse and recycle.

#### Purchasing

The Library continued to focus on cost-effective contract management and procurement practices that are consistent with the *Commonwealth Procurement Guidelines* and supplemented by the Library's own guidelines. The Library's procurement- and contract-related model templates were reviewed to ensure that they continue to meet government good practice, are simple and straightforward to use, and reflect terminology and conventions applicable to the commercial environment. The revised templates provide new optional clauses to allow multi-agency access to the Library's major procurement processes.

The Library undertook a number of large procurements during the year, including the Treasures and Exhibition Galleries and Main Reading Room Entry Head Contract and a complete refresh of personal computers and telecommunication facilities. The Library did not let any contracts of \$100,000 or more that did not provide for the Auditor-General to have access to the contractor's premises.

For a number of years the Library has participated in shared procurement arrangements. This method was formalised and the process escalated in November 2010 when the Library's Corporate Management Group endorsed a recommendation that, in considering all purchases with a potential value over \$100,000, the government's AusTender website should be consulted so as to take advantage of multi-agency access to purchasing/contract arrangements. This not only allowed the Library to achieve economies of scale but also, as a consequence of reduced tender processes, efficiencies in workflow that enabled procurement staff to focus on the complex, high-risk and high-value procurement processes which are particular to the Library.

Of the Library's current major supplier expense lines, approximately 50 per cent make use of shared purchasing or contract arrangements. For example, the Library has undertaken whole-of-government coordinated procurement arrangements for the purchase of personal computers; hardware maintenance; advertising services; travel management; and telecommunications services. The Library has also participated in cooperative procurement arrangements for furniture (portfolio department); freight and postage (Centrelink); power and lighting (Department of Defence); gas (National Portrait Gallery); construction/engineering/quantity surveyor/environmental management/architecture services (Department of Health and Ageing); legal services (Department of Sustainability, Environment, Water, Population and Communities); reproduction services (Centrelink); and office requisites (Department of Sustainability, Environment, Water, Population and Communities).

## Project management methodology

Use of the Library's project management methodology continues to be widely encouraged and supported across all divisions. There are a number of large projects currently underway, including construction of the Treasures Gallery and critical IT projects, and the methodology is used to assist with the ongoing planning, monitoring and implementation of these projects.

## Grants

In 2010–11 the Library operated 10 grant programs:

**Community Heritage Grants**. The Library awarded 70 grants of up to \$15,000 each to assist community organisations preserve and manage nationally significant cultural heritage collections. Financial support and assistance for this grants program were received from the Department of the Prime Minister and Cabinet Office for the Arts, the National Archives of Australia, the National Film and Sound Archive and the National Museum of Australia.

**Friends of the National Library Travelling Fellowship.** Funded by the Friends of the National Library of Australia, this fellowship provides a significant professional development opportunity for a Library staff member. The 2011 fellowship was awarded to Jennifer Lloyd from Collection Preservation.

Harold White Fellowships. Awarded to established scholars and writers, the Library funded three fellowships—to Dr Beatrice Bijon, Professor Stephanie Lawson and Professor Alistair Thomson—to spend between three and six months at the Library researching collection material in their areas of expertise. Honorary Harold White Fellowships were awarded to Mr Richard White and Dr Martyn Jolly.

**Japan Fellowships**. Fellowships of three to six months are funded from the Harold S. Williams Trust. One fellowship was awarded to Ms Amy Newland to study the Japanese woodblock artist Toyohara Kunichika.

Japan Study Grants. These grants, funded from the Harold S. Williams Trust, support scholars in Japanese studies who live outside Canberra to undertake research in the Library's Japanese and western languages collections for up to four weeks. Grants were awarded to Mr Russell Kelty, Ms Stephanie Coates, Ms Lesley Crowe-Delaney and Dr Kay-Wah Chan.

**Kenneth Binns Travelling Fellowship**. Funded by Mrs Alison Sanchez to commemorate her father, Kenneth Binns, Chief Librarian of the Commonwealth National Library from 1928 to 1947, this fellowship supports travel for professional development purposes by Library staff in the early stages of their career. The 2011 Kenneth Binns Travelling Fellowship was awarded to Russell Latham from Web Archiving.

**Minerals Council of Australia Fellowship**. Funded by the Council, this Fellowship supports research using the Library's collections on the historic roles of the minerals industry in Australian society. The inaugural fellowship was awarded to Dr Amrita Malhi.

**National Library of Australia National Folk Festival Fellowship**. With assistance from the National Folk Festival, the Library funded a four-week residency by Dr Toby Martin to research original source materials and prepare a festival performance.

**Norman McCann Summer Scholarships**. Funded by Mrs Pat McCann, the Library awarded three scholarships of six weeks to young Australians Ms Claire Fenby, Ms Sarah John and Ms Louise Mayhew to undertake research on topics in Australian history or literature.

**Seymour Summer Scholarship**. Funded by Dr John and Mrs Heather Seymour, this scholarship of six weeks to support research, preferably in biography, was awarded to Mr Andrew Junor.

## Cooperation on corporate management issues within the Prime Minister and Cabinet portfolio

The Corporate Management Forum consists of senior executives with corporate management responsibilities from 13 agencies within the Prime Minister and Cabinet portfolio and two other agencies. The forum considers issues in the areas of human resource management, financial management, procurement, information technology and facilities management with a view to achieving economies of scale, sharing experience and encouraging best practice.

The forum met four times during the year. Among matters it considered were capital planning and funding, conservation and preservation policies, collections storage, risk management, enterprise agreement making, staff training, business continuity and disaster recovery and shared services.

## **INFORMATION TECHNOLOGY**

Information technology (IT) is used by the Library to facilitate and support the development of new online services, and to ensure that these services are cost-effective, reliable and responsive. A focus of recent years has been to develop software to support collections that are held in Australian libraries and other collecting institutions. The Library has also developed software to build its digital collections. The Library uses IT to support its website and other web publishing activities. The required IT and communications infrastructure is provided in house.

#### Innovation

In 2010–11 the Library completed the initial development stages of the major discovery and access service, *Trove*. The number of items that can be discovered using *Trove* more than doubled, to some 240 million items. The role of *Trove* as a single cost-effective platform for discovery services was validated with the successful incorporation of the *Australian Newspapers* and *Australian Research Online* services into *Trove* and the subsequent decommissioning of their separate service infrastructures.

The Library also undertook a range of IT development activities that were aimed at improving services and operations, including an initiative to support the Library's development programs through the ability to recognise external sponsorship and support for digitisation in the Library's online delivery services.

Social networking and mobile computing were areas of active innovation within the Library during 2010–11. Activities included:

- participation in Libraryhack 2011, a mashup and apps competition using data from Australian and New Zealand libraries. Library collection material and descriptions were contributed through the Australian Government's open data repository, data.gov.au
- development of a mobile catalogue iPhone app for release in July 2011
- development of two rich media e-books that are based on Library collections and are suitable for mobile devices
- provision of a mobile-enabled version of the Library's website for use on smartphones
- increased use of social networking to engage with the wider community, including the *@Trove*Australia Twitter feed and the Library's fringe publishing blog.

#### Infrastructure and services

In 2010–11, the Library's digital collection increased in size by approximately 50 per cent and is now approaching 1.3 petabytes of storage (see Figure 2.3). The major contributor to storage growth was through the digitisation of Australian newspapers (see Figure 2.4). Australian newspapers (65 per cent) dominate the storage requirements, followed by archived web pages (17 per cent), then oral history recordings (7 per cent).

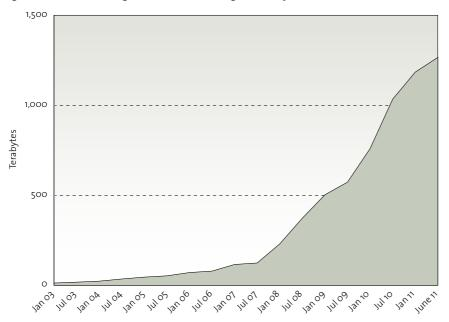
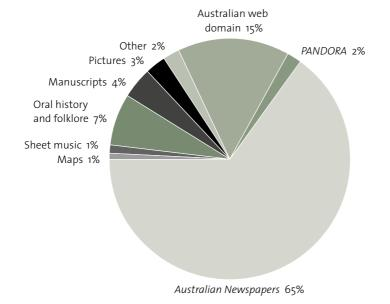
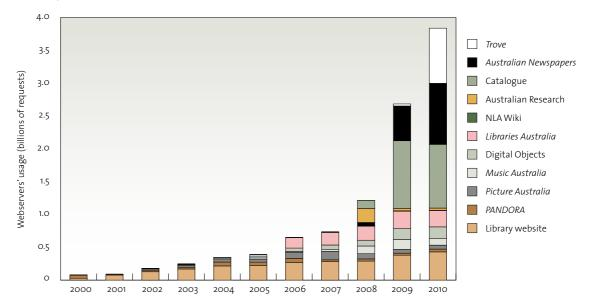




Figure 2.4 Digital collection storage by material, 30 June 2011



The Library also supports a substantial infrastructure to enable discovery of, and access to, its own and other collections. Figure 2.5 shows the growth in use of the Library's web-based services since 2000. The strong growth in activity in 2010–11 was driven primarily by access to *Trove* and *Australian Newspapers*.



#### Figure 2.5 Use of Library web services, 2000-10

During 2010–11, the Library implemented an open-source software content-management system for the main public website.

Reliable IT infrastructure underpins these storage and access services. The average availability during the year of nine key service areas is shown in Table 2.6. The target availability of 99.5 per cent was met for all services except *Trove*. *Trove* experienced a major outage following an unsuccessful migration of a database to a new file system. Following review of this incident, a number of procedural changes were implemented to reduce the likelihood of similar problems occurring in the future.

#### Table 2.6 Availability of nine key service areas, 2010–11

| Service                                   | Availability (%) |
|---|------------------|
| Local Area Network                        | 99.9             |
| File Services (Microsoft Windows Servers) | 100.0            |
| Email (Microsoft Exchange)                | 100.0            |
| Website                                   | 99.9             |
| Integrated Library Management System      | 99.6             |
| PANDORA: Australia's Web Archive          | 99.9             |
| Finance One                               | 100.0            |
| Libraries Australia                       | 99.9             |
| Trove                                     | 99.4             |

Under its asset management program, the Library continued to replace or upgrade IT infrastructure. Important developments in the reporting period included:

- commencement of preparatory work on replacement of ageing digital library systems
- provision of additional storage capacity to support digital collections, in particular, newspaper digitisation. In 2011, the Library's disk storage capacity grew to over 1 petabyte in size
- replacement of the Library's desktop PC fleet began and the standard operating environment upgrade to Windows 7. The rollout of Microsoft Office 2010 was deferred due to compatibility issues with some of the Library's corporate systems. Significant savings were achieved through the use of whole-of-government desktop purchasing arrangements
- completion of new single supplier arrangements for voice and data services, including the implementation of a VoIP phone system to replace the existing end of life PABX
- wireless access extended to a number of staff areas of the Library to support future staff use of mobile devices.

Activities undertaken to improve the energy efficiency of IT infrastructure included replacement of all desktop PCs with units that have better energy management capabilities and further server virtualisation to reduce data centre power consumption.

THEFT MERICA

Aaron Arrowsmith (1750–1823) Chart of the Southern Promontory of America from the Spanish Survey Made in the Years 1789, 1790, 1794 and 1795 1802 printed map with hand-drawn annotations by Louis de Freycinet; 91.0 x 61.0 cm Maps Collection, nla.map-rm4473 New acquisition

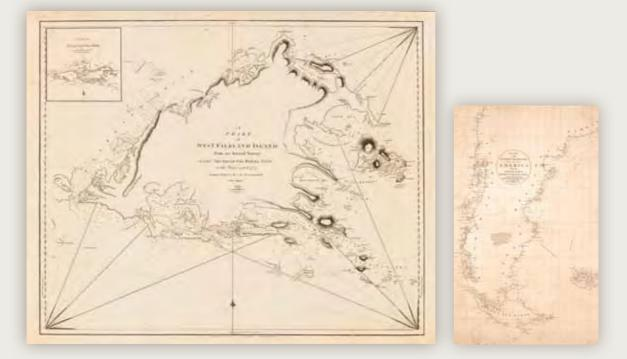
#### WEST FALKLAND ISLAND.

from an Actual Survey

(LIR) THO KHOLAR of the ROLAL XAPR an the Process of the Softy London Children of the According the Machine Children of the According to the Software According to the According to the Software According to the According to the According to the Software According to the Accor

17:97-

# **REPORT OF OPERATIONS**



Aaron Arrowsmith (1750–1823) A Chart of West Falkland Island from an Actual Survey by Lieut. Thos. Edgar of the Royal Navy in the Years 1786 & 1787 1797 printed map with hand-drawn annotations by Louis de Freycinet; 60.2 x 74.0 cm Maps Collection, nla.map-rm4472 New acquisition Performance reporting in this chapter is based on the Library's outcome and program structure set out in the Portfolio Budget Statement 2010–11. The Library has one outcome:

## Enhanced learning, knowledge creation, enjoyment and understanding of Australian life and society by providing access to a national collection of library material.

In 2010–11 the Library achieved this outcome through three strategies:

- 1 collecting and preserving Australia's documentary heritage
- 2 providing access to the National Library's collections
- 3 collaborating nationally and internationally.

## **STRATEGY ONE**

#### Collecting and preserving Australia's documentary heritage

Ensure a comprehensive record of Australian history and endeavour, and a selected record of the world's knowledge, are collected, cared for and made accessible. Australian library materials and a selection of non-Australian publications will be collected, catalogued and preserved by the Library for current and future access.

#### **Major initiatives**

Implement a new international standard for the bibliographic description of library materials. The Library will assist all Australian libraries to move to the Resource Description and Access (RDA) standard in 2010–11.

The Library has been closely involved with the development of the RDA—the new international standard for bibliographic description of library materials. From 2007–09, a Library staff member chaired the international committee responsible for developing the standard. Implementation of the RDA by national libraries involved in development of the rules is likely to occur in 2013 pending the outcome of more consultation among the libraries. In preparation for this implementation, throughout the year the Library maintained a website to communicate developments to the Australian library community, developed training materials for use by training agents who will train Australian libraries in the use of the new rules, and assessed the changes to workflows and cataloguing practices that will be required by the new standard.

Develop a strategy to strengthen our capacity so that we can significantly expand our collecting of Australian digital content and develop solutions to preserve this material for long-term access.

PANDORA: Australia's Web Archive continues to grow with around 5,000 new web titles added each year. The sixth annual harvest of the free part of the Australian web domain was carried out, resulting in around 703 million web files (or 30 terabytes of data) being collected. The results of the annual harvests are not yet available to the public due to technical and copyright reasons. Under the whole-of-government agreement that was negotiated through the Australian Government Information Management Office (AGIMO), a separate harvest of the gov.au domain was conducted in conjunction with the 2010–11 annual harvest. This agreement, endorsed in May 2010, permits the Library to collect and provide public access to government web resources without having to seek the permission of creators or publishers.

The Library is facing a significant challenge in meeting its statutory obligation to collect, manage, preserve and provide access to library material in digital form because existing systems infrastructure is outdated and insufficient for the Library's needs. To address these business needs over the next 10 years, a four-year software and hardware replacement project, called the Digital Library Infrastructure Replacement (DLIR) project, was established. To date, the project has undertaken a review of the Library's medium- to long-term digital library needs and the issues associated with the current infrastructure, undertaken a platform evaluation assessment of software that is used in the library domain, and developed a statement of requirements to redevelop the existing infrastructure with the intention of testing the market by releasing a Request for Proposal. In addition, significant progress was made throughout the year identifying and understanding our digital preservation requirements and documenting possible strategies, workflows and processes to allow the Library to fulfil its digital preservation obligations.

## Continue to review and improve our collection management workflows through internal efficiencies.

More progress was made in workflow improvements for selecting and acquiring original materials, notably through the implementation of a suite of software modules that are specifically designed for archival collection management. The integration of the two formerly separate branches of Pictures and Manuscripts will lead to further efficiencies, particularly for developing procedures for the management of large photographic archives. New procedures have been developed to allow the efficient acquisition of legacy folklore recordings made by pioneering collectors and the output of large-scale collaborative social history projects in Oral History.

#### **Issues and developments**

The Library continued to explore models for extending legal deposit arrangements to Australian non-print information including online, digital and microfilm publications. The lack of legislated arrangements for the Library to collect and ensure ongoing access to such materials is a major impediment to the Library in performing its statutory role in a digital environment. The Library reviewed a number of international and Australian state and territory models for legal deposit extension and discussed possible models and approaches with other stakeholders, including the National Film and Sound Archive, the Department of the Prime Minister and Cabinet Office for the Arts and the Library Council.

The Library conducted a review of its overseas collecting program, the aim of which was to assess options for providing access to overseas information in the face of rapidly changing digital publishing and distribution trends, including e-books and large-scale repositories of digitised books. The review analysed acquisition methods and patterns of use, and identified a number of issues and constraints in current collecting approaches. A key priority for the Library is to reduce the costs associated with its collecting program. The review resulted in a number of practical recommendations which will be progressively implemented in the new financial year.

In developing its collections of Australian publications, the Library monitors trends and developments in non-mainstream publishing and reflects these in the collections. Zines, which are non-commercial magazines generally published irregularly in limited numbers by individuals and which reflect alternative or unconventional views and subject matter, continued to be collected during the year as a record of Australian fringe publishing. The Library has set up a blog with the intention of using social networking to better interact with the fringe publishing community.

A policy on the Illumination of Collection Items on Display, which provides a framework of risk assessment and guidance when deciding whether and for how long an item should be displayed, was developed and made public through the Library's website.

Important collection items that received preservation treatment during the year include works which will be displayed in the Treasures Gallery, such as Captain John Hunter's sketchbook *Birds & Flowers of New South Wales Drawn on the Spot in 1788, '89 & '90,* a watercolour depicting bread fruit that is attributed to the colonial artist Sydney Parkinson, Patty Ffoulkes' scrapbook from 1840–44 featuring six drawings of the Darling Downs by Thomas John Domville Taylor, the *Nuremberg Chronicle* published in 1493, and Albrecht Durer's 1511 work *The Great Passion.* Another important preservation project that was completed during the year was the digitisation of the London Missionary Society collection of material on nineteenth-century China. Completion of this project ensures ongoing access to the fragile and deteriorating collection and its availability online has already attracted interest from scholars worldwide.

After international consultation, the Library chose to close down its *PADI (Preserving Access to Digital Information)* service during the year. The *PADI* website was established in 1998 and was internationally recognised as the comprehensive portal to information on managing digital collections. The decision to close the service was due to the need to upgrade the infrastructure supporting it and insufficient staff resources to meet the necessary growth in the service's coverage.

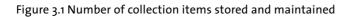
Good progress was made on implementing the Library's five-year Collection Storage Plan. Static shelving was replaced with motorised shelving units for the storage of archives and manuscripts, resulting in more efficient storage and creating space for future growth. Older units are being progressively upgraded and replaced throughout the building as part of lifecycle asset management. A major project has begun to transfer Australian retrospective print collections into separated monograph and journal sequences. More than 27 kilometres of material were separated and compacted by 30 June 2011 and this work resulted in significant storage and retrieval efficiencies.

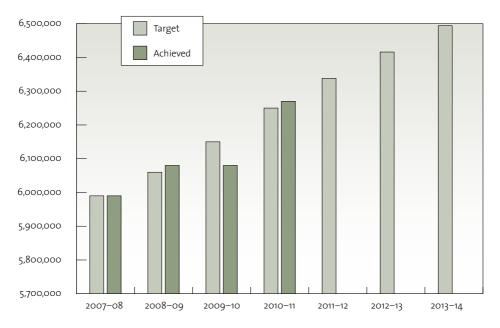
#### Performance

Table 3.1 shows deliverables and key performance indicators in relation to developing, storing and maintaining the national collection in 2010–11.

|                            | Measure                                    | Target    | Achieved  |
|----------------------------|--|-----------|-----------|
| Deliverables               | Collection items stored and maintained [#] | 6,258,000 | 6,268,852 |
|                            | Items catalogued or indexed [#]            | 81,900    | 81,808    |
| Key performance indicators | National collection—processing [%]         | 95.0%     | 91.3%     |
|                            | National collection—storage [%]            | 95.0%     | 95.3%     |

## Table 3.1 Develop, store and maintain the national collection: Deliverables and key performance indicators, 2010–11



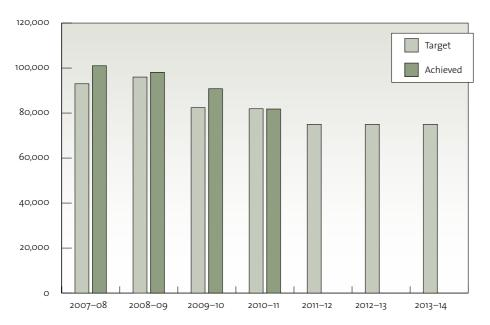


The 2010–11 target was met.

#### Table 3.2 National collection—storage [%]

| Achieved |         | Achieved | Target |       | Target  |         |         |
|----------|---------|----------|--------|-------|---------|---------|---------|
| 2007–08  | 2008–09 | 2009–10  | 2010   | -11   | 2011-12 | 2012–13 | 2013–14 |
| 96.0%    | 95.1%   | 95.8%    | 95.3%  | 95.0% | 95.0%   | 95.0%   | 95.0%   |

The 2010–11 target was met.



#### Figure 3.2 Number of collection items catalogued or indexed

The target for the combined number of items catalogued or indexed was essentially met.

#### Table 3.3 National collection—processing [%]

| Achieved |         | Achieved | Target            |       | Target  |         |         |
|----------|---------|----------|-------------------|-------|---------|---------|---------|
| 2007–08  | 2008–09 | 2009–10  | 2010 <sup>.</sup> | -11   | 2011–12 | 2012–13 | 2013–14 |
| 95.0%    | 95.0%   | 84.0%    | 91.3%             | 95.0% | 95.0%   | 95.0%   | 95.0%   |

This figure is a composite of serial check-in quality and timeliness, and cataloguing quality and timeliness. While the standards for collection processing remain below target, there has been a significant improvement against the previous year's result. The serial check-in quality and timeliness standards were met throughout the year; however the cataloguing quality and timeliness standards remained below target at year end. Cataloguing quality improvements have been implemented and maintained.

## **STRATEGY TWO**

## Providing access to the National Library's collections

To deliver, nationally and internationally, information services providing access to the Library's collections that will meet the needs of library users for rapid and easy access to collections and other resources.

#### **Major initiatives**

Build a Treasures Gallery—a permanent space in which to display iconic, rare and interesting items from our collections. A new general Exhibition Gallery and entrance to the Main Reading Room will form part of the project.

Construction of the Treasures Gallery, Exhibition Gallery and new entrance to the Main Reading Room began in December 2010 and was completed in June 2011. Following a period of exhibition installation, the Treasures Gallery will open on 8 October 2011 and the Exhibition Gallery will open on 25 November with a major international exhibition, *Handwritten: Ten Centuries of Manuscript Treasures from Staatsbibliothek zu Berlin.* 

Redevelop the Library's reading room facilities to ensure they provide easy and integrated access to our collections and information services.

Building works associated with the construction of the new galleries have led to improvements in the Main Reading Room. As well as providing a new entrance, service desk and attractive shelving for reference collections and journals, and introducing an area for informal reading and group work, the renovations have provided a more functional work area in which to process book deliveries from stacks. The security of the issue and return of books and journals in use by readers is also improved. Reader services were maintained with minimal disruption during the seven-month construction period.

Continue a major project to digitise out-of-copyright Australian newspapers.

Stage 1 of the project to digitise historic Australian newspapers concluded in June 2011 with approximately 5 million pages of newspaper content from 150 titles available for searching through *Trove*. This content represents the pre-1954 issues of all major capital city dailies as well as several regional titles. The future focus of the newspaper digitisation project will be on local and regional titles with some funding support provided by institutions who wish to contribute content to the newspaper service for searching via *Trove*. Contributor guidelines have been developed and promulgated to assist institutions wanting the Library to undertake the work on their behalf. To date, 10 institutions have provided funding to digitise content of interest to them and their user community.

Complete a major project to digitise The Australian Women's Weekly.

The project to digitise the first 50 years of *The Australian Women's Weekly* (1933–82) was completed and the 232,000 digitised pages are accessible for browsing and searching via *Trove*. The project was supported by publisher Australian Consolidated Press and also by the State Library of New South Wales which lent copies of the magazine from its collection for digitising. A public campaign to seek the donation of issues of the publication that were missing from the National Library's collection was also carried out; by the end of the year, 232 issues had been donated. A very successful public event was held to mark the completion of the digitisation project, which involved a presentation and conversations with the present and past editors about their involvement with *The Weekly*.

## *Improve our service to supply copies of collection material to users through redeveloping systems and redesigning workflows.*

A major project to redevelop *Copies Direct* is nearing completion. This service will allow direct online ordering of collection material and play a critical role in providing access to the collection to offsite users. The redeveloped service will offer improved functionality for users, such as a shopping cart facility for conveniently ordering multiple items and better security for online payment, as well as enhancements which support more efficient workflows and a more consistent approach across the Library's varied collections and reading rooms.

#### **Issues and developments**

Registered users of the Library's e-journals collection now have quicker and more direct access to journal content following the implementation of a new mode of access that enables users to click through directly to a selected journal from its bibliographic record in the catalogue. This replaces the previous method that required users to search for content via a separate e-resources portal. In addition, to highlight subscription electronic resources, a new e-resources facet has been added to the catalogue search results screen. A short video on the Library website shows users how they can access this content from anywhere in Australia.

Demand for items from the Library's physical collections is 7.3 per cent below target. Ease and convenience of access for users appears to be the decisive factor, as the biggest impacts are in the use of special collections (Maps, Manuscripts, Pictures and Oral History), newspapers (with 51 million digitised Australian newspaper articles now available online through *Trove*) and traditional interlibrary loan and document delivery services, which appear to have been affected by economic conditions around the world. Demand for copies of physical collection items supplied directly to users through *Copies Direct* remains consistent.

As part of the redevelopment of the Library's website architecture, a new approach to authoring and presenting research guides is being implemented. Based on open-source software, the guides assist users to find and use collection materials such as journal articles, biographical information, government gazettes and standards. The research guides comply with guidelines that have been agreed by all national, state and territory libraries as part of the *Reimagining Libraries* initiative, to ensure a consistent national approach to service provision.

Cataloguing of the Marcie Muir collection of Australian children's literature, a significant collection that was acquired last year, began in January 2011. It will take up to 14 months to complete cataloguing the 7,600 items in the collection.

A project to recognise people who have donated funds to support digitisation of selected collection items was completed this year. The acknowledgement takes the form of a message that names the donor and is shown whenever a page of funded digitised content is displayed for viewing.

In 2009–10, the Library conducted a pilot program using volunteers to assist with front-ofhouse enquiries on weekends and public holidays. Following the success of the trial, this has become an ongoing volunteer activity. The Library's volunteers have also expanded their role to include the provision of behind-the-scenes and building-art tours.

Twenty-seven new titles, which promote the Library's collections and are sold through more than 1,600 retail outlets in Australia and New Zealand and online through the Library's website, were published. Two publications received national and international recognition. *Australian Backyard Explorer* by Peter Macinnis was awarded the 2010 Eve Pownall Award for Information Books by the Children's Book Council of Australia, and was also included in the International Youth Library's prestigious White Ravens 2011 list. *I've Got a Feeling!* by Stephanie Owen Reeder was selected by the International Board on Books for Young People for the Outstanding Books for Young People with Disabilities 2011 list.

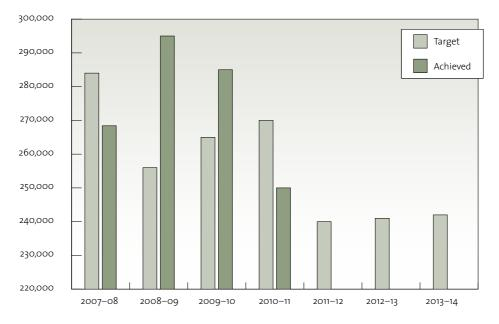
Work is well underway on a project to develop a model for e-book publishing based on the Library's collection. A pilot project derived from the award-winning *Voss Journey* festival with the National Film and Sound Archive is testing collaborative workflows for authoring and editing e-books, as well as how richly varied collection material can be presented in e-book formats for mobile devices.

#### Performance

Table 3.4 shows deliverables and key performance indicators in relation to providing access to the national collection and other documentary resources in 2010–11.

## Table 3.4 Provide access to the national collection and other documentary resources: Deliverables and key performance indicators, 2010–11

|                               | Measure  | Target  | Achieved |
|-------------------------------|--|---------|----------|
| Deliverables                  | Physical collection items delivered to users [#] | 270,000 | 250,195  |
|                               | Website access—pageviews [#] (millions)          | 260     | 339      |
| Key Performance<br>Indicators | Collection access—Service Charter [%]            | 100%    | 100%     |
|                               | National collection delivered [% growth]         | 2%      | -12.3%   |
|                               | Website access—pageviews [% growth]              | 7.0%    | 22.0%    |



#### Figure 3.3 Number of physical collection items delivered to users

The target was not met.

#### Table 3.5 National collection delivered [% growth]

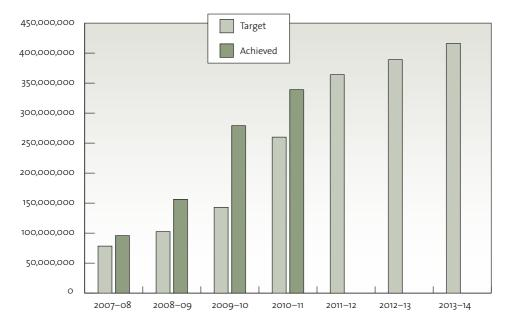
| Achieved |         | Achieved | Target | Target |         |         |         |
|----------|---------|----------|--------|--------|---------|---------|---------|
| 2007–08  | 2008–09 | 2009–10  | 2010   | -11    | 2011–12 | 2012–13 | 2013–14 |
| -17.6%   | 10.1%   | -3.5%    | -12.3% | 2.0%   | 0.0%    | 1.0%    | 1.0%    |

The target was not met.

#### Table 3.6 Collection access—Service Charter [%]

| Achieved |         | Achieved | Target |        | Target  |         |         |
|----------|---------|----------|--------|--------|---------|---------|---------|
| 2007–08  | 2008–09 | 2009–10  | 2010   | -11    | 2011–12 | 2012–13 | 2013–14 |
| 100.0%   | 100.0%  | 100.0%   | 100.0% | 100.0% | 100.0%  | 100.0%  | 100.0%  |

The Service Charter standards for reference enquiries responded to, collection delivery and website availability were achieved.



#### Figure 3.4 Website access—number of pageviews

The significant growth in website access that is evident over recent years resulted from the Library's introduction of new online services such as *Australian Newspapers* or the improvement of online services such as the Library's catalogue. In the current year, the growth in website access was predominately due to uptake of the Library's discovery service, *Trove*, and *Australian Newspapers*.

Table 3.7 Website access—pageviews [% growth]

| Achieved                | Achieved | Target  |      | Target  |         |
|-------------------------|----------|---------|------|---------|---------|
| 2007-08 2008-09 2009-10 | 2010     | 2010-11 |      | 2012–13 | 2013–14 |
| 23.2% 63.3% 78.1%       | 22.0%    | 7.0%    | 7.0% | 7.0%    | 7.0%    |

The target was exceeded.

## **STRATEGY THREE**

## Collaborating nationally and internationally

To provide and support collaborative projects and services that will lead to improved national access to documentary resources, and to efficiencies in the operation of Australian libraries.

#### **Major initiatives**

Continue to work collaboratively with National and State Libraries Australasia (NSLA) on a series of major projects known as Reimagining Libraries, with the aim to transform services by the national, state and territory libraries to better meet the needs of Australians for access to library services in the digital age.

The Library actively participates in the NSLA *Reimagining Libraries* Collaborative Collections Project and manages the NSLA E-resources Consortium. A major outcome of this work has been the adoption by the NSLA of a core set of electronic resources that will be available in all member libraries. The first nine products will be available to library users in 2012.

The Library also made a major contribution to the *Reimagining Libraries* Description and Cataloguing Project. The goal of this project is to improve online access via *Trove* to the documentary heritage collections of NSLA libraries, especially archival collections. The project aimed to find more streamlined and cost-effective ways of describing collections so that they are more rapidly available in national discovery systems. Among the achievements of the project were the development of a guide to describing different kinds of collections in order to improve access to them, and a report identifying efficient practices in the workflows that are associated with the acquisition and processing of archival collections. In another work package, guidelines were developed on activities associated with collecting archival collections, such as assisting donors with preparing digital collections for transfer to a library.

A significant portion of the item descriptions in *Trove* come from *Libraries Australia*, the collaborative resource sharing service that is hosted by the Library to support the workflows of all Australian libraries. A new way of sharing information about hidden library collections, developed under the *Reimagining Libraries* Description and Cataloguing Project, uses data that is contained in *Libraries Australia* records to improve the discovery of these collections in *Trove*. As well as providing improved access to these collections, this is an efficient way for libraries to describe their collections.

The Library played a key role in another *Reimagining Libraries* project which focuses on future reference services in an information landscape that is increasingly dominated by search engines and social networking sites. After an extended review, the Virtual Reference Project Group decided to close the *AskNow* chat reference service that had been operating across Australia and New Zealand. When the service was introduced in 2002 it was regarded as a groundbreaking model for reference service collaboration; however, the number of requests has substantially declined. Chat is a resource-intensive service offering and, as other technologies emerge, NSLA partners are exploring new ways to expose library collections and promote user engagement.

Continue a major oral history project, funded by the Department of Families, Housing, Community Services and Indigenous Affairs (FaHCSIA), to record the story of the Forgotten Australians and Former Child Migrants.

To 30 June 2011, 65 interviews were completed and 35 interviews placed online as part of the outcomes required by the Apology to Forgotten Australians and Former Child Migrants.

Interviews are being conducted across Australia by 37 specially trained interviewers. This national project is funded by FaHCSIA to record the experiences of Australians who grew up in institutions, orphanages and foster care.

*Complete an oral history project update to the* Bringing Them Home (Stolen Generation) *project, specifically to record follow-up interviews with selected interviewees and to facilitate access to selected interviews online.* 

The *Bringing Them Home* oral history online project was completed in January 2011, and resulted in 190 of the 340 interviews in the collection now being available through the Library's website. Summaries for most of the interviews have also been added which allow listeners to navigate easily through the recordings. Follow-up interviews were completed with 29 subjects, allowing these individuals to reflect on the years since their previous interview and talk about the impact of the Apology to the Stolen Generations on their lives. Funding from FaHCSIA has allowed the Library to significantly improve access to these interviews.

*Further improve our new national collection discovery service,* Trove, *and extend* Trove *to include journal articles and licensed electronic resources.* 

During 2010–11, the *Trove* national discovery service further confirmed its status as a key national site for accessing library and cultural collections, and for users of those collections to engage with one another.

Due to successful collaboration with other cultural institutions, the research sector and publishers, *Trove* allows every Australian to find and obtain hundreds of millions of items that form part of the national collection. During 2010–11, *Trove* expanded to encompass more than 113 million journal articles from Cengage Gale and RMIT Publishing. The Australasian Digital Theses (ADT) program and the Australian Research Online service were also integrated with *Trove*.

#### Issues and developments

*Trove* also provides a social engagement space using web 2.0 tools. The online user forum has 6700 members who use the forum to share advice on making the best use of *Trove*. In its first year, 30,000 members of the public created a profile in *Trove* to keep track of their own activities. People can add annotations in the form of tags and comments, and create their own lists of resources; more than 4,000 of these lists were created in 2010–11. The public response to the newspaper text correction function continues to be overwhelming, with more than 33 million lines of text corrected, thus improving their findability. The *Trove* support team developed a Twitter account and, in a few months, more than 800 people had signed up as followers. *@Trove*Australia tells a story about the rich content that is to be found every day in *Trove*.

Searching activity in *Trove* continues to increase steadily with the service receiving more than 35,000 visits per day. The newspaper content in particular provides a wealth of detail for research, especially by the humanities and social sciences disciplines. Many individual researchers and local history groups, such as the Light Railway Research Historical Society, Mosman Library and Rockhampton Regional Council Library, are finding the treasure in *Trove*. In 2010–11, the research sector began to identify how *Trove* could support their work. The Australian Research Council funded a project to examine climate change patterns through examination of historical newspapers—often the only published record of the weather conditions that prevailed more than a century ago.

*Libraries Australia* has welcomed an increase in membership numbers, especially from the school library sector. School libraries have used the opportunity of membership to teach students how to undertake research using authentic resources. The number of libraries interconnecting their interlibrary loan systems with *Libraries Australia* also continued to grow with over 100 libraries now accessing the service in this way. This development supports streamlined workflows for libraries and more responsive services for library users.

*Libraries Australia* has focused on improving the currency and coverage of the Australian National Bibliographic Database. A number of software enhancements have been implemented to make it easier for libraries to contribute and update their bibliographic, authority and holdings data. *Libraries Australia* also continued to work with the OCLC to improve the infrastructure supporting the exchange of bibliographic records nationally and internationally. There has been significant progress in improving the currency and accuracy of Australian library holdings in the OCLC's international WorldCat service.

The number of libraries purchasing e-resources through the Electronic Resources Australia (ERA) consortium has continued to grow steadily, especially in the TAFE and public library sectors. The price-setting mechanism has been simplified to make it easier for libraries to make their purchasing decisions. Libraries recognise that, in addition to improving access to electronic resources, a core benefit of ERA is the standardised licence terms and conditions applying to all e-resources that are purchased through the consortium.

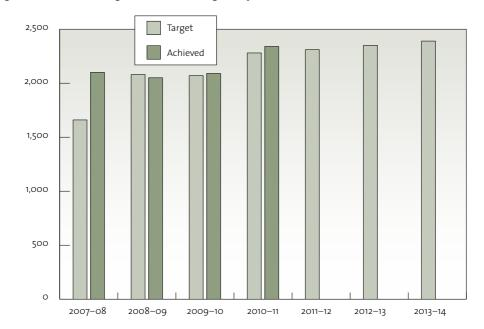
The Library coordinates the Australian Newspaper Plan (ANPlan), a cooperative NSLA initiative. Over 2010–11, ANPlan has encouraged wider contribution to the *Australian Newspapers* service by disseminating information about the service and processes for local libraries and other organisations to participate in building this resource. Through its ongoing search-and-rescue campaign to locate missing Australian newspapers, ANPlan has promoted awareness of the role of its libraries in providing permanent access to newspapers. This is the second year that ANPlan libraries have reported to the NSLA against key indicators in the areas of collecting, preserving and providing access to newspapers, thereby providing a coherent Australia-wide view of these activities. ANPlan has issued a paper on environmental conditions for storing print and microfilmed newspapers and continues to explore emerging issues in the provision of permanent access to newspapers such as the collection of electronic editions and the roles of digitisation and microfilming as reformatting strategies.

#### Performance

Table 3.8 shows deliverables and key performance indicators in relation to providing and supporting collaborative projects and services in 2010–11.

|                            | Measure  | Target     | Achieved   |
|----------------------------|--|------------|------------|
| Deliverables               | Agencies subscribing to key collaborative services [#] | 2,280      | 2,339      |
|                            | Records/items contributed by subscribing agencies [#]  | 17,205,000 | 32,303,179 |
| Key performance indicators | Collaborative services standards and timeframes [%]    | 97.0%      | 96.6%      |

## Table 3.8 Provide and support collaborative projects and services: Deliverables and key performance indicators, 2010–11



#### Figure 3.5 Number of agencies subscribing to key collaborative services

The target was exceeded due to the inclusion in reporting of a number of new services.

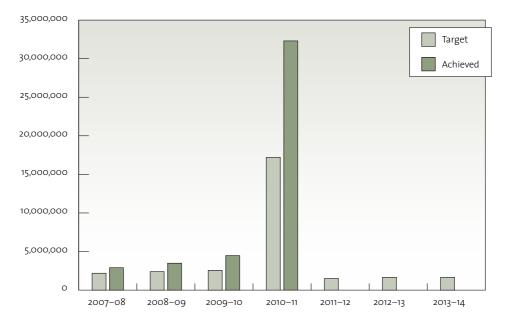


Figure 3.6 Number of records/items contributed by subscribing agencies

The increase in the number of items that were contributed by subscribing agencies is the result of the inclusion of digitised Australian historical newspaper articles in this measure for the first time.

Table 3.9 Collaborative services standards and timeframes [%]

| Achieved |         |         | Achieved | Target | Target  |         |         |
|----------|---------|---------|----------|--------|---------|---------|---------|
| 2007–08  | 2008–09 | 2009–10 | 2010–11  |        | 2011–12 | 2012–13 | 2013–14 |
| 99.4%    | 99.0%   | 97.8%   | 96.6%    | 97.0%  | 97.0%   | 97.0%   | 97.0%   |

The slight decline in the timeframes achieved was the result of an increase in the number of complex enquiries that were received by both *Libraries Australia* and *Trove*.



V. Pleé, after Raspail Développement de la Fécule dans les organs des Céréales plate 16 in Atlas supplement volume 6 to Annales des sciences naturelles by Adolphe Brongniart, Victor Audouin and J.B. Dumas Paris: Béchet jeune ..., 1825 New acquisition

# FINANCIAL STATEMENTS



C. Constans (lithographer) Nyctinome du Brésil plate 22 in Atlas supplement volume 1 to Annales des sciences naturelles by Adolphe Brongniart, Victor Audouin and J.B. Dumas Paris: Béchet jeune ..., 1824 New acquisition

## Audited financial statements

| Independent Auditor's Report                                       |    |  |  |
|--|----|--|--|
| Statement by Council, Director-General and Chief Financial Officer |    |  |  |
| Statement of Comprehensive Income                                  |    |  |  |
| Balance Sheet  |    |  |  |
| Statement of Changes in Equity (Consolidated)                      | 68 |  |  |
| Statement of Changes in Equity (NLA)                               | 68 |  |  |
| Cash Flow Statement  |    |  |  |
| Schedule of Commitments  |    |  |  |
| Schedule of Contingencies  | 71 |  |  |
| Schedule of Asset Additions  | 72 |  |  |
| Notes to and Forming Part of the Financial Statements              |    |  |  |



#### INDEPENDENT AUDITOR'S REPORT

#### To the Minister for the Arts

I have audited the accompanying financial statements of the National Library of Australia and the consolidated entity for the year ended 30 June 2011, which comprise: a Statement by Council, Director-General and Chief Financial Officer; the Statement of Comprehensive Income; Balance Sheet; Statement of Changes in Equity; Cash Flow Statement; Schedule of Commitments; Schedule of Contingencies; Schedule of Asset Additions and Notes to the Financial Statements, including a Summary of Significant Accounting Policies and other explanatory information. The consolidated entity comprises the National Library of Australia and the Trust Accounts it controlled at the year's end or from time to time during the financial year.

#### Council's Responsibility for the Financial Statements

The Council of the National Library of Australia is responsible for the preparation of the financial statements that give a true and fair view in accordance with the Finance Minister's Orders made under the *Commonwealth Authorities and Companies Act 1997*, including the Australian Accounting Standards, and for such internal control as the Council determines is necessary to enable the preparation of the financial statements that are free from material misstatement, whether due to fraud or error.

#### Auditor's Responsibility

My responsibility is to express an opinion on the financial statements based on my audit. I conducted my audit in accordance with the Australian National Audit Office Auditing Standards, which incorporate the Australian Auditing Standards. These auditing standards require that I comply with relevant ethical requirements relating to audit engagements and plan and perform the audit to obtain reasonable assurance about whether the financial statements are free from material misstatement.

An audit involves performing procedures to obtain audit evidence about the amounts and disclosures in the financial statements. The procedures selected depend on the auditor's judgement, including the assessment of the risks of material misstatement of the financial statements, whether due to fraud or error. In making those risk assessments, the auditor considers internal control relevant to the National Library of Australia's preparation of the financial statements that give a true and fair view in order to design audit procedures that are appropriate in the circumstances, but not for the purpose of expressing an opinion on the effectiveness of the National Library of Australia's internal control. An audit also includes evaluating the appropriateness of the accounting policies used and the

GPO Box 707 CANBERRA ACT 2601 19 National Circuit BARTON ACT 2600 Phone (02) 6203 7300 Fax (02) 6203 7777 reasonableness of accounting estimates made by the Council, as well as evaluating the overall presentation of the financial statements.

I believe that the audit evidence I have obtained is sufficient and appropriate to provide a basis for my audit opinion.

#### Independence

In conducting my audit, I have followed the independence requirements of the Australian National Audit Office, which incorporate the requirements of the Australian accounting profession.

#### Opinion

In my opinion, the financial statements of the National Library of Australia and the consolidated entity:

- (a) have been prepared in accordance with the Finance Minister's Orders made under the Commonwealth Authorities and Companies Act 1997, including the Australian Accounting Standards; and
  - (b) give a true and fair view of the matters required by the Finance Minister's Orders including the National Library of Australia's and the consolidated entity's financial positions as at 30 June 2011 and of their financial performance and eash flows for the year then ended.

Australian National Audit Office

S. Buchanan

Serena Buchanan Audit Principal

Delegate of the Auditor-General

Canberra 5 August 2011

#### STATEMENT BY COUNCIL, DIRECTOR-GENERAL AND CHIEF FINANCIAL OFFICER

In our opinion, the attached financial statements for the year ended 30 June 2011 are based on properly maintained financial records and give a true and fair view of the matters required by the Finance Minister's Orders made under the *Commonwealth Authorities and Companies Act* 1997, as amended.

In our opinion, at the date of this statement, there are reasonable grounds to believe that the National Library of Australia and the consolidated entity will be able to pay its debts as and when they become due and payable.

This statement is made in accordance with a resolution of the Council of the National Library of Australia.

Signed on J. J. Spigelman AC

Signed .... AMAChurth Signed ....

A. Schwirtlich Director-General G. Linehan Chief Financial Officer

3 August 2011

August 2011

≤ August 2011

# NATIONAL LIBRARY OF AUSTRALIA STATEMENT OF COMPREHENSIVE INCOME

for the period ended 30 June 2011

|   |       | Consolia       | lated          | NLA            |                |
|---|-------|----------------|----------------|----------------|----------------|
|   | Notes | 2011<br>\$*000 | 2010<br>\$*000 | 2011<br>\$'000 | 2010<br>\$`000 |
|   |       | 3 000          | 3 000          |                |                |
| EXPENSES  |       |                |                |                |                |
| Employee benefits   | 3A    | 36,016         | 36,750         | 36,026         | 36,750         |
| Supplier expenses   | 3B    | 16,214         | 17,200         | 16,118         | 17,050         |
| Grants  | 3C    | 514            | 466            | 469            | 426            |
| Depreciation and amortisation   | 3D    | 19,029         | 18,499         | 19,029         | 18,499         |
| Write-down and impairment of assets                                   | 3E    | 167            | 193            | 133            | 193            |
| Losses from asset sales   | 3F    | -              | -              | 2              | -              |
| Other   | 3G    | 42             | 14             | 42             | 14             |
| Total expenses  |       | 71,982         | 73,122         | 71,819         | 72,932         |
| LESS:   |       |                |                |                |                |
| OWN-SOURCE INCOME   |       |                |                |                |                |
| Own-source revenue  |       |                |                |                |                |
| Sale of goods and rendering of services                               | 4A    | 7,780          | 7,733          | 8,053          | 8,138          |
| Interest  | 4B    | 3,333          | 2,503          | 2,999          | 2,279          |
| Royalties   | 4C    | 268            | 275            | 260            | 263            |
| Other   | 4D    | 3,867          | 3,787          | 4,414          | 3,571          |
| Total own-source revenue  |       | 15,248         | 14,298         | 15,726         | 14,251         |
| Gains   |       |                |                |                | -              |
| Sale of assets  | 4E    | 58             | 5              | -              | 5              |
| Other   | 4F    | 7 -            | 12             |                | 12             |
| Total gains   |       | 65             | 17             |                |                |
| Total own-source income   |       | 15,313         | 14,315         | 15,733         | 14,268         |
| Net cost of services  |       | 56,669         | 58,807         | 56,086         | 58,664         |
| Revenue from Government   | 4G    | 49,105         | 50,044         | 49,105         | 50,044         |
|   |       |                |                |                | -              |
| Deficit attributable to the Australian                                |       |                |                |                | (0.(00))       |
| Government  |       | (7,564)        | (8,763)        | (6,981)        | (8,620)        |
| O THER COMPREHENSIVE<br>INCOME  |       |                |                |                |                |
| Changes in asset revaluation reserves                                 |       | 3,385          | 6,847          | 3,385          | 6,847          |
|   |       |                |                |                |                |
| Total comprehensive loss attributable<br>to the Australian Government | •     | (4,179)        | (1,916)        | (3,596)        | (1,773)        |
|   |       |                |                |                |                |

The above statement should be read in conjunction with the accompanying notes.

The 2010 Statement of Comprehensive Income has been restated as a consequence of a change in accounting policy for heritage and cultural assets and as a consequence depreciation expenses for 2010 have been reduced by \$733,000. A comprehensive disclosure for this change in accounting policy is provided at page 67.

| NATIONAL LIBRARY OF AUSTRALIA | BALANCE SHEET | as at 30 June 2011 |
|-------------------------------|---------------|--------------------|
| ITAN                          | BAL/          | as at 3            |

|              | 2009<br>S'000  | LC2 9                      | 1,168  | 44,200            | 829   | 52,719                 |                      | 101,081            | 1,434,569                     | 15,767      | 1,394       | 2,040 | 1,633,871                  |                      | 1,686,590     |                        | 4,852     | 21     | 1,113 | 5,986          |
|--------------|----------------|----------------------------|--|-------------------|-------|------------------------|----------------------|--------------------|-------------------------------|-------------|-------------|-------|----------------------------|----------------------|---------------|------------------------|-----------|--------|-------|----------------|
| NLA          | 2010<br>\$*000 | 172 5                      | 1.678  | 47,679            | 774   | 53.872                 |                      | 186,204            | 1,431,231                     | 20,570      | 1,675       | 1,793 | 1,641.473                  |                      | 1,695,345     |                        | 4,293     | 21     | 1,274 | 5,588          |
|              | 2011<br>S'000  | 031.3                      | 2.005  | 41,500            | 2,058 | 51,313                 |                      | 194,511            | 1,426,788                     | 25,987      | 1,824       | 1,875 | 1,650,985                  |                      | 1,702,298     |                        | 5,546     | 20     | 1.022 | 6,588          |
|              | 2009<br>\$1000 |                            | 1.226  | 48,519            | 829   | 57,772                 |                      | 180,101            | 1,434,569                     | 15,767      | 1,565       | 2,040 | 1,634,042                  | 550                  | 1,692,364     |                        | 4,844     | 21     | 1,113 | 5,978          |
| Consolidated | 2010<br>\$*000 |                            | 4,130  | 52,135            | 767   | 58,820                 |                      | 186,204            | 1,431,231                     | 20,570      | 1,836       | 1,793 | 1,641,634                  | 550                  | 1,701,004     |                        | 4,300     | 31     | 1,277 | 5,608          |
| Ŭ            | 2011<br>\$1000 |                            | 0,224<br>2.143   | 47,166            | 199   | 56,194                 |                      | 1194,511           | 1,426,788                     | 25,987      | 2.018       | 1,875 | 1,651,179                  |                      | 1,707,373     |                        | 5,561     | 24     | 1,022 | 6,607          |
|              | Notes          | t                          | AC<br>AR   | 50                | 5D    | 1 1                    |                      | 6A, C              | 6B, C                         | 6D, E       | 6F          | 60    |                            |                      |               |                        | VV.       | 7B     | 7C    |                |
|              |                | ASSETS<br>Financial Assets | Cash and cash equivalents<br>Trade and other receivables | Other investments | Other | Total financial assets | Non-Financial Assets | Land and buildings | Property, plant and equipment | Intangibles | Inventories | Other | Total non-financial assets | Assets held for sale | Total ass ets | LIABILTHES<br>Pavables | Suppliers | Grants | Other | Total payables |

NATIONAL LIBRARY OF AUSTRALIA BALANCE SHEET - Continued as at 30 [une 2011]

|                                   |       |           | Consolidated |           |           | NLA       |           |
|-----------------------------------|-------|-----------|--------------|-----------|-----------|-----------|-----------|
|                                   | Notes | 2011      | 2010         | 2009      | 2011      | 2010      | 2009      |
|                                   |       | \$,000    | \$.000       | 000.\$    | S:000     | \$,000    | \$:000    |
| Provisions<br>Employee provisions | ×     | 11.001    | 11.195       | 10.012    | 11,001    | 11,195    | 10,012    |
| Total provisions                  | )     | 11,001    | 11,195       | 10,012    | 11,001    | 11,195    | 10,012    |
| Total liabilities                 |       | 17,608    | 16,803       | 15,990    | 17,589    | 16,783    | 15,998    |
| Net assets                        |       | 1,689,765 | 1,684,201    | 1,676,374 | 1,684,709 | 1,678,562 | 1,670,592 |
| EQUITY<br>Contributed equity      |       | 40,491    | 30,748       | 21,005    | 40,491    | 30,748    | 21,005    |
| Reserves                          |       | 228,001   | 224,616      | 217,769   | 228,001   | 224,616   | 217,769   |
| Retained sumbus                   |       | 1,421,273 | 1,428,837    | 1,437,600 | 1,416,217 | 1,423,198 | 1,431,818 |
| Total couity                      |       | 1,689,765 | 1,684,201    | 1,676,374 | 1,684,709 | 1,678,562 | 1,670,592 |

The above statement should be read in conjunction with the accompanying notes.

photographs) as intangible assets with indefinite useful lives, subject to annual review. For this change in accounting policy AASB 108 Accounting Policies, Changes in Accounting Estimates and Errors requires retrospective restatement. As a consequence the balance sheets for 30 June 2010 and 30 The balance sheet as at 30 June 2009 has been disclosed, as the Library has reviewed and changed its accounting policy for heritage and cultural assets and reclassified collections stored in electronic format (i.e. digitised collections, archived web pages, oral history collections and digital une 2009 have been restated. The adjustments for the June 2009 balance sheet include: a reduction in the value of property, plant and equipment of \$20,660,000; an increase in the intangible collections are not able to be revalued due to the absence of an active market, and an increase to accumulated surpluses of \$1,428,000 for adjustments for the June 2010 balance sheet include: a reduction in the value of property, plant and equipment of \$24,849,000; an increase in the value of intrangibles of \$10,760,000; a reduction in the value of the reserves for the reversal of accumulated revaluations of \$11,328,000 as these the reversal of accumulated depreciation, as these collections are not amortised while they have indefinite useful lives. The total accumulated value of intangibles of \$15,682,000; a reduction in the value of the reserves for the reversal of accumulated revaluations of \$11,328,000; and an increase to accumulated surpluses of \$2,161,000.

## NATIONAL LIBRARY OF AUSTRALIA STATEMENT OF CHANGES IN EQUITY (CONSOLIDATED)

for the period ended 30 June 2011

|  | Retained  | Farnings  | Asset Rev<br>Rese |           | Contribute<br>Capi |        | Total     | Equity    |
|--|-----------|-----------|-------------------|-----------|--------------------|--------|-----------|-----------|
|  | 2011      | 2010      | 2011              | 2010      | 2011               | 2010   | 2011      | 2010      |
|  | \$'000    | 5'000     | \$'000            | \$'000    | S'000              | \$'000 | \$'000    | \$'000    |
| Opening balance  |           |           |                   |           | 0.000              |        |           |           |
| Balance carried forward from                                   |           |           |                   |           |                    |        |           |           |
| previous period  | 1,428,837 | 1,436,172 | 224,616           | 229,097   | 30,748             | 21,005 | 1,684,201 | 1,686.274 |
| Adjustment for changes in                                      |           |           |                   |           |                    |        |           |           |
| accounting policies  | -         | 1,428     | -                 | (11, 328) | -                  | -      | · - ·     | (9,900)   |
| Adjusted opening balance                                       | 1,428,837 | 1,437,600 | 224,616           | 217,769   | 30,748             | 21,005 | 1,684,201 | 1,676,374 |
| Comprehensive income   |           |           |                   |           |                    |        |           |           |
| Other comprehensive income                                     |           |           | 2 265             | 6 9 4 7   |                    |        | 7 705     | 6.947     |
| -  | -         | -         | 3,385             | 6,847     | -                  | -      | 3,385     | 6,847     |
| Surplus (Deficit) for the period<br>Total comprehensive income | (7,564)   | (8,763)   | -                 |           |                    | -      | (7,564)   | (8,763    |
| of which: Attributable to the                                  | (7,564)   | (8,763)   | 3,385             | 6,847     | -                  | -      | (4,179)   | (1,916)   |
|  |           |           |                   |           |                    |        | (1.1.80)  | (1.010)   |
| Australian Government  | (7,564)   | (8,763)   | 3,385             | 6,847     |                    | -      | (4,179)   | (1,916)   |
| Transactions with owners                                       |           |           |                   |           |                    |        |           |           |
| Distributions to owners  |           |           |                   |           |                    |        |           |           |
| Returns of capital:  |           |           |                   |           |                    |        |           |           |
| Restructuring  | -         | -         | -                 | -         | -                  | -      | -         | -         |
| Contributions by owners  |           |           |                   |           |                    |        |           |           |
| Equity injection   | -         | -         | -                 | -         | 9,743              | 9,743  | 9,743     | 9,743     |
| Sub-total transactions with                                    |           |           |                   |           |                    |        |           |           |
| owners   | -         | -         | -                 | -         | 9,743              | 9,743  | 9,743     | 9,743     |
| Transfers between equity                                       |           |           |                   |           |                    |        |           |           |
| components   | -         | -         | -                 | -         | -                  | -      | -         | -         |
| Closing balance as at 30 June                                  | 1,421,273 | 1,428,837 | 228,001           | 224,616   | 40,491             | 30,748 | 1,689,765 | 1.684,201 |
| Closing balance attributable to                                |           |           |                   |           |                    |        |           |           |
| the Australian Government                                      | 1,421,273 | 1,428,837 | 228,001           | 224,616   | 40,491             | 30,748 | 1,689,765 | 1,684,201 |

## NATIONAL LIBRARY OF AUSTRALIA STATEMENT OF CHANGES IN EQUITY (NLA)

for the period ended 30 June 2011

|                                  | Retained Earnings |           | Asset Rev<br>Rese |           | Contribute<br>Capi |        | Total     | Equity    |
|----------------------------------|-------------------|-----------|-------------------|-----------|--------------------|--------|-----------|-----------|
|                                  | 2011              | 2010      | 2011              | 2010      | 2011               | 2010   | 2011      | 2010      |
|                                  | \$'000            | \$'000    | \$'000            | \$'000    | \$'000             | \$*000 | \$'000    | \$'000    |
| Opening balance                  |                   |           |                   |           |                    |        |           |           |
| Balance carried forward from     |                   |           |                   |           |                    |        |           |           |
| provious period                  | 1,423,198         | 1,430,390 | 224,616           | 229,097   | 30,748             | 21,005 | 1,678,562 | 1,680,492 |
| Adjustment for changes in        |                   |           |                   |           |                    |        |           |           |
| accounting policies              | -                 | 1,428     | -                 | (11, 328) | -                  | -      | -         | (9,900)   |
| Adjusted opening balance         | 1,423,198         | 1,431,818 | 224,616           | 217,769   | 30,748             | 21,005 | 1,678,562 | 1,670,592 |
| Comprehensive income             |                   |           |                   |           |                    |        |           |           |
| Other comprehensive income       | _                 | -         | 3,385             | 6.847     |                    |        | 3.385     | 6,847     |
| Surplus (Deficit) for the period | (6,981)           | (8,620)   | 5,565             | 0,017     |                    |        | (6,981)   | (8,620)   |
| Total comprehensive income       | (6,981)           | (8,620)   | 3,385             | 6,847     | -                  | -      | (3.596)   | (1,773)   |
| of which: Attributable to the    | (0,501)           | (0,020)   | 0,000             |           |                    |        |           |           |
| Australian Government            | (6.981)           | (8,620)   | 3,385             | 6,847     | -                  | -      | (3,596)   | (1,773)   |
|                                  |                   |           |                   |           |                    |        |           |           |
| Transactions with owners         |                   |           |                   |           |                    |        |           |           |
| Distributions to owners          |                   |           |                   |           |                    |        |           |           |
| Returns of capital:              |                   |           |                   |           |                    |        |           |           |
| Restructuring                    | -                 |           | -                 | -         | -                  |        | -         | -         |
| Contributions by owners          |                   |           |                   |           |                    |        |           |           |
| Equity injection                 | -                 | -         | -                 | -         | 9,743              | 9,743  | 9,743     | 9,743     |
| Sub-total transactions with      |                   |           |                   |           |                    |        |           |           |
| owners                           | -                 | -         | -                 | -         | 9,743              | 9,743  | 9,743     | 9,743     |
| Transfers between equity         |                   |           |                   |           |                    |        |           |           |
| components                       | -                 | -         | -                 | -         | -                  |        |           |           |
| Closing balance as at 30 June    | 1,416,217         | 1,423,198 | 228,001           | 224,616   | 40,491             | 30,748 | 1,684,709 | 1,678,562 |
| Closing balance attributable to  |                   |           |                   |           |                    |        |           |           |
| the Australian Government        | 1,416,217         | 1,423,198 | 228,001           | 224,616   | 40,491             | 30,748 | 1,684,709 | 1,678,562 |

The above statements should be read in conjunction with the accompanying notes.

# NATIONAL LIBRARY OF AUSTRALIA

CASH FLOW STATEMENT for the period ended 30 June 2011

|   |       | Consol   | lidated  | NL       | A        |
|---|-------|----------|----------|----------|----------|
|   | Notes | 2011     | 2010     | 2011     | 2010     |
| OPERATING ACTIVITIES                      |       | \$'000   | \$'000   | \$'000   | \$'000   |
| Cash received                             |       |          |          |          |          |
| Receipts from Government                  |       | 49,146   | 50,003   | 49,146   | 50,003   |
| Goods and services                        |       | 8,664    | 8,556    | 8,941    | 8,946    |
| Interest                                  |       | 3,120    | 2,200    | 2,821    | 2,022    |
| Net GST received                          |       | 1,541    | 1,240    | 1,541    | 1,240    |
| Other                                     |       | 1,508    | 950      | 647      | 736      |
| Cash received on behalf of others         |       | 296      | 324      | 296      | 324      |
| Total cash received                       |       | 64,275   | 63,273   | 63,392   | 63,271   |
| Cash used                                 |       |          |          |          |          |
| Employees                                 |       | (37,958) | (36,631) | (37,958) | (36,631) |
| Suppliers                                 |       | (15,169) | (17,640) | (15,016) | (17,525) |
| Other                                     |       | (523)    | (459)    | (472)    | (428)    |
| Total cash used                           |       | (53,650) | (54,730) | (53,446) | (54,584) |
| Net cash from (used by) operating         |       |          |          |          |          |
| activities                                | 9     | 10,625   | 8,543    | 9,946    | 8,687    |
| INVESTING ACTIVITIES                      |       |          |          |          |          |
| Cash received                             |       |          |          |          |          |
| Proceeds from sales of property, plant    |       |          |          |          |          |
| and equipment                             |       | 615      | 10       | 5        | 10       |
| Investments                               |       | 26,997   | 41,386   | 26,829   | 36,964   |
| Total cash received                       |       | 27,612   | 41,396   | 26,834   | 36,974   |
| Cash used                                 |       |          |          |          |          |
| Purchase of property, plant and           |       |          |          |          |          |
| equipment                                 |       | (17,052) | (11,513) | (17,052) | (11,513) |
| Purchase of intangibles                   |       | (6,812)  | (6,229)  | (6,812)  | (6,229)  |
| Investments                               |       | (22,028) | (45,002) | (20,650) | (40,443) |
| Total cash used                           |       | (45,892) | (62,744) | (44,514) | (58,185) |
| Net cash from (used by) investing         |       |          | (,,-     |          |          |
| activities                                |       | (18,280) | (21,348) | (17,680) | (21,211) |
|   |       |          |          |          |          |
| FINANCING ACTIVITIES                      |       |          |          |          |          |
| Cash received                             |       | 0 743    | 9,743    | 9,743    | 9,743    |
| Contributed equity<br>Total cash received |       | 9,743    | 9,743    | 9,743    | 9,743    |
| Total cash received                       |       | 9,745    | 9,743    | 3,143    | 7,745    |
| Net cash from (used by) financing         |       |          |          |          |          |
| activities                                |       | 9,743    | 9,743    | 9,743    | 9,743    |
|   |       |          |          |          |          |
| Net increase (decrease) in cash held      |       | 2,088    | (3,062)  | 2,009    | (2,781)  |
| Cash and cash equivalents at the          |       |          |          |          |          |
| beginning of the reporting period         |       | 4,136    | 7,198    | 3,741    | 6,522    |
| Cash and cash equivalents at the end      |       |          |          |          |          |
| of the reporting period                   | 5A    | 6,224    | 4,136    | 5,750    | 3,741    |

The above statement should be read in conjunction with the accompanying notes.

## NATIONAL LIBRARY OF AUSTRALIA SCHEDULE OF COMMITMENTS

<u>as at 30 June 2011</u>

|                                     | Consolid | a te d | NLA    |        |
|-------------------------------------|----------|--------|--------|--------|
|                                     | 2011     | 2010   | 2011   | 2010   |
| BY TYPE                             | \$*000   | \$1000 | \$`000 | \$*000 |
| Commitments receivable              |          |        |        |        |
| Net GST recoverable on commitments  | 648      | 465    | 648    | 465    |
| Other                               | 1,603    | 2,121  | 1,603  | 2,121  |
| Total commitments receivable        | 2,251    | 2,586  | 2,251  | 2,586  |
| Commitments payable                 |          |        |        |        |
| Capital commitments                 |          |        |        |        |
| Buildings                           | 2,102    | 1,009  | 2,102  | 1,009  |
| Infrastructure, plant and equipment | 59       | 229    | 59     | 229    |
| Collections <sup>1</sup>            | 988      | 151    | 988    | 151    |
| Total capital commitments           | 3,149    | 1,389  | 3,149  | 1,389  |
| Other commitments                   |          |        |        |        |
| Operating leases <sup>2</sup>       | 1,606    | 2,328  | 1,606  | 2,328  |
| Other <sup>3</sup>                  | 4,405    | 3,527  | 4,405  | 3,527  |
| Total other commitments             | 6,011    | 5,855  | 6,011  | 5,855  |
| Net commitments by type             | 6,909    | 4,658  | 6,909  | 4,658  |
| BY MATURITY                         |          |        |        |        |
| Commitments receivable              |          |        |        |        |
| One year or less                    | 1,644    | 1,794  | 1,644  | 1,794  |
| From one to five years              | 607      | 792    | 607    | 792    |
| Total commitments receivable        | 2,251    | 2,586  | 2,251  | 2,586  |
| Commitments payable                 |          |        |        |        |
| Capital commitments                 |          |        |        |        |
| One year or less                    | 3,066    | 1,389  | 3,066  | 1,389  |
| From one to five years              | 83       |        | 83     | -      |
| Total capital commitments           | 3,149    | 1,389  | 3,149  | 1,389  |
| Operating lease commitments         |          |        |        |        |
| One year or less                    | 885      | 842    | 885    | 842    |
| From one to five years              | 721      | 1,486  | 721    | 1,486  |
| Total operating lease commitments   | 1,606    | 2,328  | 1,606  | 2,328  |
| Other commitments                   |          |        |        |        |
| One year or less                    | 2,712    | 2,497  | 2,712  | 2,497  |
| From one to five years              | 1,693    | 1,030  | 1,693  | 1,030  |
| Total other commitments             | 4,405    | 3,527  | 4,405  | 3,527  |
| Net commitments by maturity         | 6,909    | 4,658  | 6,909  | 4,658  |

NB: Commitments are GST inclusive where relevant.

<sup>1</sup> Collection commitments represent contracts for the purchase of collection items.

<sup>2</sup>Operating leases included are effectively non-cancellable and comprise:

Lease for warchouse which expires in May 2013 and an exhibition workshop which expires in November 2011
with a contingent commitment of \$45,070;

Agreements for the provision of motor vehicles to senior executive officers.

<sup>3</sup> Other commitments primarily consist of the provision of computer services, security, legal services, cleaning, building maintenance and postal services with a contingent component of \$970,052.

The above statement should be read in conjunction with the accompanying notes.

# NATIONAL LIBRARY OF AUSTRALIA SCHEDULE OF CONTINGENCIES

as at 30 June 2011

|                                     | Consoli        | dated          | NL             | A              |
|-------------------------------------|----------------|----------------|----------------|----------------|
|                                     | 2011<br>\$'000 | 2010<br>\$'000 | 2011<br>\$'000 | 2010<br>\$'000 |
| Contingent assets                   |                |                |                |                |
| Claims for damages or costs         | 3              | 3              | 3              | 3              |
| Total contingent assets             | 3              | 33             | 3              | 3              |
| Contingent liabilities              |                |                |                |                |
| Claims for damages or costs         | 1,318          | 1,318          | 1,318          | 1,318          |
| Total contingent liabilities        | 1,318          | 1,318          | 1,318          | 1,318          |
| Net contingent assets (liabilities) | (1,315)        | (1,315)        | (1,315)        | (1,315)        |

Details of each class of contingent liabilities and contingent assets listed above are disclosed in Note 10: Contingent Liabilities and Assets, along with information on significant contingencies that cannot be quantified.

The above schedule should be read in conjunction with the accompanying notes.

| for the main of and a free 2011   |           |            |                 |             |        |
|---|-----------|------------|-----------------|-------------|--------|
| 101 HIC PCHOR TRACE JO JANE 2011  |           |            |                 |             |        |
|   |           |            | Other           |             |        |
|   |           |            | infrastructure, |             |        |
|   |           | Heritage & | plant &         |             |        |
| The following non-financial non-current assets were added in 2010-11:                           | Buildings | cultural   | equipment       | Intangibles | Total  |
|   | S'000     | 8.000      | \$2000          | S*000       | S'000  |
| Ry ninchase - Government fundine  | 8,674     | 9,671      | 4,349           | 1,170       | 23,864 |
| A seats received as all skinnetions/contributions   | •         | 1,263      |                 | -           | 1,263  |
| Total additions   | 8,674     | 10,934     | 4,349           | 1,170       | 25,127 |
|   |           |            |                 |             |        |
|   |           |            | Other           |             |        |
|   |           |            | infrastructure, |             |        |
|   |           | Heritage & | plant &         |             |        |
| The following non-financial non-current assets were added in 2009-10:                           | Buildings | cultural   | equipment       | Intangibles | Total  |
|   | \$1000    | 000.S      | \$:000          | \$,000      | \$:000 |
| Ry nurchase - Government funding  | 2,573     | 10,038     | 3,824           | 1,307       | 17,742 |
| Dy purchase - Second as official concerns.<br>A searce reserved as official concerns tributions | •         | 1,699      | •               |             | 1,699  |
| Assets received as guts contactors contractors  |           |            | 1 40 4          | 1 201       | 10.444 |

In the context of the Schedule of Asset Additions, heritage and cultural assets include both tangible and intangible additions to the National collection and additions for intangibles include only the additions of computer software.

19,441

1.307

3,824

11.737

2,573

Total additions

#### NATIONAL LIBRARY OF AUSTRALIA ANNUAL REPORT 2010-2011

NATIONAL LIBRARY OF AUSTRALIA SCHEDULE OF ASSET ADDITIONS

# NATIONAL LIBRARY OF AUSTRALIA INDEX OF THE NOTES TO THE FINANCIAL STATEMENTS

for the period ended 30 June 2011

| Note | Description                                      | Page Number |
|------|--|-------------|
| 1    | Summary of Significant Accounting Policies       | 74          |
| 2    | Events After the Reporting Period                | 82          |
| 3    | Expenses   | 83          |
| 4    | Income   | 85          |
| 5    | Financial Assets                                 | 87          |
| 6    | Non-Financial Assets                             | 89          |
| 7    | Payables   | 95          |
| 8    | Provisions                                       | 96          |
| 9    | Cash Flow Reconciliation                         | 97          |
| 10   | Contingent Liabilities and Assets                | 98          |
| 11   | Remuneration of Council Members                  | 98          |
| 12   | Related Party Disclosures                        | 99          |
| 13   | Senior Executive Remuneration                    | 99          |
| 14   | Remuneration of Auditors                         | 102         |
| 15   | Financial Instruments                            | 102         |
| 16   | Compensation and Debt Relief                     | 104         |
| 17   | Trust Money Controlled by the Library            | 104         |
| 18   | Reporting of Outcomes                            | 106         |
| 19   | Comprehensive Income Attributable to the Library | 107         |

## NOTES TO AND FORMING PART OF THE FINANCIAL STATEMENTS

#### Note 1: Summary of Significant Accounting Policies

## 1.1 Objective of the National Library of Australia

The National Library of Australia (NLA) is an Australian Government controlled entity. The objective of the NLA is to ensure Australians have access to a national collection of library material to enhance learning, knowledge creation, enjoyment and understanding of Australian life and society.

The NLA is structured to meet a single outcome:

Outcome 1: Enhanced learning, knowledge creation, enjoyment and understanding of Australian life and society by providing access to a national collection of library material.

The continued existence of the NLA in its present form and with its present programs is dependent on Government policy and on continuing funding by the Parliament for the NLA's administration and programs.

## 1.2 Basis of Preparation of the Financial Report

The financial statements are general purpose financial statements and required by clause 1(b) of Schedule 1 to the *Commonwealth Authorities and Companies Act* 1997.

The financial statements have been prepared in accordance with:

- Finance Minister's Orders (FMOs) for reporting periods ending on or after 1 July 2010; and
- Australian Accounting Standards and Interpretations issued by the Australian Accounting Standards Board (AASB) that apply for the reporting period.

The NLA and Consolidated financial statements have been prepared on an accrual basis and are in accordance with the historical cost convention, except for certain assets at fair value. Except where stated, no allowance is made for the effect of changing prices on the results or the financial position.

The financial statements are prepared in Australian dollars and values are rounded to the nearest thousand dollars unless otherwise specified.

Unless an alternative treatment is specifically required by an accounting standard or the FMOs, assets and liabilities are recognised in the NLA and Consolidated balance sheet when and only when it is probable that future economic benefits will flow to the entity or a future sacrifice of economic benefits will be required and the amounts of the assets or liabilities can be reliably measured. However, assets and liabilities arising under executor contracts are not recognised unless required by an accounting standard. Liabilities and assets that are unrecognised are reported in the schedule of commitments or the schedule of contingencies.

Unless an alternative treatment is specifically required by an accounting standard, income and expenses are recognised in the NLA and Consolidated statement of comprehensive income when and only when the flow, consumption or loss of economic benefits has occurred and can be reliably measured.

#### 1.3 Principles of Consolidation

The consolidated financial statements are those of the economic entity, comprising the NLA (parent entity) and the Library's Trust Accounts. Details of the Trust Accounts may be found at Note 17. The accounts of the Library's Trust Accounts are prepared for the period 1 July 2010 to

30 June 2011 using accounting policies consistent with those of the NLA. The effects of transactions and balances between entities are eliminated in full.

#### 1.4 Significant Accounting Judgements and Estimates

No accounting assumptions or estimates have been identified that have a significant risk of causing a material adjustment to carrying amounts of assets and liabilities within the next accounting period.

## 1.5 New Australian Accounting Standards

## Adoption of New Australian Accounting Standard Requirements

No accounting standard has been adopted earlier than the application date as stated in the standard. Of the new standards, amendments to standards and interpretations issued by the Australian Accounting Standards Board that are applicable to the current reporting period, none have had a material financial impact on the NLA.

## Future Australian Accounting Standard Requirements

Of the new standards, amendments to standards and interpretations issued by the Australian Accounting Standards Board that are applicable to future reporting periods, none will have a material financial impact on the NLA.

#### 1.6 Revenue

Revenue from the sale of goods is recognised when:

- the risks and rewards of ownership have been transferred to the buyer;
- the NLA retains no managerial involvement or effective control over the goods;
- the revenue and transaction costs incurred can be reliably measured; and
- it is probable that the economic benefits associated with the transaction will flow to the NLA.

Revenue from rendering of services is recognised by reference to the stage of completion of contracts at the reporting date. The revenue is recognised when:

- the amount of revenue, stage of completion and transaction costs incurred can be reliably measured; and
- the probable economic benefits associated with the transaction will flow to the NLA.

The stage of completion of contracts at the reporting date is determined by reference to the proportion that costs incurred to date bear to the estimated total costs of the transaction.

Receivables for goods and services, which have 30 day terms, are recognised at the nominal amounts due less any impairment allowance. Collectability of debts is reviewed at the end of the reporting period. Allowances for impairment are made when collectability of the debt is no longer probable.

Interest revenue is recognised using the effective interest method as set out in AASB 139 *Financial Instruments: Recognition and Measurement.* 

## **Resources Received Free of Charge**

Resources received free of charge are recognised as revenue when and only when a fair value can be reliably determined and the services would have been purchased if they had not been donated. Use of those resources is recognised as an expense.

Contributions of assets at no cost of acquisition or for nominal consideration received in the course of the ordinary activities of the NLA are recognised at their fair value when the asset qualifies for recognition unless received from another Government agency or authority as a consequence of a restructuring of administrative arrangements (refer note 1.8).

## Revenues from Government

Funding received or receivable from the Department of the Prime Minister and Cabinet (appropriated to the Department as a CAC Act body payment item for payment to the National Library) is recognised as Revenue from Government, unless they are in the nature of an equity injection. Grants received from Government entities (previously classified as Revenue from Government) are included in Other Revenue, note 4D.

## Parental Leave Payments Scheme

Where amounts received under the Parental Leave Payments Scheme by the NLA have not yet been paid they are presented gross as cash and a liability (payable). The total amount received under this scheme is disclosed as a footnote to the Note 4G: Revenue from Government.

## 1.7 Gains

## Other Resources Received Free of Charge

Resources received free of charge are recognised as gains when and only when a fair value can be reliably determined and the services would have been purchased if they had not been donated. Use of those resources is recognised as an expense.

Resources received free of charge are recorded as either revenue or gains depending on their nature.

Contributions of assets at no cost of acquisition or for nominal consideration are recognised as gains at their fair value when the asset qualifies for recognition and they were not received in the course of the ordinary activities of the NLA, or from another Government agency or authority as a consequence of a restructuring of administrative arrangements.

#### Sale of Assets

Gains from disposal of non-current assets are recognised when control of the asset has passed to the buyer.

## 1.8 Transactions with the Government as Owner

#### Equity Injections

Amounts that are designated as equity injections for a year are recognised directly in contributed equity in that year.

#### Restructuring of Administrative Arrangements

Net assets received from or relinquished to another Australian Government agency or authority under a restructuring of administrative arrangements are adjusted at their book value directly against contributed entity.

## Other Distributions to Owners

The FMOs require that distributions to owners be debited to contributed equity unless in the nature of a dividend.

## 1.9 Employee Benefits

Liabilities for 'short-term employee benefits' (as defined in AASB 119) and termination benefits due within 12 months of the end of the reporting period are measured at their nominal amounts. The nominal amount is calculated with regard to the rates expected to be paid on settlement of the liability.

## <u>Leave</u>

The liability for employee benefits includes provision for annual leave and long service leave. No provision has been made for sick leave, as all sick leave is non-vesting and the average sick leave taken in the future years by employees of the NLA is estimated to be less than the annual entitlement for sick leave.

The leave liabilities are calculated on the basis of employees' remuneration at the estimated salary rates that will be applied at the time the leave is taken, including the NLA's employer superannuation contribution rates to the extent that the leave is likely to be taken during service rather than paid out on termination.

The liability for long service leave has been determined by reference to the work of an actuary. The estimate of the present value of the liability takes into account attrition rates and pay increases through promotion and inflation.

#### Separation and Redundancy

Provision is made for separation and redundancy benefit payments. The NLA recognises a provision for termination when it has developed a detailed formal plan for the terminations and has informed those employees affected that it will carry out the terminations.

#### Superannuation

Employees of the NLA are members of the Commonwealth Superannuation Scheme (CSS), the Public Sector Superannuation Scheme (PSS), the PSS accumulation plan (PSSap) or a superannuation fund compliant with the *Superannuation Industry (Supervision) Act 1993* nominated by the employee. The CSS and PSS are defined benefit schemes for the Australian Government. The PSSap is a defined contribution scheme. The liability for the defined benefit schemes is recognised in the financial statements of the Australian Government and is settled by the Australian Government in due course. This liability is reported by the Department of Finance and Deregulation as an administered item.

The NLA makes employer contributions to the CSS, PSS and PSSap superannuation schemes at rates determined by an actuary to be sufficient to meet the current cost to the Australian Government of the superannuation entitlements of the NLA's employees. Employer contributions to superannuation funds nominated by the employee are made at the same rate as those of the PSSap. The NLA accounts for the contributions as if they were contributions to defined contribution plans.

The liability for superannuation recognised as at 30 June represents outstanding contributions.

## 1.10 Leases

A distinction is made between finance leases and operating leases. Finance leases effectively transfer from the lessor to the lessee substantially all the risks and rewards incidental to ownership of leased assets. An operating lease is a lease that is not a finance lease. In operating leases, the lessor effectively retains substantially all such risks and benefits.

Where an asset is acquired by means of a finance lease, the asset is capitalised at either the fair value of the lease property or if lower, the present value of minimum lease payments at the inception of the contract and a liability is recognised at the same time and for the same amount. The discount rate used is the interest rate implicit in the lease. Leased assets are amortised over the period of the lease. Lease payments are allocated between the principal component and the interest expense.

Operating lease payments are expensed on a straight line basis which is representative of the pattern of benefits derived from the leased assets.

#### 1.11 Borrowing Costs

All borrowing costs are expensed as incurred.

#### 1.12 Cash

Cash is recognised at its nominal amount. Cash and cash equivalents includes cash on hand and deposits in bank accounts with an original maturity of 3 months or less that are readily convertible to known amounts of cash and subject to insignificant risk of changes in value.

#### 1.13 Financial Assets

AASB 139 Financial Instruments: Recognition and Measurement requires financial assets to be classified in the following categories:

- at fair value through profit or loss;
- held-to-maturity investments;
- available-for-sale financial assets; and
- loans and receivables.

The classification depends on the nature and purpose of the financial assets and is determined at the time of initial recognition. The NLA currently only holds financial assets that are classified as loans and receivables.

Financial assets are recognised and derecognised upon trade date.

#### Effective Interest Method

The effective interest method is a method of calculating the amortised cost of a financial asset (or financial liability) and of allocating interest income (or expense) over the relevant period. The effective interest rates is the rate that exactly discounts estimated future cash receipts (or cash payments) over the expected life of the financial asset (or financial liability), or where appropriate a shorter period. Income is recognised on an effective interest rate basis except for financial assets at fair value through profit or loss.

## Loans and Receivables

Trade receivables, loans and other receivables that have fixed or determinable payments that are not quoted in an active market are classified as `loans and receivables'. Loans and receivables are measured at amortised cost using the effective interest method less impairment. Interest is recognised by applying the effective interest rate.

## Impairment of Financial Assets

Financial assets are assessed for impairment at the end of each reporting period. If there is objective evidence that an impairment loss has been incurred for loans and receivables the amount of the loss is measured as the difference between the asset's carrying amount and the present value of estimated future cash flows discounted at the asset's original effective interest rate. In these circumstances the carrying amount is reduced by way of an allowance account and the loss is recognised in the statement of comprehensive income.

## 1.14 Financial Liabilities

Financial liabilities are classified as either financial liabilities `at fair value through profit or loss' or other financial liabilities. Financial liabilities are recognised and derecognised upon `trade date'.

## Other Financial Liabilities

Other financial liabilities, including borrowings are initially measured at fair value, net of transaction costs. Other financial liabilities are subsequently measured at amortised cost using the effective interest method, with interest expense recognised on an effective yield basis (refer to Note 1.13).

Supplier and other payables are recognised at amortised cost. Liabilities are recognised to the extent that goods or services have been received, irrespective of having been invoiced.

## 1.15 Contingent Liabilities and Contingent Assets

Contingent liabilities and contingent assets are not recognised in the balance sheet, but are reported in the relevant schedules and notes. They may arise from uncertainty as to the existence of a liability or asset, or represent an asset or liability in respect of which the amount cannot be reliably measured. Contingent assets are disclosed when settlement is probable, but not virtually certain and contingent liabilities are disclosed when settlement is greater than remote.

## 1.16 Acquisition of Assets

Assets are recorded at cost on acquisition except as stated below. The cost of acquisition includes the fair value of assets transferred in exchange and liabilities undertaken. Financial assets are initially measured at their fair value plus transaction costs where appropriate.

Assets acquired at no cost or for nominal consideration are initially recognised as assets and income at their fair value at the date of acquisition, unless acquired as a consequence of restructuring of administrative arrangements. In the latter case, assets are initially recognised as contributions by owners at the amounts at which they were recognised in the transferor's accounts immediately prior to restructuring.

## 1.17 National Collection, Property, Plant and Equipment

#### Asset Recognition Threshold

Purchases of property, plant and equipment are recognised initially at cost in the balance sheet, except for purchases costing less than \$1,500 (GST exclusive), which are expensed in the year of acquisition (other than where they form part of a group of similar items which are significant in total). The purchase of library material regardless of the amount, other than serials, is capitalised as part of the National Collection, which is a cultural and heritage asset.

## **Revaluations**

Fair values for each class of assets are determined as shown in the following table.

| Asset Class                                  | Fair value measured at:  |
|--|--|
| Land   | Land upon which the National Library building stands: highest<br>and best use with recognition of the restrictive zoning within<br>the Parliamentary Triangle and the inability of the asset to be<br>disposed due to legislation or Government policy. Other land:<br>market selling price. |
| Building                                     | Depreciated replacement cost recognising that the National<br>Library building is a special purpose heritage building.<br>Reproduction costs for the Library's Repository.   |
| Leasehold improvements                       | Depreciated replacement cost.  |
| Plant and equipment                          | Where there is an identifiable recognised market - Current<br>market price and where there is no identifiable recognised<br>market (i.e. specialised assets) - Depreciated replacement cost.   |
| National Collection<br>(tangible components) | Depreciated replacement cost and comparable market transactions.   |

Following initial recognition at cost, property, plant and equipment and the National Collection are carried at fair values less subsequent accumulated depreciation and accumulated impairment losses. Valuations are conducted with sufficient frequency to ensure that the carrying amounts of assets do not differ materially with the assets' fair value as at the reporting date. The regularity of independent valuations depends upon the volatility of movements in market values for the relevant assets.

Revaluation adjustments are made on a class basis. Any revaluation increment is credited to equity under the heading of asset revaluation reserve except to the extent that it reverses a previous revaluation decrement of the same asset class that was previously recognised in the surplus/deficit. Revaluation decrements for a class of assets are recognised in the surplus/deficit except to the extent that they reverse a previous revaluation increment for that class. Any accumulated depreciation as at the revaluation date is eliminated against the gross carrying amount of the asset and the asset restated to the revalued amount.

## Depreciation and Amortisation

Depreciable property, plant and equipment are written-off to the estimated residual values over their estimated useful lives to the Library, using in all cases the straight-line method of depreciation. Leasehold improvements are amortised on a straight-line basis over the lesser of the estimated useful life of the improvements or the unexpired period of the lease. Depreciation/amortisation rates (useful lives), residual values and methods are reviewed at each reporting date and necessary adjustments are recognised in the current, or current and future reporting periods, as appropriate.

Depreciation and amortisation rates applying to each class of depreciable asset are based on the following useful lives:

|  | 2011            | 2010            |
|--|-----------------|-----------------|
| Building and building improvements         | 10 to 200 years | 10 to 200 years |
| Leasehold improvements                     | Lease term      | Lease term      |
| Plant and equipment                        | 1 to 25 years   | 1 to 25 years   |
| National Collection - general collection   | 50 years        | 50 years        |
| National Collection other than the general |                 |                 |
| collection                                 | 20 to 825 years | 20 to 825 years |

## Impairment

All assets were assessed for impairment at 30 June 2011. Where indications of impairment exist, the asset's recoverable amount is estimated and an impairment adjustment is made if the asset's recoverable amount is less than its carrying amount.

The recoverable amount of an asset is the higher of its fair value less costs to sell and its value in use. Value in use is the present value of the future cash flows expected to be derived from the asset. Where the future economic benefit of an asset is not primarily dependent on the asset's ability to generate future cash flows and the asset would be replaced if the NLA were deprived of the asset, its value in use is taken to be its depreciated replacement cost.

#### Derecognition

An item of property, plant and equipment is derecognised upon disposal or when no further economic benefits are expected from its use or disposal.

## Heritage and Cultural Assets

The Library's collection assets consist of a comprehensive range of materials relating to the history and culture of Australia and of selected overseas publications. The collections have been built up over the years since 1901 when the Library was established as the Commonwealth Parliamentary Library. The *National Library Act 1960* provides the Library with a mandate to build a national collection of library material, including a comprehensive collection of Library material relating to Australia and the Australian people. Australian materials collected include print publications in the form of books, maps, sheet music, and ephemeral materials like posters and leaflets; and unpublished materials such as manuscripts, pictures and oral history and folklore recordings (refer to note 1.18). The overseas collection of publications provides a strong base to support research especially in the fields of South East and East Asia studies and the social sciences and the humanities. The Australian and overseas print collections are augmented by extensive microform holdings and digital resources (refer to note 1.18).

The NLA's curatorial policy can be accessed from <u>http://www.nla.gov.au/policy/cdp/</u> and the preservation policies may be accessed from <u>http://www.nla.gov.au/policy/prespol.html</u>.

## 1.18 Intangibles

The Library's intangibles comprise purchased software and internally developed software for internal use and heritage and cultural assets forming part of the National Collection in the form of digitised collections, archived web pages, oral history collections and digital photographs. The threshold for the recognition of software assets is \$2,000 (GST exclusive). The purchase of

intangible library material regardless of the amount, other than serials, is capitalised as part of the National Collection, which is a cultural and heritage asset.

Software assets are carried at cost less accumulated amortisation and accumulated impairment loss. As at 30 June 2011 heritage and cultural assets are held at cost.

Software is amortised on a straight-line basis over its anticipated useful life. The useful lives of the Library's software ranges between 2 and 10 years (2009-10: 2 to 10 years). The intangible Library collections are not amortised as their useful lives have been determined as indefinite. The useful lives of these collections are reviewed annually to determine whether events and circumstances continue to support an indefinite useful life assessment for that collection.

All intangible assets were assessed for indications of impairment as at 30 June 2011.

#### Heritage and Cultural Assets

The description of the National Collection and references to curatorial and preservation policies are disclosed in note 1.17.

## 1.19 Inventories

Inventories held for sale are valued at the lower of cost and net realisable value. Inventories held for distribution are valued at cost, adjusted for any loss of service potential.

Costs incurred in bringing each item of inventory to its present location and condition are assigned as follows:

- stores purchase cost on a first-in-first-out basis; and
- finished goods and work-in-progress cost of direct materials and labour plus attributable costs that are capable of being allocated on a reasonable basis.

Inventories acquired at no cost or nominal consideration are initially measured at current replacement cost as at the date of acquisition.

#### 1.20 Taxation

The NLA is exempt from all forms of taxation except fringe benefits tax and the goods and services tax (GST).

Revenues, expenses and assets are recognised net of GST except:

- where the amount of GST incurred is not recoverable from the Australian Taxation Office; and
- for receivables and payables.

#### 1.21 Foreign Currency

Transactions denominated in a foreign currency are converted at the rate of exchange at the date of the transaction. Foreign currency receivables and payables are translated at the exchange rates current as at the balance date. Associated currency gains or losses are not material.

## Note 2: Events After the Reporting Period

There are no events after the reporting date that will materially affect the financial statements.

|   | Consolidated   |                | NLA            |               |
|---|----------------|----------------|----------------|---------------|
|   | 2011<br>\$'000 | 2010<br>\$'000 | 2011<br>\$'000 | 2010<br>S'000 |
| Note 3: Expenses  |                |                |                |               |
| Note 3A - Employee Benefits                                   |                |                |                |               |
| Wages and salaries<br>Superannuation;                         | 27,569         | 27,658         | 27,579         | 27,658        |
| Defined contribution plans                                    | 1,440          | 1,311          | 1,440          | 1,311         |
| Defined benefit plans   | 3,446          | 3,530          | 3,446          | 3,530         |
| Leave and other entitlements                                  | 3,214          | 4,012          | 3,214          | 4,012         |
| Separation and redundancies                                   | 112            | -              | 112            | -             |
| Other employee benefits                                       | 235            | 239            | 235            | 239           |
| Total employee benefits                                       | 36,016         | 36,750         | 36,026         | 36,750        |
| Note 3B - Suppliers   |                |                |                |               |
| Goods and Services  |                |                |                |               |
| Access to external databases and records                      | 335            | 374            | 335            | 374           |
| Building services   | 3,275          | 3,454          | 3,275          | 3,453         |
| Collection preservation                                       | 135            | 169<br>312     | 135<br>316     | 169<br>312    |
| Communications  | 316<br>1.098   | 1,124          | 1,098          | 1,124         |
| Computer services and supplies<br>Contractors and consultants | 2.064          | 2.555          | 2,021          | 2,538         |
| Cost of goods sold  | 2,004          | 926            | 773            | 904           |
| Freight and postage   | 288            | 330            | 288            | 330           |
| Insurance   | 386            | 342            | 386            | 342           |
| Magazine and newspaper subscriptions                          | 3,246          | 3.551          | 3,246          | 3,551         |
| Non asset furniture and equipment                             | 418            | 305            | 418            | 305           |
| Non asset software  | 29             | 38             | 29             | 38            |
| Other   | 449            | 406            | 438            | 405           |
| Promotion of Library services                                 | 646            | 543            | 619            | 465           |
| Promotional publications                                      | 169            | 204            | 169            | 204           |
| Stationary, printing and office machine                       |                |                |                |               |
| consumables and repairs                                       | 479            | 530            | 479            | 530           |
| Training  | 406            | 387            | 406            | 387           |
| Travel and subsidence   | 556            | 609            | 547            | <u> </u>      |
| Total goods and services                                      | 15,074         | 16,159         | 14,978         | 10,009        |
| Goods and services are made up of:                            |                |                |                |               |
| Provision of goods - related entities                         | -              | 3              | -              | 3             |
| Provision of goods - external parties                         | 4,571          | 4,882          | 4,565          | 4,861         |
| Rendering of services - related parties                       | 1,380          | 1,387          | 1,380          | 1,387         |
| Rendering of services - external parties                      | 9,123          | 9,887          | 9,033          | 9,758         |
| Total goods and services                                      | 15,074         | 16,159         | 14,978         | 16,009        |
| Other supplier expenses                                       |                |                |                |               |
| Operating lease rentals - external parties                    | 815            | 744            | 815            | 744           |
| Minimum lease payments<br>Workers compensation expenses       | 325            | 297            | 325            | 297           |
| Total other supplier expenses                                 | 1,140          | 1,041          | 1,140          | 1,041         |
| Total supplier expenses                                       | 16,214         | 17,200         | 16,118         | 17,050        |
| roun outputer expenses  |                |                |                |               |

| Conso | lidated | NI     | .A    |
|-------|---------|--------|-------|
| 2011  | 2010    | 2011   | 2010  |
| S'000 | \$'000  | \$'000 | S'000 |

## Note 3C - Grants

The Library makes grants to support Australian community organisations to preserve significant documentary heritage collections. Grants to individuals are provided to scholars and writers to work on materials held in the National Collection.

| Private sector:                              |        |        | · · · · |        |
|--|--------|--------|---------|--------|
| Non-profit organisations                     | 418    | 395    | 418     | 395    |
| Individuals                                  | 96     | 71     | 51      | 31     |
| Total grants                                 | 514    | 466    | 469     | 426    |
| Note 3D - Depreciation and Amortisation      |        |        |         |        |
|  |        |        |         |        |
| Depreciation:                                |        |        |         |        |
| Plant and equipment                          | 1,977  | 1,726  | 1,977   | 1,726  |
| Heritage and cultural assets                 | 11,936 | 11,842 | 11,936  | 11,842 |
| Buildings                                    | 3,746  | 3,544  | 3,746   | 3,544  |
| Total depreciation                           | 17,659 | 17,112 | 17,659  | 17,112 |
| Amortisation:                                |        |        |         |        |
| Leasehold improvements                       | 6      | 4      | 6       | 4      |
| Intangibles:                                 |        |        |         |        |
| Computer software                            | 1,364  | 1,383  | 1,364   | 1,383  |
| Total amortisation                           | 1,370  | 1,387  | 1,370   | 1,387  |
| Total depreciation and amortisation          | 19,029 | 18,499 | 19,029  | 18,499 |
| Note 3E - Write-Down and Impairment of       | Assets |        |         |        |
| Asset write-downs and impairment from:       |        |        |         |        |
| Write-down - Inventory                       | 139    | 106    | 105     | 106    |
| Write-down - Plant and equipment from        |        |        |         |        |
| revaluation                                  | -      | 44     | - '     | 44     |
| Bad and doubtful debts expense - Receivables |        |        |         |        |
| for goods and services                       | 6      | 4      | 6       | 4      |
| Write-offs - Plant and equipment             | 16     | 21     | 16      | 21     |
| Write-offs - Intangibles - Software          | 6      | 18     | 6       | 18     |
| Total write-down and impairment of assets    | 167    | 193    | 133     | 193    |
| Note 3F - Losses from Asset Sales            |        |        |         |        |
| Infrastructure, plant and equipment:         |        |        |         |        |
| Proceeds from sale                           | -      | -      | (5)     | -      |
| Carrying value of assets sold                | · · _  | -      | 7       | -      |
| Selling expense                              | -      | -      | -       | -      |
| Total losses from asset sales                |        | -      | 2       | -      |
| <u>Note 3G – Other Expenses</u>              |        |        |         |        |
| Fringe Benefit Tax (Non-remuneration)        | 42     | 14     | 42      | 14     |
| Total other expenses                         | 42     | 14     | 42      | 14     |
| -  |        |        |         |        |

| Conso  | lidated | N      | A     |
|--------|---------|--------|-------|
| 2011   | 2010    | 2011   | 2010  |
| \$'000 | \$'000  | \$'000 | S'000 |
|        |         |        |       |

## Note 3H - Operating Expenditure for Heritage and Cultural assets

| Operating expenditure    | 18,509 | 19,072 | 18,203 | 18,609 |
|--------------------------|--------|--------|--------|--------|
| Total operating expenses | 18,509 | 19,072 | 18,203 | 18,609 |

Operating expenditure for heritage and cultural assets is contained within the statement of comprehensive income, however it is not disclosed as a separate item. It is merely a representation of expenditure relating to heritage and cultural assets.

#### Note 4: Income

## REVENUE

## Note 4A - Sale of Goods and Rendering of Services

| Provision of goods - related entities          | 1     | 12    | 1     | 12    |
|--|-------|-------|-------|-------|
| Provision of goods - external parties          | 1,408 | 1,701 | 1,397 | 1,665 |
| Rendering of services - related entities       | 466   | 438   | 466   | 438   |
| Rendering of services - external parties       | 5,905 | 5,582 | 6,189 | 6,023 |
| Total sale of goods and rendering of services  | 7,780 | 7,733 | 8,053 | 8,138 |
| Note 4B - Interest                             |       |       |       |       |
| Deposits                                       | 3,333 | 2,503 | 2,999 | 2,279 |
| Total interest                                 | 3,333 | 2,503 | 2,999 | 2,279 |
| Note 4C - Royalties                            |       |       |       |       |
| Other  | 268   | 275   | 260   | 263   |
| Total royalties                                | 268   | 275   | 260   | 263   |
| Note 4D - Other revenue                        |       |       |       |       |
| Resources received free of charge - Collection |       |       |       |       |
| material                                       | 2,369 | 2,865 | 2,369 | 2,865 |
| Grants and other non-reciprocal payments by    |       |       |       |       |
| other entities                                 | 611   | 668   | 611   | 668   |
| Donations                                      | 844   | 215   | -     |       |
| Other revenue                                  | 43    | 39    | 1,434 | 38    |
| Total other revenue                            | 3,867 | 3,787 | 4,414 | 3,571 |
|  |       |       |       |       |

During 2010-11 the Library received the following grants totalling \$574,055 where the expenditure is specifically for a future financial year:

| Grantor                            | Purpose and conditions of the grant  | Amount   |
|------------------------------------|--|----------|
| Australian Paralympic<br>Committee | Funds were provided to support a targeted oral history project to be undertaken in the 2011-12 financial year. | \$10,000 |

| Grantor   | Purpose and conditions of the grant  | Amount    |
|---|--|-----------|
| Department of the Prime<br>Minister and Cabinet | Funds were provided to be used for the 2011<br>Community Heritage Grants Program. To assist in<br>meeting both the costs of the grants and the<br>administration of the program. | \$480,000 |
| Minerals Council of<br>Australia                | Funds were provided to support the Minerals Council of<br>Australia Fellowships in 2011-12.  | \$20,455  |
| National Archives of<br>Australia               | Funds were provided to be used for the 2011<br>Community Heritage Grants Program. To assist in<br>meeting both the costs of the grants and the<br>administration of the program. | \$20,000  |
| National Film and Sound<br>Archive              | Funds were provided to be used for the 2011<br>Community Heritage Grants Program. To assist in<br>meeting both the costs of the grants and the<br>administration of the program. | \$20,000  |
| National Museum of<br>Australia                 | Funds were provided to be used for the 2011<br>Community Heritage Grants Program. To assist in<br>meeting both the costs of the grants and the<br>administration of the program. | \$20,000  |

Separate to the funding identified in the above table, funding of \$10,000 was received from the Australian Paralympic Committed and \$10,000 from the Museum of Democracy during 2010-11 to fund targeted oral history projects. These grants were only partially discharged with \$3,600 remaining.

Grants recognised as income in a previous reporting period and where associated conditions were discharged in 2010-11 financial year total \$1,704,939 (2009-10: \$709,492).

The Library also receives donations to its Trust Funds which are detailed at Note 17.

|  | Consoli        | dated          | NLA            |                |
|--|----------------|----------------|----------------|----------------|
|  | 2011<br>\$'000 | 2010<br>\$'000 | 2011<br>\$'000 | 2010<br>\$'000 |
| GAINS  |                |                |                |                |
| Note 4E – Sale of assets   |                |                |                |                |
| Property, plant and equipment<br>Proceeds from sale                          | 615            | 10             | -              | 10<br>(5)      |
| Carrying value of assets sold<br>Net gain from sale of assets                | (557)          | (5)            | -              | 5              |
| Note 4F - Other gains  |                |                |                |                |
| Sale of plant and equipment under the<br>capitalisation threshold - proceeds | 7              | 12             | 7              | 12             |
| Total other gains  | 7              | 12             | 7              | 12             |

|   | Consoli       | hateh        | NLA    |        |
|---|---------------|--------------|--------|--------|
|   | 2011          | 2010         | 2011   | 2010   |
| _   | \$'000        | \$1000       | \$'000 | \$'000 |
| REVENUE FROM GOVERNMENT   |               |              |        |        |
| Note 4G - Revenue from Government*  |               |              |        |        |
| Department of the Prime Minister and Cabinet<br>CAC Act body payment iron<br>Department of the Environment, Water,<br>Heritage and the Arts | 49,105        | -            | 49,105 | -      |
| CAC Act body payment item   | 49,105        | 50,044       | 49,105 | 50,044 |
| *The NLA received \$0 (2010: \$0) under the   | Paid Parental | Leave Scheme |        |        |
| Note 5: Financial Assets  |               |              |        |        |
| Note 5A – Cash and Cash Equivalents   |               |              |        |        |
| Cash on hand or on deposit<br>Total cash and cash equivalents   | 6,224         | 4,136        | 5,750  | 3,741  |
| Note 5B – Trade and Other Receivables   | 0,224         | 4,150        |        |        |
| Note 56 – Trade and Other Receivables   |               |              |        |        |
| Goods and services  |               |              | _      |        |
| Goods and services - related parties  | 6             | 17           | 6      | 17     |
| Goods and services - external parties   | 468           | 401          | 468    | 401    |
| Total receivables for goods and services  | 474           | 418          | 474    | 418    |
| Department of the Environment, Water,   |               |              |        |        |
| Heritage and the Arts   |               |              |        |        |
| Receivable  | -             | 41           | -      | 41     |
| Total receivable from Department of the   |               |              |        |        |
| Environment, Water, Heritage and the Arts   | -             | 41           | -      | 41     |
| Other receivables:  |               |              |        |        |
| GST receivable from Australian Taxation   |               |              |        |        |
| Office  | 705           | 530          | 705    | 529    |
| Interest  | 966           | 753          | 828    | 650    |
| Other   |               | 42           | -      | 42     |
| Total other receivables   | 1,671         | 1,325        | 1,533  | 1,221  |
| Total trade and other receivables (gross)   | 2,145         | 1,784        | 2,007  | 1,680  |
| Less Impairment allowance account:  |               |              |        | -      |
| Goods and services  | (2)           | (2)          | (2)    | (2)    |
| Total trade and other receivables (net)   | 2,143         | 1,782        | 2,005  | 1,678  |
| Receivables are expected to be recovered in:  |               |              |        |        |
| No more than 12 months  | 2,143         | 1,782        | 2,005  | 1,678  |
| More than 12 months   | -             | -            | -      | -      |
| Total trade and other receivables (net)   | 2,143         | 1,782        | 2,005  | 1,678  |
|   |               |              |        |        |

|                                  | Consolidated |        | NLA    |        |
|----------------------------------|--------------|--------|--------|--------|
|                                  | 2011         | 2010   | 2011   | 2010   |
|                                  | \$'000       | \$'000 | \$'000 | \$'000 |
| Receivables are aged as follows: |              |        |        |        |
| Not overdue                      | 1,682        | 1,474  | 1,544  | 1,370  |
| Overdue by:                      |              |        |        |        |
| 0 to 30 days                     | 192          | 244    | 192    | 244    |
| 31 to 60 days                    | 186          | 64     | 186    | 64     |
| 61 to 90 days                    | 84           | 1      | 84     | 1      |
| More than 90 days                | 1            | 1      | 1      | 1      |
| Total receivables (gross)        | 2,145        | 1,784  | 2,007  | 1,680  |

| Overdue by:                        |   |   |   |   |
|------------------------------------|---|---|---|---|
| 31 to 60 days                      | - | - | - | - |
| 61 to 90 days                      | 1 | 1 | 1 | 1 |
| More than 90 days                  | 1 | 1 | 1 | 1 |
| Total impairment allowance account | 2 | 2 | 2 | 2 |

# Reconciliation of the Impairment Allowance (consolidated): Movements in relation to 2011

|  | Goods and<br>services<br>\$'000 | Other<br>receivables<br>\$'000 | Total<br>\$'000 |
|--|---------------------------------|--------------------------------|-----------------|
| Opening balance                              | (2)                             | -                              | (2)             |
| Amounts written off                          | (3)                             | -                              | (3)             |
| Amounts recovered and reversed               | -                               | -                              | -               |
| Increases/decrease recognised in net surplus | 3                               | -                              | 3               |
| Closing balance                              | (2)                             | -                              | (2)             |

## Movements in relation to 2010

|  | Goods and<br>services<br>\$'000 | Other<br>receivables<br>\$'000 | Total<br>\$'000 |
|--|---------------------------------|--------------------------------|-----------------|
| Opening balance                              | (2)                             | -                              | (2)             |
| Amounts written off                          | (1)                             |                                | (1)             |
| Amounts recovered and reversed               | _                               | -                              | -               |
| Increases/decrease recognised in net surplus | 1                               | -                              | 1               |
| Closing balance                              | (2)                             | -                              | (2)             |

## Note 5C - Other Investments

| Fixed term deposit with bank<br>Total investments   | 47,166 47,166 | 52,135 | 41,500 | 47,679<br>47,679 |
|---|---------------|--------|--------|------------------|
| Other investments are expected to be recovered in:<br>No more than 12 months<br>Total investments | 47,166        | 52,135 | 41,500 | 47,679           |

|  | Consoli        | dated          | NLA            |               |
|--|----------------|----------------|----------------|---------------|
|  | 2011<br>\$'000 | 2010<br>\$'000 | 2011<br>\$'000 | 2010<br>S'000 |
| Note 5D - Other Financial Assets   |                |                |                |               |
| Accrued revenues   | 661            | 767            | 2,058          | 774           |
| Total other financial assets   | 661            | 767            | 2,058          | 774           |
| All other financial assets are expected to b<br>Note 6: Non-Financial Assets | e recovered in | less than 12 m | onths.         |               |
| <u>6A - Land and Buildings</u>   |                |                |                |               |
| Land at fair value   | 15,935         | 15,935         | 15,935         | 15,935        |

| Land at ran value            | 1.1,7.2.2 | 10,700  |         |         |
|------------------------------|-----------|---------|---------|---------|
| Buildings:                   |           |         |         |         |
| Work in progress             | 479       | 2,494   | 479     | 2,494   |
| Fair value                   | 178,084   | 167,755 | 178,084 | 167,755 |
| Total buildings and land     | 194,498   | 186,184 | 194,498 | 186,184 |
| Leasehold improvements:      |           |         |         |         |
| Fair value                   | 13        | 20      | 13      | 20      |
| Total leasehold improvements | 13        | 20      | 13      | 20      |
| Total land and buildings     | 194,511   | 186,204 | 194,511 | 186,204 |
|                              |           |         |         |         |

No indicators of impairment were found for land and buildings. The National Library building (\$171,224,000) and land (\$15,000,000) upon which it stands is a special purpose building, which may not be disposed of without prior Ministerial approval.

No land or buildings are expected to be sold or disposed of within the next 12 months.

# 6B - National Collection, Infrastructure, Plant and Equipment

|   | 2011<br>S`000                            | Consolidated<br>2010<br>\$'000     | 2009<br>\$`000                          | 2011<br>\$1000                           | NLA<br>2010<br>\$°000              | 2009<br>\$`000                          |
|---|--|------------------------------------|---|--|------------------------------------|---|
| Hentage and cultural<br>National Collection (at fair value)<br>Accumulated depreciation<br>Total heritage and cultural  | 1,437,629<br>(23,778)<br>1,413,851       | 1,432,337<br>(11,842)<br>1,420,495 | 1,425,522                               | 1,437,629<br>(23,778)<br>1,413,851       | 1,432,337<br>(11,842)<br>1,420,495 | 1,425,522                               |
| Other property, plant and equipment<br>Fair value<br>Accumulated depreciation<br>Total other property, plant and equipment<br>Total property, plant and equipment | 15,045<br>(2,108)<br>12,937<br>1,426,788 | 10,736<br>10,736<br>1,431,231      | 10,579<br>(1,532)<br>9,047<br>1,434,569 | 15,045<br>(2,108)<br>12,937<br>1,426,788 | 10,736<br>                         | 10,579<br>(1,532)<br>9,047<br>1,434,569 |

All revaluations were conducted in accordance with the revaluation policy at Note 1. The effective date for all revaluations was 30 June 2011. The revaluations were conducted by independent valuers from the Australian Valuation Office.

A revaluation increment of \$3,386,000 for buildings (2009-10: increment of \$8,637,000); and a decrement of \$1,000 for leasehold improvements (2009-10: increment of \$6,000) were passed to the asset revaluation reserve by class and included in the equity section of the balance sheet.

No indicators of impairment were found for property, plant and equipment.

| arent           |         |
|-----------------|---------|
| as the p        |         |
| same a          |         |
| is is the       |         |
| y, as th        |         |
| ated on         |         |
| <u>onsolide</u> |         |
| -11) (Cc        |         |
| it (2010-       |         |
| uipmen          |         |
| and Eq          |         |
| , Plant         |         |
| roperty         |         |
| nces of 1       |         |
| ng Balar        |         |
| d Closir        |         |
| ning an         |         |
| he Oper         |         |
| tion of t       |         |
| conciliat       |         |
| te 6C: Rec      | 7       |
| Note (          | entity) |

| $\begin{tabular}{ l l l l l l l l l l l l l l l l l l l$  | Land Buil<br>S'000<br>S'000<br>IS,935<br>I'<br>IS,935<br>I'<br>IS,935<br>I'<br>pense<br>- ((   |                                       |   | otal land and<br>buildings<br>5'000<br>186,204<br>186,204<br>8,674 | Heritage and<br>cultural<br>S'000<br>1,432,337<br>(11.842)<br>1,420,495<br>5,292 | plant and<br>equipment<br>\$'000<br>10,736<br>   | Total<br>S*000<br>S*000<br>1,629,277<br>11,842)<br>1,617,435<br>18,315<br>3,385  |
|---|--|---------------------------------------|---|--|--|--|--|
| $ \begin{array}{c c c c c c c c c c c c c c c c c c c $   | Land     Buil       \$.000     \$.000       \$.001     \$.000       \$.000     \$.000       \$.000     \$.000       \$.000     \$.000       \$.000     \$.000       \$.000     \$.000       \$.000     \$.000       \$.000     \$.000       \$.000     \$.000       \$.000     \$.000       \$.000     \$.000       \$.000     \$.000       \$.000     \$.000       \$.000     \$.000       \$.000     \$.000       \$.000     \$.000       \$.000     \$.000       \$.000 </th <th></th> <th>5'000<br/>5'000<br/>170,269<br/>8.674<br/>3.385</th> <th>buildings<br/>S'000<br/>S'000<br/>186,204<br/>8,674</th> <th>cultural<br/>S'000<br/>1,432,337<br/>(11.842)<br/>1,420,495<br/>5,292</th> <th>equipment<br/>S'000<br/>10,736<br/>-<br/>-<br/>10,736</th> <th>Total<br/>S'000<br/>S'000<br/>1,629,277<br/>(11,842)<br/>1,617,435<br/>18,315<br/>3,385</th> |                                       | 5'000<br>5'000<br>170,269<br>8.674<br>3.385 | buildings<br>S'000<br>S'000<br>186,204<br>8,674                    | cultural<br>S'000<br>1,432,337<br>(11.842)<br>1,420,495<br>5,292                 | equipment<br>S'000<br>10,736<br>-<br>-<br>10,736 | Total<br>S'000<br>S'000<br>1,629,277<br>(11,842)<br>1,617,435<br>18,315<br>3,385 |
| S'000         S'000 <t< th=""><th>\$7000       Is 935       Inortisation       15,935       1       15,935       1       5,935       1       15,935       1       15,935       1       15,935       1       15,935       1       15,935       1       15,935       1       15,935       1       15,935       1       15,935       1       15,935       1       15,935       1       15,935       1       15,935       16       17,000       18,000       19,000       11,000       11,000       12,0</th><th>\$`000<br/>1\$,935<br/>15,935<br/>15,935</th><th>\$'000<br/>170,269<br/>-<br/>8,674<br/>3,385</th><th>S'000<br/>186,204<br/>-<br/>8,674</th><th>S'000<br/>1,432,337<br/>(11.842)<br/>1,420,495<br/>5,292</th><th>S'000<br/>10,736<br/>-<br/>10,736<br/>4 240</th><th>S'000<br/>1,629,277<br/>(11,842)<br/>1,617,435<br/>18,315<br/>3,385</th></t<> | \$7000       Is 935       Inortisation       15,935       1       15,935       1       5,935       1       15,935       1       15,935       1       15,935       1       15,935       1       15,935       1       15,935       1       15,935       1       15,935       1       15,935       1       15,935       1       15,935       1       15,935       1       15,935       16       17,000       18,000       19,000       11,000       11,000       12,0   | \$`000<br>1\$,935<br>15,935<br>15,935 | \$'000<br>170,269<br>-<br>8,674<br>3,385    | S'000<br>186,204<br>-<br>8,674                                     | S'000<br>1,432,337<br>(11.842)<br>1,420,495<br>5,292                             | S'000<br>10,736<br>-<br>10,736<br>4 240          | S'000<br>1,629,277<br>(11,842)<br>1,617,435<br>18,315<br>3,385                   |
| $ \begin{array}{c ccccccccccccccccccccccccccccccccccc$  | IS,935 IT<br>nortisation n/a 1/a 1/3<br>i recognised in other comprehensive income - ( )   | 15,935<br>n/a<br>15,935               | 170,269<br>-<br>8,674<br>3,385              | 186,204<br>-<br>186,204<br>8,674                                   | 1,432,337<br>(11.842)<br>1,420,495<br>5,292                                      | 10,736<br>-<br>10,736<br>4 240                   | 1,629,277<br>(11,842)<br>1,617,435<br>18,315<br>3,385                            |
| $\begin{array}{c ccccccccccccccccccccccccccccccccccc$   | IS,935 IT<br>nortisation n/a n/a 1/3<br>5,935 IT<br>5,935 IT<br>pense - ()   | 15,935<br>n/a<br>15,935               | 170,269<br>-<br>8.674<br>3.385              | 186,204<br>-<br>-<br>8,674   | 1,432,337<br>(11.842)<br>1,420,495<br>5,292                                      | 10,736<br>-<br>10,736                            | 1,629,277<br>(11,842)<br>1,617,435<br>18,315<br>3,385                            |
| $\begin{array}{c ccccccccccccccccccccccccccccccccccc$   | nortisation 15,935 17<br>5 recognised in other comprehensive income - (<br>pense - (   | n/a<br>15,935<br>-                    |   | -<br>186,204<br>8,674  | (11.842)<br>1,420,495<br>5,292   | 10,736   |  |
| $\begin{array}{c ccccccccccccccccccccccccccccccccccc$   | 15,935 11<br>5 recognised in other comprehensive income (<br>pense   | 15,935<br>-                           | 170,269<br>8,674<br>3,385                   | 186,204<br>8,674   | 1,420,495<br>5,292   | 10,736   |  |
| 8.674     8.674     5.292     4.349     1       recognised in other comprehensive income     -     3.385     3.385     -     -       pense     -     (3.752)     (3.752)     (11.936)     (11.977)     (1       pense     -     (3.752)     (3.752)     (11.936)     (11.977)     (1       pense     -     (3.752)     (3.752)     (11.936)     (11.977)     (1       pense     -     -     (3.752)     (3.752)     (11.936)     (1.977)     (1       pense     -     -     (3.752)     (3.752)     (3.752)     (1.936)     (1.977)     (1       pense     -     -     -     -     -     -     (1.48)       pense     -     -     -     -     -     (2.3)       pense     15.935     178.576     194.511     1.413.851     1.59377     1.65   | <ul> <li>recognised in other comprehensive income</li> <li>-</li> <li>(</li> </ul>   |                                       | 8,674<br>3,385                              | 8,674  | 5,292  | 1 2/0  | 18,315<br>3,385  |
| and impairments recognised in other comprehensive income - 3.385 3.385 - (11.936) (1.977) (1<br>amortisation expense - (3.752) (3.752) (11.936) (1.977) (1<br>preciation - (1.48)<br>(1.48)<br>(23)<br>ac 30 June 2011 1.413,851 1.2,937 1.62   | and imp airments recognised in other comprehensive income (<br>amortisation expense  |                                       | 3,385                                       | 100 0  |  |  | 3,385  |
| n / amortisation expense - (3.752) (3.752) (11.936) (1.977) (1'<br>depreciation - (1.876) - (1.977) (1'<br>- (1.48)<br>(1.48)<br>(23)<br>alue 30 June 2011 (1.413.851 (1.2,937) 1.62)   | n / amortisation expense<br>depreciation   |                                       |   | 00010  | •  | '  |  |
| depreciation     -     -     -     (148)       -     -     -     -     (23)       alue 30 June 2011     15,935     178,576     194,511     1,413,851     12,937     1,65  | Capitalised depreciation<br>Disposals:<br>Other  |                                       | (3,752)                                     | (3,752)  | (11.936)   | (1.977)  | (17,665)   |
| (23)<br>alue 30 June 2011 - (13,935 178,576 194,511 1,413,851 12,937 1,62   | Disposals:<br>Other  |                                       |   | ı  |  | (148)  | (148)  |
| (23)<br>15,935 178,576 194,511 1,413,851 12,937 1,62  | Other -  |                                       |   |  |  |  |  |
| 15,935 178,576 194,511 1,413,851 12,937   |  |                                       |   | '  |  | (23)   | (23)   |
|   | 15,935   | 15,935                                | 178,576                                     | 194,511  | 1,413,851  | 12,937   | 1,621,299  |
|   | Gross book value 15,935 178  | 15,935                                | 178,576                                     | 194,511  | 1,437,629  | 15,045   | 1,647,185  |
| 15,935 178,576 194,511  | Accumulated depreciation / amortisation  |                                       |   | '  | (23,778)   | (2,108)  | (25,886)   |

<sup>(1)</sup> Disaggregated additions information is disclosed in the Schedule of Asset Additions.

1.621.299

12.937

1.413,851

194.511

178.576

15.935

expense is capitalised and forms part of the carrying amount of the new asset. In such situations the capitalised depreciation is excluded from the depreciation Capitalised depreciation: Where the use of a non-current asset contributes towards the development of a new non-current asset, the associated depreciation charge recognised in the statement of comprehensive income.

| the               |           |
|-------------------|-----------|
| ame as            |           |
| s the se          |           |
| this i            |           |
| nly, as           |           |
| ated o            |           |
| nsolid            |           |
| 0) (Col           |           |
| 009-1             |           |
| nent (2           |           |
| aquipp            |           |
| t and F           |           |
| , Plant           |           |
| operty            |           |
| s of Pr           |           |
| alance            |           |
| sing Ba           |           |
| d Clos            |           |
| ing ar            | ,         |
| Open              |           |
| t of the          |           |
| liatior           |           |
| 10                |           |
| ecor              |           |
| n'd): Recor       | TA<br>TA  |
| 6C (con'd): Recor | t entity) |

| Iotal land and Heritage and plant and Land           Land         Buildings         buildings         cultural         equipment         Total           As at July 2009         \$`000         \$`   | Total land and Heritage and plan           Land         Buildings         buildings         cultural         equit $s'000$ <   |   |         |           |                |              | Other property, |           |
|---|--|---|---------|-----------|----------------|--------------|-----------------|-----------|
| Land         Buildings         buildings         cultural         equipment $8'000$ $1.61$ $1.425.522$ $0.047$ $1.61$ $1July 2009$ $1.7,500$ $162.601$ $180,101$ $1.425.522$ $9.047$ $1.61$ $ni arments recognised in other comprehensive income         1.5,502 8.643 7.078 6.815 3.824 1.61 1.725.522 9.047 1.61 nristation expense         1.3,548 0.3,548 0.1,736 0.1,736 0.1,736 0.1,736 0.1,726 0.1,736 0.1,736 0.1,736 0.1,736 0.1,736 0.1,736 0.1,736 0.1,736 0.1,736 0.1,736 0.1,736 0.1,736 0.1,736 0.1,736 0.1,736 $   | $\begin{tabular}{ c c c c c c c c c c c c c c c c c c c$   |   |         |           | Total land and | Heritage and | plant and       |           |
| \$700         \$701         \$1,425,522         \$9047         \$1,61         \$1,425,522         \$9047         \$1,61         \$1,425,522         \$9047         \$1,61         \$1,425,522         \$9,047         \$1,61         \$1,425,522         \$9,047         \$1,61         \$1,425,522         \$9,047         \$1,61         \$1,425,522         \$9,047         \$1,61         \$1,425,522         \$9,047         \$1,61         \$1,420,492         \$1,161         \$1,425,522         \$9,047         \$1,61         \$1,726         \$1,161         \$1,420,492         \$1,161         \$1,726         \$1,161         \$1,726         \$1,161         \$1,420,492         \$1,161         \$1,161         \$1,161         \$1,161         \$1,161 <th>g 000         <math>g</math> 001         &lt;</th> <th></th> <th>Land</th> <th>Buildings</th> <th>buildings</th> <th>cultural</th> <th>equipment</th> <th>Total</th> | g 000 $g$ 001         <  |   | Land    | Buildings | buildings      | cultural     | equipment       | Total     |
| I7,500     162,601     180,101     1,425,522     10,579     1,6       ciation / amortisation     n/a     -     -     -     (1,532)     (1,532)       July 2009     17,500     16,601     180,101     1,425,522     9,047     1,6       I July 2009     17,500     16,501     180,101     1,425,522     9,047     1,6       mp airments recognised in other comprehensive income     (1,565)     8,643     7,078     -     (1,726)     (1,726)       rtisation expense     -     -     (3,548)     (3,548)     (11,842)     (1,726)     (108)       ation     -     -     -     -     -     -     -     - $0.100$ -     -     -     -     -     -     (108) $0.100$ -     -     -     -     -     -     - $0.100$ -     -     -     -     -     - $0.753$ $170,269$ $186,204$ $1,420,495$ $10,736$ $160,736$   | 17,500     162,601     180,101     1,425,522     10,579     1       colation / amortisation     n/a     -     -     -     (1.532)       July 2009     17,500     162,601     180,101     1,425,522     9.047     1       July 2009     17,500     17,500     162,601     180,101     1,425,522     9.047     1       I July 2009     17,500     17,500     17,500     180,101     1,425,522     9.047     1       risation expense     0.1736     3.824     7.078     0.815     3.824       intiation expense     0.3,548     7.078     0.815     3.824       intiation expense     0.3,548     0.3,548     0.1784     0.1726       intiation     2.675     170,269     186,204     1420,405     0.736       June 2010     15,935     170,269     186,204     1,420,405     10,736       s of 30 June 2010 represented by:     15,935     170,269     186,204     1,420,405     10,736       cointion / amortisation     15,935     170,269     186,204     1,420,405     10,736     1   |   | \$1000  | S*000     | S'000          | S'000        | S'000           | S:000     |
| 17,500     162,601     180,101     1,425,522     10,579     1,6       cciation / amortisation     n/a     -     -     -     -     (1,532)     -       1 July 2009     17,500     162,601     180,101     1,425,522     9,047     1,6       mp airments recognised in other comprehensive income     1,565     8,643     7,078     6,815     3,824       mp airments recognised in other comprehensive income     (1,565)     8,643     7,078     (1,1726)     (1,726)       station     -     -     -     -     -     -     (1,726)     (1,726)       ation     -     -     -     -     -     -     -     -     (1,726)     (1,726) $\alpha$ to $\alpha$ -     -     -     -     -     -     -     - $\alpha$ to $\alpha$ -     -     -     -     -     -     - $\alpha$ to $\alpha$ -     -     -     -     -     -     - $\alpha$ to $\alpha$ -     -     -     -     -     -     - $\alpha$ to $\alpha$ -     -     -     -     -     - $\alpha$ to $\alpha$ -     -     -     -     - $\alpha$  | I7,500     I6,601     180,101     1,425,522     10,579     1       cciation / amortisation $n/a$ -     -     -     -     (1,532)       orientication     17,500     17,500     162,601     180,101     1,425,522     9,047     1       orientication     -     2,573     2,573     2,573     6,815     3,824       mpairments     -     2,548     7,078     -     (1,565)       intiation copense     -     (3,548)     (3,548)     (11,842)     (1,756)       intiation     -     -     -     -     (108)       intiant     -     -     -     -     (1,756)       intiant     -     -     -     -     (1,766)       intiant     -     -     -     -     (1,766)       intiant     -     -     -     -     (108)       intiant     -     -     -     -     (108)       intiant     -     -     -     -     -   | As at 1 July 2009   |         |           |                |              |                 |           |
| n/a         n/a         n/a         n/a         n         (1.532)         (1.552)         9.047         1.6         (1.532)         (1.532)         (1.532)         (1.532)         (1.532)         (1.532)         (1.532)         (1.532)         (1.532)         (1.532)         (1.532)         (1.532)         (1.532)         (1.532)         (1.532)         (1.532)         (1.532)         (1.532)         (1.532)         (1.726)         (1.1342)         (1.1726)         (1.108) <t< td=""><td>n/a         n/a         -         -         -         -         (1.532)         (1.756)         (1.756)         (1.776)         (1.776)         (1.776)         (1.776)         (1.776)         (1.776)         (1.776)         (1.776)         (1.776)         (1.776)         (1.776)         (1.776)         (1.776)         (1.682)         (1.6</td><td>Gross book value</td><td>17,500</td><td>162,601</td><td>180,101</td><td>1,425,522</td><td>10,579</td><td>1,616,202</td></t<>   | n/a         n/a         -         -         -         -         (1.532)         (1.756)         (1.756)         (1.776)         (1.776)         (1.776)         (1.776)         (1.776)         (1.776)         (1.776)         (1.776)         (1.776)         (1.776)         (1.776)         (1.776)         (1.776)         (1.682)         (1.6   | Gross book value  | 17,500  | 162,601   | 180,101        | 1,425,522    | 10,579          | 1,616,202 |
| alue I July 2009     17,500     162,601     180,101     1,425,522     9.047     1.6       and imp airments recognised in other comprehensive income     2,573     2,573     6,815     3,824       and imp airments recognised in other comprehensive income     (1,565)     8,643     7,078     -     (275)       / amortisation expense     (1,565)     8,643     7,078     -     (275)     (1,726)     (1,726)       / amortisation expense     -     (3,548)     (3,548)     (11,842)     (1,726)     (108)       epreciation     -     -     -     -     -     (108)       ue 30 June 2010     15,935     170,269     186,204     1,420,495     10,736     16   | alue I July 2009 $17,500$ $162,601$ $180,101$ $1,425,522$ $9,047$ $1$ and impairments recognised in other comprehensive income $2,573$ $2,573$ $6,815$ $3,824$ and impairments recognised in other comprehensive income $(1,565)$ $8,643$ $7,078$ $ (275)$ $^{\prime}$ montrisation expense $(1,565)$ $8,643$ $7,078$ $ (275)$ $^{\prime}$ montrisation expense $(1,565)$ $8,643$ $7,078$ $ (275)$ $^{\prime}$ epreciation $(1,563)$ $8,643$ $7,078$ $(1,726)$ $(1,726)$ $^{\prime}$ epreciation $ (1,593)$ $170,269$ $186,204$ $1,420,495$ $10,736$ $1$ $^{\prime}$ depreciation $15,935$ $170,269$ $186,204$ $1,420,495$ $10,736$ $1$ $^{\prime}$ depreciation $15,935$ $170,269$ $186,204$ $1,420,495$ $10,736$ $1$ $^{\prime}$ depreciation $1,32,337$ $10,736$ $1,420,495$ $10,736$ $1$   | Accumulated depreciation / amortisation                               | n/a     |           |                | •            | (1.532)         | (1,532)   |
| and impairments recognised in other comprehensive income       2.573       2.573       6,815       3,824         and impairments recognised in other comprehensive income       (1,565)       8,643       7,078       -       (275)         / amortisation expense       (1,565)       8,643       7,078       -       (275)       (1,726)       (1,726)         epreciation       -       (3,548)       (3,548)       (11,842)       (1,726)       (108)         epreciation       -       -       -       (3,548)       (11,842)       (108)         ue 30 June 2010       15,935       170,269       186,204       1,420,495       10,736       16   | and impairments recognised in other comprehensive income $2.573$ $2.573$ $6.815$ $3.824$ and impairments recognised in other comprehensive income $(1.565)$ $8.643$ $7.078$ $ (275)$ $^{\prime}$ montrisation expense $(1.565)$ $8.643$ $7.078$ $ (275)$ $^{\prime}$ emortisation expense $(1.565)$ $8.643$ $7.078$ $ (275)$ $^{\prime}$ epreciation $ (3.548)$ $(1.1.842)$ $(1.726)$ $^{\prime}$ preciation $    (108)$ $^{\prime}$ exclusion $    (26)$ $^{\prime}$ es of 30 June 2010 $15.935$ $170.269$ $186.204$ $1.420.495$ $10.736$ $1$ $^{\prime}$ es of 30 June 2010 represented by: $15.935$ $170.269$ $186.204$ $1.420.495$ $10.736$ $1$ $^{\prime}$ other as of 30 June 2010 represented by: $15.935$ $170.269$ $186.204$ $1.420.495$ $10.736$ $1$ $^{\prime}$ other and $^{\prime}$ other and $^{\prime}$ other and $^{\prime}$ other and $10.736$ $1.736$ $1.$   | Net book value 1 July 2009  | 17,500  | 162,601   | 180,101        | 1,425,522    | 9,047           |           |
| and impairments recognised in other comprehensive income (1,565) 8,643 7,078 - (275)<br>/ amortisation expense (1,543) (3,548) (11,842) (1,726)<br>- (3,548) (3,548) (11,842) (1,726)<br>(108)<br>(26)<br>ue 30 June 2010 15,935 170,269 186,204 1,420,495 10,736   | and impairments recognised in other comprehensive income (1,565) 8,643 7,078 - (275)<br>/ amortisation expense (1,842) (11,842) (1,726)<br>preciation (3,548) (3,548) (11,842) (1,726)<br>(108)<br>ue 30 June 2010 (1,420,495) (1,420,495) (10,736) 1<br>ue as of 30 June 2010 represented by:<br>alue (11,842) (1,736) 1<br>(1,736) 186,204 1,432,337 (0,736) 1<br>(1,842) - (11,842)   | Additions (1)   |         | 2,573     | 2,573          | 6,815        | 3,824           | 13,212    |
| ion expense<br>- (3.548) (3,548) (11,842) (1,726)<br>- (108)<br>(108)<br>- (26)<br>- (26)   | ion expense<br>2010 - (1,842) (1,742) (1,726)<br>- (1,842) (1,742) (1,726)<br>- (1,842) (1,842) (1,842)<br>- (108)<br>- (1,726)<br>- (11,842)<br>- (11, | Revaluations and impairments recognised in other comprehensive income | (1,565) | 8,643     | 7,078          |              | (275)           |           |
| • 2010 (108)<br>• 2010 15,935 170,269 186,204 1,420,495 10,736  | • 2010     •     •     •     •     (108)       • 2010     •     •     •     •     •     (108)       • 2010     •     •     •     •     •     (26)       • 2010     •     •     •     •     •     (26)       • 1 420,495     •     •     •     •     (26)       • 1 1 420,495     •     •     •     •       • 1 1 420,495     •     •     •     •       • 1 1 420,495     •     •     •     •       • 1 1 420,495     •     •     •     •       • 1 1 420,495     •     •     •     •       • 1 1 420,495     •     •     •     •   | Depreciation / amortisation expense                                   | '       | (3.548)   | (3,548)        | (11, 842)    | (1,726)         |           |
| (26)<br>15,935 170,269 186,204 1,420,495 10,736   | June 2010  | Capitalised depreciation  | ·       |           |                | •            | (108)           | (108)     |
| (26)<br>15,935 170,269 186,204 1,420,495 10,736   | 0 June 2010     -     -     (26)       0 June 2010 represented by:     15,935     170,269     186,204     1,420,405     10,736     1       s of 30 June 2010 represented by:     15,935     170,269     186,204     1,432,337     10,736     1       cointion / amortisation     -     -     -     -     -     -     -   | Disposals:  |         |           |                |              |                 |           |
| 15,935 170,269 186,204 1,420,495 10,736   | 0 June 2010         15,935         170,269         186,204         1,420,495         10,736         1           s of 30 June 2010 represented by:         15,935         170,269         186,204         1,432,337         10,736         1           contribution / amortisation         -         -         -         (11,842)         -         -   | Other   | •       |           |                |              | (26)            | (26)      |
|   | s of 30 June 2010 represented by:<br>15,935 170,269 186,204 1,432,337 10,736 1<br>costrion / amortisation - (11,842) -   | Net book value 30 June 2010   | 15,935  | 170,269   | 186,204        | 1,420,495    | 10,736          | 1.617,435 |
|   | (11,842)   | Gross book value  | 15,935  | 170,269   | 186,204        | 1,432,337    | 10,736          | 1.629,277 |
| 15,935 170,269 186,204 1,432,337  |  | Accumulated depreciation / amortisation                               | ,       | '         |                | (11, 842)    |                 | (11, 842) |

<sup>(1)</sup> Disaggregated additions information is disclosed in the Schedule of Asset Additions.

1,617,435

10.736

1,420,495

186,204

170,269

15,935

expense is capitalised and forms part of the carrying amount of the new asset. In such situations the capitalised depreciation is excluded from the depreciation Capitalised depreciation: Where the use of a non-current asset contributes towards the development of a new non-current asset, the associated depreciation charge recognised in the statement of comprehensive income.

## Note 6D - Intangibles

|   | 2011<br>\$`000 | 2010<br>\$`000 | 2009<br>\$1000 | 2011<br>\$1000 | 2010<br>\$`000 | 2009<br>\$`000 |
|---|----------------|----------------|----------------|----------------|----------------|----------------|
| Computer Software                           |                |                |                |                |                |                |
| Internally developed - in progress          | 546            | 363            | 676            | 546            | 363            | 676            |
| Internally developed - in use               | 4,348          | 3,687          | 2,450          | 4,348          | 3,687          | 2,450          |
| Purchased                                   | 6,932          | 6,835          | 6,743          | 6,932          | 6,835          | 6,743          |
| Accumulated amortisation                    | (7,163)        | (5,997)        | (4,862)        | (7,163)        | (5,997)        | (4,862)        |
| Total computer software                     | 4,663          | 4,888          | 5,007          | 4,663          | 4,888          | 5,007          |
| Other intangibles                           |                |                |                |                |                |                |
| Heritage and cultural - National Collection | 21,324         | 15,682         | 10,760         | 21,324         | 15,682         | 10760          |
| Total computer software                     | 21,324         | 15,682         | 10,760         | 21,324         | 15,682         | 10,760         |
| Total intangibles                           | 25,987         | 20,570         | 15,767         | 25,987         | 20,570         | 15,767         |

No indicators of impairment were found for intangible assets.

Note 6E: Reconciliation of the Opening and Closing Balances of Intangibles (2010-11) (Consolidated only, as this is the same as the parent entity)

Computer

|   | software - | Computer   |              |          |
|---|------------|------------|--------------|----------|
|   | internally | software - | Heritage and |          |
|   | developed  | purchased  | cultural     | Total    |
|   | S'000      | \$,000     | 000,\$       | \$1000   |
| As at 1 July 2010                                 |            |            |              |          |
| Gross book value                                  | 4,050      | 6,835      | 15,682       | 26,567   |
| Accumulated amortisation                          | (1,600)    | (4,397)    |              | (5,997)  |
| Net book value 1 July 2010                        | 2,450      | 2,438      | 15,682       | 20,570   |
| Additions <sup>(1)</sup>                          | 1,022      | 148        | 5,642        | 6,812    |
| Amortisation                                      | (655)      | (602)      | ı            | (1,364)  |
| Capitalised amortisation                          | ,          | (25)       | '            | (25)     |
| Disposals:  |            |            |              |          |
| Other   | (5)        | (1)        |              | (9)      |
| Net book value 30 June 2011                       | 2,812      | 1,851      | 21,324       | 25,987   |
| Net book value as of 30 June 2011 represented by: |            |            |              |          |
| Gross book value                                  | 4,894      | 6,932      | 21,324       | 33,150   |
| A ccumulated amortisation                         | (2,082)    | (5,081)    |              | (7, 163) |
|   | 2,812      | 1,851      | 21,324       | 25,987   |
|   |            |            |              |          |

<sup>(0)</sup> Disaggregated additions information is disclosed in the Schedule of Asset Additions.

expense is capitalised and forms part of the carrying amount of the new asset. In such situations the capitalised amortisation is excluded from the amortisation Capitalised amortisation: Where the use of a non-current asset contributes towards the development of a new non-current asset, the associated amortisation charge recognised in the statement of comprehensive income. Note 6E: (Conf'd) Reconciliation of the Opening and Closing Balances of Intangibles (2009-10) (Consolidated only, as this is the same as the parent entity)

Computer

|   | software -          | Computer            |              |         |
|---|---------------------|---------------------|--------------|---------|
|   | internally          | software -          | Heritage and | Total   |
|   | developed<br>\$1000 | purcnased<br>\$1000 | S1000        | S'000   |
| As at 1 July 2009                                 |                     |                     |              |         |
| Gross book value                                  | 3,126               | 6,743               | 10,760       | 20,629  |
| Accumulated amortisation                          | (1,116)             | (3,746)             | •            | (4,862) |
| Net book value 1 July 2009                        | 2,010               | 2,997               | 10,760       | 15,767  |
| Additions <sup>(1)</sup>                          | 1,023               | 284                 | 4,922        | 6,229   |
| Amortisation expense                              | (266)               | (817)               | ,            | (1,383) |
| Capitalised amortisation                          |                     | (25)                | ,            | (25)    |
| Disposals:  |                     |                     |              |         |
| Other   | (11)                | (1)                 |              | (18)    |
| Net book value 30 June 2010                       | 2,450               | 2,438               | 15,682       | 20,570  |
| Net book value as of 30 June 2010 represented by: |                     |                     |              |         |
| Gross book value                                  | 4,050               | 6,835               | 15,682       | 26,567  |
| Accumulated amortisation                          | (1,600)             | (4,397)             |              | (5,997) |
|   | 2,450               | 2,438               | 15,682       | 20,570  |
|   |                     |                     |              |         |

<sup>(1)</sup> Disaggregated additions information is disclosed in the Schedule of Asset Additions.

expense is capitalised and forms part of the carrying amount of the new asset. In such situations the capitalised amortisation is excluded from the amortisation Capitalised amortisation: Where the use of a non-current asset contributes towards the development of a new non-current asset, the associated amortisation charge recognised in the statement of comprehensive income.

|   | Consolidated   |                | NLA            |                |
|---|----------------|----------------|----------------|----------------|
|   | 2011<br>\$'000 | 2010<br>\$'000 | 2011<br>\$'000 | 2010<br>\$'000 |
| Note 6F – Inventories                   |                |                |                |                |
| Inventories held for sale:              |                |                |                |                |
| Work in progress                        | 237            | 195            | 205            | 185            |
| Finished goods                          | 1,727          | 1,617          | 1,565          | 1,466          |
| Total inventories held for sale         | 1,964          | 1,812          | 1,770          | 1,651          |
| Inventories held for distribution:      |                |                |                |                |
| Work in progress                        | 8              | 3              | 8              | 3              |
| Finished goods                          | 46             | 21             | 46             | 21             |
| Total inventories held for distribution | 54             | 24             | 54             | 24             |
| Total inventories                       | 2,018          | 1,836          | 1,824          | 1,675          |
| Inventories are categorised as follows: |                |                |                |                |
| No more than 12 months                  | 1,013          | 880            | 947            | 856            |
| More than 12 months                     | 1,005          | 956            | 877            | 819            |
| Total inventories                       | 2,018          | 1,836          | 1,824          | 1,675          |

During 2010-11 \$779,057 (2009-10: \$925,793) of inventory held for sale was recognised as an expense upon sale and \$169,387 (2009-10: \$203,891) of inventory held for distribution was recognised as an expense upon use. No items of inventory are recognised at fair value less cost to sell.

# Note 6G - Other Non-financial Assets

| Prepayments   | 1,875                | 1,793                | 1,875                | 1,793                |
|---|----------------------|----------------------|----------------------|----------------------|
| Total other non-financial assets  | 1,875                | 1,793                | 1,875                | 1,793                |
| Total other non-financial assets are expected<br>to be recovered in:<br>No more than 12 months<br>More than 12 months<br>Total other non-financial assets | 1,833<br>42<br>1,875 | 1,762<br>31<br>1,793 | 1,833<br>42<br>1,875 | 1,762<br>31<br>1,793 |

No indicators of impairment were found for other non-financial assets.

## Note 7: Payables

## Note 7A - Suppliers

| Trade creditors and accruals<br>Operating lease rentals<br>Total supplier payables | 5,561 | 4,299<br><u>1</u><br>4,300 | 5,546<br><br>5,546 | 4,292<br>1<br>4,293 |
|--|-------|----------------------------|--------------------|---------------------|
| Supplier payables are expected to be settled within 12 months:                     |       |                            |                    |                     |
| Related entities   | 107   | 81                         | 107                | 81                  |
| External entities  | 5,454 | 4,219                      | 5,439              | 4,212               |
| Total supplier payables  | 5,561 | 4,300                      | 5,546              | 4,293               |

All supplier payables are current and settlement is usually made net 30 days.

|                                  | Cons   | olidated | NI     | A      |
|----------------------------------|--------|----------|--------|--------|
|                                  | 2011   | 2010     | 2011   | 2010   |
|                                  | \$'000 | \$'000   | \$'000 | \$'000 |
|                                  |        |          |        |        |
| Note 7B – Grants                 |        |          |        |        |
| Private sector: Individuals      | 24     | 31       | 20     | 21     |
| Total grant payables             | 24     | 31       | 20     | 21     |
| All grants payables are current. |        |          |        |        |

The grant liability is recognised because grant recipients have met the conditions of the grants but are yet to be paid.

## Note 7C - Other Payables

| Salaries and wages               | 712   | 1,004 | 712   | 1,004 |
|----------------------------------|-------|-------|-------|-------|
| Superannuation                   | 114   | 94    | 114   | 94    |
| Prepaid income / unearned income | 196   | 179   | 196   | 176   |
| Total other payables             | 1,022 | 1,277 | 1,022 | 1,274 |

All other payables are expected to be settled within the next 12 months.

#### Note 8: Provisions

## Note 8 - Employee Provisions

| Leave                                   | 11,001 | 11,195 | 11,001 | 11,195 |
|---|--------|--------|--------|--------|
| Total employee provisions               | 11,001 | 11,195 | 11,001 | 11,195 |
| Employee provisions are represented by: |        |        |        |        |
| No more than 12 months                  | 8,997  | 9,092  | 8,997  | 9,092  |
| More than 12 months                     | 2,004  | 2,103  | 2,004  | 2,103  |
| Total employee provisions               | 11,001 | 11,195 | 11,001 | 11,195 |

The classification of current employee provisions includes amounts for which there is not an unconditional right to defer settlement by one year, hence in the case of employee provisions the above classification does not represent the amount expected to be settled within one year of the reporting date. Employee provisions expected to be settled in 12 months from the reporting date are \$2,881,000 (2009-10: \$2,628,000).

| Conso  | lidated | NI     | LA     |
|--------|---------|--------|--------|
| 2011   | 2010    | 2011   | 2010   |
| \$'000 | \$'000  | \$'000 | \$'000 |

## Note 9: Cash Flow Reconciliation

# Reconciliation of cash and cash equivalents as per Balance Sheet to the Cash Flow Statement

| Cash and | d cash | i equiva | lents a | s per: |
|----------|--------|----------|---------|--------|
|----------|--------|----------|---------|--------|

| Cash flow statement | 6,224 | 4,136 | 5,750 | 3,741 |
|---------------------|-------|-------|-------|-------|
| Balance sheet       | 6,224 | 4,136 | 5,750 | 3,741 |
| Difference          | -     |       | -     |       |

# Reconciliation of net cost of service to net cash from operating activities:

| Net cost of services                          | (56,669) | (58,807) | (56,086) | (58,664) |
|---|----------|----------|----------|----------|
| Add revenue from Government                   | 49,105   | 50,044   | 49,105   | 50,044   |
| Adjustments for non-cash items                |          |          |          |          |
| Depreciation / amortisation                   | 19,029   | 18,499   | 19,029   | 18,499   |
| Loss/(Gain) on disposal of assets             | (36)     | 34       | 24       | 34       |
| Write-down from revaluation - plant and       |          |          |          |          |
| equipment                                     | -        | . 44     | -        | 44       |
| Resources received free of charge - goods     | (2,369)  | (2,865)  | (2,369)  | (2,865)  |
| Notional expenditure                          | 1,279    | 1,299    | 1,279    | 1,299    |
| Changes in assets / liabilities               |          |          |          |          |
| (Increase) / decrease in net receivables      | (255)    | (494)    | (1,611)  | (455)    |
| (Increase) / decrease in inventories          | (182)    | (271)    | (149)    | (281)    |
| (Increase) / decrease in prepayments          | (82)     | 247      | (82)     | 247      |
| Increase / (decrease) in employee provisions  | (194)    | 1,183    | (194)    | 1,183    |
| Increase / (decrease) in supplier payables    | 1,261    | (544)    | 1,253    | (559)    |
| Increase / (decrease) in prepayments received | 17       | (31)     | 20       | (34)     |
| Increase / (decrease) in grant p ay ables     | (7)      | 10       | (1)      | -        |
| Increase / (decrease) in other p ay ables     | (272)    | 195      | (272)    | 195      |
| Net cash from / (used by) operating           |          |          |          |          |
| activities                                    | 10,625   | 8,543    | 9,946    | 8,687    |
| Non-cash financing and investing activ        | ities    |          |          |          |

| National Collection material received free of |       |       |       |       |
|---|-------|-------|-------|-------|
| charge  | 1,263 | 1,699 | 1,263 | 1,699 |
| Total Non-Cash Financing and Investing        | 1,263 | 1,699 | 1,263 | 1,699 |

#### Note 10: Contingent Liabilities and Assets

|                                     |        |        |        |        | Claim   | is for   |         |         |
|-------------------------------------|--------|--------|--------|--------|---------|----------|---------|---------|
|                                     | Guara  |        |        | nities | damages | or costs | тот     | AL      |
|                                     | 2011   | 2010 * | 2011   | 2010   | P 2011  | 2010     | 2011    | 2010    |
|                                     | \$'000 | \$'000 | \$'000 | \$'000 | \$'000  | \$'000   | \$'000  | \$'000  |
| Contingent assets                   |        |        |        |        |         |          |         |         |
| Balance from previous period        | -      | -      | -      | -      | 3       | 4        | 3       | 4       |
| New                                 | -      | -      | -      | -      | -       | -        | -       | -       |
| Re-measurement                      | -      | -      | -      | -      | -       | -        | -       | -       |
| Assets recognised                   | -      | -      | -      | -      | -       | (1)      | -       | (1)     |
| Expired                             | -      | -      | -      | -      | -       | -        | · -     | -       |
| Total contingent assets             | -      | -      | -      | -      | 3       | 3        | 3       | 3       |
| Contingent liabilities              |        |        |        |        |         |          |         |         |
| Balance from previous period        | -      | -      | -      | -      | 1,318   | 1,318    | 1,318   | 1,318   |
| New                                 | -      | -      | -      | -      | -       | -        | -       | -       |
| Re-measurement                      | -      | -      | -      | -      | -       | -        | -       | -       |
| Liabilities recognised              | -      | -      | -      | -      | -       | -        | -       | -       |
| Obligations expired                 | -      | -      | -      | -      | -       | -        | -       | -       |
| Total contingent liabilities        | -      | -      | -      | -      | 1,318   | 1,318    | 1,318   | 1,318   |
| Net contingent assets (liabilities) |        |        |        |        | (1,315) | (1,315)  | (1,315) | (1,315) |

#### Quantifiable Contingencies

The Schedule of Contingencies in the financial report shows a contingent asset of \$2,552 (2009-10: \$3,000) as at 30 June 2011 and this represents a recovery of an overpayment from a former member of staff.

As at 30 June 2011, the Library had received a claim for damages from an unsuccessful tenderer. The Library has denied liability and has defended the claim. The quantum of the claim is \$1,318,014 plus interest and the judgement is pending.

## Unquantifiable Contingencies

The claim for damages from the unsuccessful tenderer also includes a claim for interest on the damages being sought, however if the claim is successful the interest rate used to calculate the payment would be determined by the Court.

#### Note 11: Remuneration of Council Members

#### 2010 2011

The number of Council members whose total remuneration was within the following bands are as follows:

| less than \$150,000  | <u>12</u> | <u>    13</u> |
|--|-----------|---------------|
| Total number of Council members                                      | 12        | <u>    13</u> |
| neration received or due and receivable by the embers of the Library | \$113,858 |               |

Parliamentary members of Council do not receive any remuneration from the Library for their service on Council. The above disclosure excludes the Director-General, who is an executive member of the Council and whose remuneration is disclosed in Note 13. These payments are determined by the Remuneration Tribunal and paid in accordance with Sections 13 and 17A of the National Library Act 1960.

## Note 12: Related Party Disclosures

## Transactions with Council members or Council member related entities

No members of the Council have, since the end of the previous financial year, received or become entitled to receive a benefit (other than a benefit included in the aggregate amount of remuneration received or due and receivable by Council members shown in the financial statements) by reason of a contract made by the Library with the Council member or an entity in which she/he has a substantial financial interest. The Library does not make any loans to members of Council or their related entities.

#### **Controlled Entities - Library Trust Accounts**

The Library provides administrative support services to the Library's trust accounts during the year free of charge. The activities funded by the trust accounts support the functions of the Library.

#### Note 13: Senior Executive Remuneration

#### Note 13A - Senior Executive Remuneration Expense for the Reporting Period

|                                    | Consoli   | dated     | NL        | A         |
|------------------------------------|-----------|-----------|-----------|-----------|
|                                    | 2011      | 2010      | 2011      | 2010      |
|                                    | \$        | \$        | \$        | \$        |
| Short-term employee benefits:      |           |           |           |           |
| Salary                             | 986,595   | 1,083,746 | 986,595   | 1,083,746 |
| Annual leave accrued               | 84,007    | 111,670   | 84,007    | 111,670   |
| Performance bonuses                | 54,008    | 153,435   | 54,008    | 153,435   |
| Motor vehicle and other            | 220,999   | 221,442   | 220,999   | 221,442   |
| Total short-term employee benefits | 1,345,609 | 1,570,293 | 1,345,609 | 1,570,293 |
| Post-employment benefits:          |           |           |           |           |
| Superannuation                     | 192,996   | 210,433   | 192,996   | 210,433   |
| Total post-employment benefits     | 192,996   | 210,433   | 192,996   | 210,433   |
| Other long-term benefits           |           |           |           |           |
| Long-service leave                 | 31,258    | 124,610   | 31,258    | 124,610   |
| Total other long-term benefits     | 31,258    | 124,610   | 31,258    | 124,610   |
| Termination benefits               | -         |           | -         | -         |
| Total                              | 1,569,863 | 1,905,336 | 1,569,863 | 1,905,336 |

Notes:

1. Note 13A was prepared on an accrual basis and therefore the performance bonus disclosed above differs from the cash 'Bonus paid' in Note 13B.

2. Note 13A excludes acting arrangements and part-year service where remuneration expensed was less than \$150,000.

Note 13B - Average Annual Remuneration Packages and Bonus Paid for Substantive Senior Executives as at the end of the Reporting Period

|  | A                           | As at 30 June 2011     | 11             |                                    | /                           | As at 30 June 2010 | 010                        |          |                              |
|--|-----------------------------|------------------------|----------------|------------------------------------|-----------------------------|--------------------|----------------------------|----------|------------------------------|
|  |                             | Fixe                   | Fixed elements |                                    | I                           | -                  | Fixed elements             |          |                              |
| Fixed Elements and Bonus Paid <sup>1</sup> | Senior<br>Executives<br>No. | Salary Allowances<br>S | owances        | Total Bonus paid <sup>2</sup><br>S | Senior<br>Executives<br>No. | Salary<br>\$       | Salary Allowances<br>\$ \$ | Total Bo | Bonus paid <sup>2</sup><br>S |
| Total remuneration                         |                             |                        |                |                                    |                             |                    |                            |          |                              |
| Less than \$150,000                        | 1                           | 149,705                |                | 149,705 6,000                      | 5                           | 141,073            | 1,200                      | 142.273  | 4,000                        |
| \$150,000 to \$179,999                     | 5                           | 171,557                | •              | 171,557 7,000                      | 5                           | 150,639            | 1,200                      | 151,839  | 23,000                       |
| \$210,000 to \$239,999                     |                             | 195,400                | 42,241         | 237,641                            | -                           | 197,129            | 17,651                     | 214,780  | 52.435                       |
| Total                                      | 2                           |                        |                |                                    | 8                           |                    |                            |          |                              |

Notes

1. This table reports substantive senior executives and the Director-General who were employed at the end of the reporting period. Fixed elements were based on the employment agreement of each individual. Each row represents an average annualised figure (based on headcount) for the individuals in that remuneration package band (i.e. 'Total' column).

2. This represents average actual bonuses paid during the reporting period in that remuneration package band. The 'Bonus paid' was excluded from the 'Total' calculation for the purpose of determining the remuneration package bands. The 'Bonus paid' within a particular band may vary between financial years due to various factors such as individuals commencing with or leaving during the financial year.

#### <u>Note 13B - Average Annual Remuneration Packages and Bonus Paid for Substantive Senior</u> <u>Executives as at the end of the Reporting Period (Continued)</u>

#### Variable Elements

With the exception of bonuses, variable elements were not included in the 'Fixed Elements and Bonus Paid' in Table 13B. The following variable elements were available as part of a senior executives' remuneration package:

- (a) Bonuses
  - The bonuses paid to senior executives in 2010-11 disclosed in Table 13 B are based on the performance rating of each individual against an assessment relating to their performance in respect of the agreed expectations for the 2009-10 financial year. The maximum bonus that a senior executive could receive was 25 per cent of his/her base salary. For performance assessment periods commencing from the 2010-11 financial year no senior executives are eligible for performance based pay.
- (b) On average senior executives were entitled to the following leave entitlements:
  - Recreational leave: entitled to 20 days (2010: 20 days) each year worked;
  - · Personal leave: entitled to 18 days (2010: 18 days) each year worked; and
  - Long service leave: in accordance with the Long Service Leave (Commonwealth Employees) Act 1976.
- (c) Senior executives were members of the following superannuation funds:
  - Commonwealth Superannuation Scheme (CSS): this scheme is closed to new members and employer contributions averaged 18.1 per cent (2010: 20.3 per cent) including productivity component. More information on the CSS can be found at <u>http://www.css.gov.au/;</u>
  - Public Sector Superannuation Scheme (PSS): this scheme is closed to new members and employer contributions averaged 15.2 per cent (2010: 15.2 per cent) including productivity component. More information on the PSS can be found at <a href="http://www.pss.gov.au/">http://www.pss.gov.au/</a>; and
- (d) Senior executives are provided with access to a privately plated motor vehicle under the Library's Executive Vehicle Scheme, as part of their remuneration package.
- (e) Various salary sacrifice arrangements were available to senior executives including superannuation and expense payment benefits

#### Note 13C - Other Highly Paid Staff

During the reporting period there were no employees (2010: 0 employees) excluding senior executive staff and the Director-General whose salary plus performance bonus were \$150,000 or more. This was calculated by reference to gross payments line of the group certificate.

|   | Consolidated |        | N      | LA     |
|---|--------------|--------|--------|--------|
|   | 2011         | 2010   | 2011   | 2010   |
|   | \$'000       | \$'000 | \$'000 | \$'000 |
| Note 14: Remuneration of Auditors   |              |        |        |        |
| Remuneration to the Auditor-General<br>for auditing the financial statements for<br>the reporting period. |              |        |        |        |
| The fair value of services provided was:  | 75           | 70     | 75     | 70     |
|   | 75           | 70     | 75     | 70     |
| No other services were provided by the A<br>Note 15: Financial Instruments                                | uditor-Gener | al.    |        |        |
| Note 15A – Categories of Financial Instru   | ments        |        |        |        |

| 6,224  | 4,136   | 5,750  | 3,741  |
|--------|---|--|--|
| 474    | 418   | 474  | 418  |
| 966    | 753   | 828  | 650  |
| 47,166 | 52,135  | 41,500   | 47,679   |
| 661    | 767   | 2,058  | 774  |
| 55,491 | 58,209  | 50,610   | 53,262   |
| 55,491 | 58,209  | 50,610   | 53,262   |
|        |   |  |  |
|        |   |  |  |
| 5,561  | 4,300   | 5,546  | 4,293  |
| 24     | 31  | 20   | 21   |
| 5,585  | 4,331   | 5,566  | 4,314  |
| 5,585  | 4,331   | 5,566  | 4,314  |
|        | 474<br>966<br>47,166<br>661<br>55,491<br>55,491<br>5,561<br>24<br>5,585 | 474         418           966         753           47,166         52,135           661         767           55,491         58,209           55,561         4,300           24         31           5,585         4,331 | 474         418         474           966         753         828           47,166         52,135         41,500           661         767         2,058           55,491         58,209         50,610           55,491         58,209         50,610           55,561         4,300         5,546           24         31         20           5,585         4,331         5,566 |

Note 15B - Net Income and Expense from Financial Assets

| Loans and receivables                 |       |       |       |       |
|---------------------------------------|-------|-------|-------|-------|
| Interest revenue                      | 3,333 | 2,503 | 2,999 | 2,279 |
| Net gain/(loss) loans and receivables | 3,333 | 2,503 | 2,999 | 2,279 |
| Net gain/(loss) from financial assets | 3,333 | 2,503 | 2,999 | 2,279 |

#### Note 15D - Fair values of financial instruments

The net fair value of each class of the Library's financial assets and liabilities equal the carrying amount for both current and preceding reporting periods.

#### Financial assets

The net fair values of cash, deposits on call, interest bearing deposits and non-interest-bearing monetary financial assets approximate their carrying amounts. None of the classes of financial assets are readily traded on organised markets in standardised form.

#### Financial liabilities

The net fair value for finance lease liabilities are based on discounted cash flows using current interest rates for liabilities with similar risk profiles.

The net fair values for trade creditors and grant liabilities, which are short term in nature, are approximated by their carrying amounts. None of the classes of financial liabilities are readily traded on organised markets in standardised form.

#### Note 15E - Credit risk

The Library is exposed to minimal credit risk as the majority of loans and receivables are cash. The maximum exposure to credit risk is the risk that arises from potential default of a debtor. This amount is equal to the total amount of trade receivables and accrued revenue (2010-11: \$1,135,000 and 2009-10: \$1,185,000). The Library has assessed the risk of default on payment and has allocated \$2,000 in 2010-11 (2009-10: \$2,000) to an impairment account.

The Library manages its credit risks by limiting the provision to credit to qualifying organisations. In addition, the Library has policies and procedures in place to guide and monitor the recovery of overdue debt.

The Library holds no collateral to mitigate against credit risk.

Credit quality of financial instruments (consolidated only) not past due or individually determined as impaired

|                                    | Not past | Not past | Past due | Past due or |
|------------------------------------|----------|----------|----------|-------------|
|                                    | due nor  | due nor  | or       | imp aired   |
|                                    | impaired | impaired | impaired |             |
|                                    | 2011     | 2010     | 2011     | 2010        |
|                                    | \$'000   | \$'000   | \$'000   | \$'000      |
| Cash on hand or deposit            | 6,224    | 4,136    | -        | -           |
| Receivables for goods and services | 11       | 191      | 463      | 310         |
| Interest receivable                | 966      | 753      | -        | -           |
| Fixed Term Deposit with Bank       | 47,166   | 52,135   | -        | -           |
| Accrued revenue                    | 661      | 767      | -        | -           |
| Total                              | 55,028   | 57,982   | 463      | 310         |

#### Ageing of financial assets that are past due but not impaired for 2011

|                                    | 0 to 30<br>days | 31 to 60<br>days | 61 to 90<br>days | 90+ days | Total  |
|------------------------------------|-----------------|------------------|------------------|----------|--------|
|                                    | \$*000          | \$'000           | \$'000           | \$1000   | \$'000 |
| Receivables for goods and services | 192             | 186              | 84               | 1        | 463    |
| Total                              | 192             | 186              | 84               | 1        | 463    |

| Ageing of financial assets that are past due but not impaired for 2010 |         |          |          |           |        |
|--|---------|----------|----------|-----------|--------|
|  | 0 to 30 | 31 to 60 | 61 to 90 | 90+ day s | Total  |
|  | days    | days     | day s    |           |        |
|  | \$'000  | \$'000   | \$'000   | \$'000    | \$'000 |
| Receivables for goods and services                                     | 244     | 64       | 1        | 1         | 310    |
| Total  | - 244   | 64       | 1        | 1         | 310    |

#### Note 15F - Liquidity risk

The Library's financial liabilities are payables. The exposure to liquidity risk is based on the notion that the Library will encounter difficulties in meeting obligations associated with financial liabilities. This is highly unlikely due to Government funding and mechanisms available to the Library and internal policies and procedures that have been put into place to ensure that there are appropriate resources to meet its financial obligations.

#### Note 15G - Market risk

The Library holds basic financial instruments that do not expose it to certain market risks. The Library is exposed to minimal 'currency risk' and is not exposed to 'other price risk' or 'interest rate risk'.

#### Note 16: Compensation and Debt Relief

The Library has not made (2009-10: Nil) or provided for any provisions in relation to compensation and debt relief, including either act of grace payments; waivers of debt owed to the Library; payments made under the Compensation for Detriment caused by Defective Administration; payments approved under ex-gratia programs or payments made under special circumstances relating to APS employment pursuant to section 73 of the *Public Service Act 1999*.

#### Note 17: Trust Money Controlled by the Library

The Library operates a number of trust funds to account for donations and income from the application of donated funds. These funds operate under formal trust arrangements; are only able to be used in accordance with the terms of trusts, which are for the purposes of the Library; and these moneys are also recognised in the primary financial statements. The following is a brief comment on each fund currently in operation:

| 2011   | 2010  |
|--------|-------|
| \$'000 | S'000 |

(a) The Morris West Trust Fund was funded by the author Morris West. The fund is used for the publication of material owned by the Library.

| Balance carried forward from previous year | 443   | 383 |
|--|-------|-----|
| Receipts during the year                   | 86    | 46  |
| Interest received                          | 24    | 14  |
| Available for payments                     | 553   | 443 |
| Payments made                              | (120) | -   |
| Balance carried forward to next year       | 433   | 443 |

(b) The General Trust Fund comprises donations received for general purposes or where no purpose is specified by the donor.

| Balance carried forward from previous year | 2,633 | 2,717 |
|--|-------|-------|
| Receipts during the year                   | 1,419 | 150   |
| Interest received                          | 179   | 99    |
| Available for payments                     | 4,231 | 2,966 |
| Payments made                              | (330) | (333) |
| Balance carried forward to next year       | 3,901 | 2,633 |

(c) The Kenneth Baillieu Myer Trust is a bequest from the late Kenneth Baillieu Myer for the purposes of the Kenneth Myer Annual Oration as held by the Library and for such other purpose as may be considered appropriate by the Director-General.

| Balance carried forward from previous year | 27  | 22  |
|--|-----|-----|
| Receipts during the year                   | 1   | 6   |
| Interest received                          | 1   | 1   |
| Available for payments                     | 29  | 29  |
| Payments made                              | (7) | (2) |
| Balance carried forward to next year       | 22  | 27  |

| 2011   | 2010   |
|--------|--------|
| \$'000 | \$'000 |

(d) The E.A. & V.I. Crome Trust is a bequest by the late E.A. Crome for the maintenance of and addition to the E.A. & V.I. Crome collection.

| Balance carried forward from previous year | 107  | 155  |
|--|------|------|
| Receipts during the year                   | -    | -    |
| Interest received                          | 6    | 3    |
| Available for payments                     | 113  | 158  |
| Payments made                              | (35) | (51) |
| Balance carried forward to next year       | 78   | 107  |

(e) The Acquisition Trust Fund comprises donations received specifically for the acquisition of library material.

| Balance carried forward from previous year | 110 | 110 |
|--|-----|-----|
| Receipts during the year                   | 1   | 1   |
| Interest received                          | 7   | 4   |
| Available for payments                     | 118 | 115 |
| Payments made                              | -   | (5) |
| Balance carried forward to next year       | 118 | 110 |

(f) The H.S. Williams Trust is a bequest from the late Harold S. Williams for the maintenance of and addition to the H.S. Williams collection.

| Balance carried forward from previous year | 237  | 273   |
|--|------|-------|
| Receipts during the year                   | 50   | 62    |
| Interest received                          | 10   | 7     |
| Available for payments                     | 297  | 342   |
| Payments made                              | (66) | (105) |
| Balance carried forward to next year       | 231  | 237   |

(g) The Dame Mary Gilmore Trust is a bequest from the late Dame Mary Gilmore for the maintenance, preservation and protection of the Dame Mary Gilmore diaries.

| Balance carried forward from previous year | 15 | 14 |
|--|----|----|
| Receipts during the year                   | -  | -  |
| Interest received                          | -  | 1  |
| Available for payments                     | 15 | 15 |
| Payments made                              | -  | -  |
| Balance carried forward to next year       | 15 | 15 |

(h) The Nora Heysen Trust Account is a specific bequest from the late Nora Heysen for the provision of scholarships for the study of aspects of the art of Hans Heysen or his contribution to the artistic culture of Australia; or to further the study of the art of Hans Heysen; or to promote and perpetuate the standing of Hans Heysen.

| Balance carried forward from previous year | 210  | 213  |
|--|------|------|
| Receipts during the year                   | 1    | -    |
| Interest received                          | 11   | 8    |
| Available for payments                     | 222  | 221  |
| Payments made                              | (22) | (11) |
| Balance carried forward to next year       | 200  | 210  |

| 2011   | 2010  |
|--------|-------|
| \$'000 | S'000 |

(i) The Ray Mathew and Eva Kollsman Trust is a bequest from the late Eva Kollsman to encourage Australian writers to work on or with the National Collection; for the acquisition and indexing of the works and papers of Australian writers as part of the National Collection; or to promote Australian writing through publications, exhibitions and public events.

| Balance carried forward from previous year | 1,068 | 1,108 |
|--|-------|-------|
| Receipts during the year                   | 27    | 49    |
| Interest received                          | 61    | 41    |
| Available for payments                     | 1,156 | 1,198 |
| Payments made                              | (15)  | (130) |
| Balance carried forward to next year       | 1,141 | 1,068 |

#### Note 18: Reporting of Outcomes

The Library is structured to meet one outcome:

Outcome 1: Australians have access to a national collection of library material to enhance learning, knowledge creation, enjoyment and understanding of Australian life and society.

|  | Note 18A - | <ul> <li>Net Cost of</li> </ul> | Outcome I | Deliverv ( | Consolic | lated) |
|--|------------|---------------------------------|-----------|------------|----------|--------|
|--|------------|---------------------------------|-----------|------------|----------|--------|

|   | Outco  | Outcome 1 Tot |        | tal    |  |
|---|--------|---------------|--------|--------|--|
|   | 2011   | 2010          | 2011   | 2010   |  |
|   | \$'000 | \$'000        | \$'000 | \$1000 |  |
|   |        |               |        |        |  |
| Expenses                                    | 71,982 | 73,122        | 71,982 | 73,122 |  |
|   |        |               |        |        |  |
| Income from non-government sector           |        |               |        |        |  |
| Activities subject to cost recovery         | 7,313  | 7,283         | 7,313  | 7,283  |  |
| Other                                       | 6,973  | 6,002         | 6,973  | 6,002  |  |
| Total                                       | 14,286 | 13,285        | 14,286 | 13,285 |  |
|   |        | · · ·         |        |        |  |
| Other own-source income                     | 1,027  | 1,030         | 1,027  | 1,030  |  |
| Net cost/(contribution) of outcome delivery | 56,669 | 58,807        | 56,669 | 58,807 |  |

The net costs shown include intra-Commonwealth government costs that would be eliminated in calculating the actual Budget outcome.

| Conso  | lidated | N      | LA    |
|--------|---------|--------|-------|
| 2011   | 2010    | 2011   | 2010  |
| \$'000 | \$'000  | \$'000 | S'000 |
|        |         |        |       |

#### Note 19: Comprehensive Income Attributable to the Library

| Total Comprehensive income attributable to the entity |         |         |         |         |
|---|---------|---------|---------|---------|
| Total comprehensive income <sup>(1)</sup>             | (4,179) | (1,916) | (3,596) | (1,773) |
| Plus: non-appropriated expenses                       |         |         |         |         |
| Depreciation and amortisation expenses                | 11,936  | 11,842  | 11,936  | 11,842  |
| Total comprehensive income attributable to the entity | 7,757   | 9,926   | 8,340   | 10,069  |

<sup>(1)</sup> As per the Statement of Comprehensive Income.



Kunichika Toyohara (1835–1900) Yanone Hachiro: Ichikawa Danjuro (detail) 1882 woodblock print on hõsho paper; 35.0 x 24.0 cm Asian Collection, nla.pic-vn5150728 New acquisition

# APPENDICES

t

000000

100000

ATT

**BBB** 



[Kabuki actors banzuke] 1875 woodblock print on hōsho paper; 26.0 x 38.0 cm Asian Collection, nla.pic-vn5299505 New acquisition

# **APPENDIX A**

# COUNCIL OF THE NATIONAL LIBRARY OF AUSTRALIA AND ITS COMMITTEES

# Council

Chair



#### The Hon James Spigelman AC, BA (Hons) (Sydney), LLB (Hons) (Sydney) Non-executive member, New South Wales Appointed on 29 June 2010 for a three-year term until 28 June 2013 Attended five of six meetings

### **Deputy Chair**



#### Professor John Hay AC, BA (Hons) (WA & Cambridge), MA (Cambridge), PhD (WA), LLD (Queensland), DU (QUT), LittD (Deakin), DLitt (WA), FAIM, FAHA, FACE, FQA

Non-executive member, Queensland Chair, Council for the Order of Australia Chair, Australian Learning and Teaching Council Chair, Board of Trustees, Queensland Art Gallery Chair, Martin Institute Chair, Queensland Institute for Medical Research Reappointed on 15 May 2011 for a third three-year term until 14 May 2014 Appointed Deputy Chair on 5 February 2010 Attended six of six meetings

# Members



#### The Hon Dick Adams MP

Non-executive member, Tasmania Federal Member for Lyons Elected by the House of Representatives on 13 May 2011 for a three-year term until 12 May 2014 Attended one of one eligible meeting



### Ms Jane Hemstritch BSc (Hons) (London), FCA, FAICD

Non-executive member, Victoria Non-executive Director, Victorian Opera Non-executive Director, Santos Ltd Non-executive Director, Tabcorp Holdings Ltd Non-executive Director, Commonwealth Bank of Australia Non-executive Director and Deputy Chairman, The Global Foundation Appointed on 29 June 2010 for a three-year term until 28 June 2013 Attended five of six meetings



#### Ms Mary Kostakidis BA, Dip Ed (Sydney)

Non-executive member, New South Wales Member, Sydney Peace Foundation Advisory Panel Board member, Sydney Theatre Company (NSW Cultural Management) Board member, ResMed Foundation Appointed on 12 November 2009 for a three-year term until 11 November 2012 Attended five of six meetings

#### Ms Robyn Kruk BPsych (Hons) (UNSW), MA (UTS)



Non-executive member, Australian Capital Territory Chief Executive Officer designate, National Mental Health Commission Board member, Clinical Excellence Commission Board member, Agency for Clinical Innovation Co-Chair, Reforming States Group (USA) Appointed on 9 July 2009 for a three-year term until 8 July 2012 Resigned from the Council on 22 September 2010 Attended one of one eligible meeting



#### **Mr Brian Long FCA**

Non-executive member, New South Wales Chairman, Network Ten Holdings Ltd Non-executive Director, Commonwealth Bank of Australia Chairman, Audit Committee and Member of the Council of the University of NSW Chairman, United Way Sydney Director, Cantarella Brothers Pty Ltd Reappointed on 12 November 2009 for a third three-year term until 11 November 2012 Attended four of six meetings



#### Mr Kevin McCann AM, BA, LLB (Hons) (Sydney), LLM (Harvard), FAICD

Non-executive member, New South Wales Member, University of Sydney Senate President (NSW) and Board member of the Australian Institute of Company Directors Member, Corporate Governance Committee, Australian Institute of Company Directors Member, Evans and Partners Advisory Board Chairman, Origin Energy Limited Chairman, Macquarie Group Limited and Macquarie Bank Limited Director, BlueScope Steel Limited Reappointed on 15 December 2008 for a second three-year term until 14 December 2011 Attended four of six meetings

#### Mr Daryl Melham MP, BEc, LLB (Sydney)



Non-executive member, New South Wales Federal Member for Banks Elected by the House of Representatives on 13 May 2008 for a three-year term until 12 May 2011 Attended five of five eligible meetings



#### Dr Nonja Peters BA, PhD (WA)

Non-executive member, Western Australia Director, Migration, Ethnicity, Refugees and Citizenship Research Unit, Division of Humanities, Curtin University of Technology Vice Chair, Western Australian Maritime Museum Advisory Committee Appointed on 20 May 2010 for a three-year term until 19 May 2013 Attended five of six meetings



#### Ms Deborah Thomas Dip Fine Art (Monash)

Non-executive member, New South Wales Director, Media, Public Affairs and Brand Development, ACP Magazines Pty Ltd Board member, National Breast and Ovarian Cancer Centre Board member, Surf Life Saving Foundation Patron, Taronga Conservation Society Australia Reappointed on 12 November 2009 for a second three-year term until 11 November 2012 Attended six of six meetings



#### Senator Russell Trood LLB (Syd), MSc (Econ) (Wales), PhD (Dalhousie)

Non-executive member, Queensland Senator for Queensland Elected by the Senate on 13 June 2010 for a three-year term until 12 June 2013 Senator Trood's Senate term ended on 30 June 2011 Attended five of six meetings



#### Ms Anne-Marie Schwirtlich, BA (Hons) (Macquarie), Dip Information Management (NSW)

Director-General and executive officer, Australian Capital Territory Appointed on 9 February 2011 and commenced on 11 March 2011 for a five-year term until 8 February 2016 Attended two of two eligible meetings



#### Ms Jan Fullerton AO, BA (Qld), Grad Dip Lib (NSW), FAHA

Director-General and executive officer, Australian Capital Territory Reappointed on 9 August 2007 for a five-year term until 8 August 2012 Resigned from the Library on 9 November 2010 Attended one of two eligible meetings



**Dr Warwick Cathro BSc (Hons), Grad Dip Lib (NSW), PhD (Sydney)** Acting Director-General and executive officer from 22 September 2010 until 10 March 2011, Australian Capital Territory

Attended three of three eligible meetings

Meetings

Council met on:

- 6 August 2010
- 1 October 2010
- 3 December 2010
- 4 February 2011
- 1 April 2011
- 3 June 2011.

# Audit Committee

# Chair

#### Mr Brian Long

Non-executive member of Council Appointed to the Committee 6 June 2003 Reappointed as Chair and member of the Committee 5 February 2010 Attended three of three meetings

# Members

#### Professor John Hay AC

Deputy Chair of Council Appointed to the Committee 5 June 2009 and reappointed 5 February 2010 Attended three of three meetings

#### Ms Deborah Thomas

Non-executive member of Council Appointed to the Committee 5 February 2010 Attended three of three meetings

# Meetings attended by other council members

# The Hon James Spigelman AC

Chair of Council Attended one of three meetings

#### Ms Anne-Marie Schwirtlich

Director-General and executive member of Council Attended one of one meeting

#### Ms Jan Fullerton AO

Director-General and executive member of Council Attended one of one meeting

#### **Dr Warwick Cathro**

Acting Director-General and executive member of Council Attended one of one meeting

# Terms of reference

The Audit Committee's terms of reference are to:

- a. help the Library and members of the Council of the Library to comply with obligations under the *Commonwealth Authorities and Companies Act 1997*
- b. provide a forum for communication between the members of the Council, senior managers of the Library and the Library's internal and external auditors
- c. satisfy itself that there is an appropriate ethical climate in the Library and review policies relating to internal controls and management of risks.

### Meetings

The Audit Committee met on:

- 6 August 2010
- 3 December 2010
- 31 March 2011.

# **Corporate Governance Committee**

# Chair

Professor John Hay AC

Deputy Chair of Council Attended one of one meeting

## Members

**The Hon James Spigelman AC** Chair of Council Attended one of one meeting

**Mr Brian Long** Chair of Audit Committee Attended none of one meeting

#### Ms Deborah Thomas

Non-executive member of Council Attended one of one meeting

# Terms of reference

The Corporate Governance Committee's terms of reference are to:

- a. evaluate the effectiveness of the Council in its role in corporate governance
- b. evaluate the performance and remuneration of the Director-General
- c. oversight the development of a list of prospective members for appointment to the Library Council, subject to consideration and approval by the Minister.

# Corporate Governance Committee meetings

The Corporate Governance Committee met on 4 February 2011.

# APPENDIX B

# The National Library of Australia Development Council

#### Chair

**Mr Kevin McCann AM** National Library of Australia Council

#### Members

**Ms Jasmine Cameron** National Library of Australia

**Dr Warwick Cathro** (December 2010 to February 2011) National Library of Australia

**Ms Jan Fullerton AO** (until November 2010) National Library of Australia

**Ms Helen Kon** (until May 2011) National Library of Australia

**Ms Doreen Mellor** National Library of Australia

**Ms Anne-Marie Schwirtlich** (from March 2011) National Library of Australia

**Ms Deborah Thomas** National Library of Australia Council

The Lady Ebury

**Ms Lorraine Elliott** 

Ms Helen James

Ms Julia King

Ms Janet McDonald AO

### Secretariat

# Development Office

National Library of Australia

### Terms of reference

The Development Council supports the Library's activity in generating significant off-budget funds for a wide range of purposes, including:

- major capital works projects
- collection access projects such as exhibitions, publications and digitisation
- the acquisition of high-value heritage materials and other collection items
- the preservation of collection items.

The Development Council will:

- provide advice on Library fundraising targets
- actively assist in obtaining funds from a variety of sources, including the business and philanthropic sectors
- act as a conduit for personal contributions to Library fundraising appeals
- provide assistance and advice on major fundraising campaigns, events and associated activities
- provide assistance and advice on the formation of other fundraising and support groups to further the Library's donor programs.

# APPENDIX C

# **National Library of Australia committees**

Three committees provide advice to the Library: the Libraries Australia Advisory Committee, the Fellowships Advisory Committee and the Community Heritage Grants Steering Committee.

# Libraries Australia Advisory Committee

#### Chair

**Ms Anne Horn** Deakin University

#### **Members**

Ms Liz Burke Murdoch University

**Mr Vic Elliott** (until April 2011) Australian National University

**Ms Pamela Gatenby** National Library of Australia

**Ms Karen Hansen** (until October 2010) Department of Families, Housing, Community Services and Indigenous Affairs

**Ms Noelle Nelson** State Library of New South Wales

**Ms Ann Ritchie** Australian Library Journal

**Ms Rosa Serratore** (from November 2010) National Meteorological Library **Mr Geoff Strempel** Public Library Services (South Australia)

**Ms Monika Szunejko** State Library of Western Australia

**Mr Chris Taylor** University of Queensland

**Mr Andrew Wells** (from May 2011) University of New South Wales

### Secretariat

**Resource Sharing and Innovation Division** National Library of Australia

# Terms of reference

The Libraries Australia Advisory Committee provides advice on strategic and policy issues affecting the delivery of the Libraries Australia service, the broad direction of service development, and changes occurring in the library community that are likely to affect services.

# Fellowships Advisory Committee

Chair Professor John Hay AC, FAHA National Library of Australia Council

#### **Members**

**Professor Graeme Clarke AO, FAHA** Australian Academy of the Humanities

**Dr Patricia Clarke OAM, FAHA** Australian Society of Authors

**Ms Jan Fullerton AO, FAHA** National Library of Australia

**Emeritus Professor Rod Home AM, FAHA** Australian Academy of Science

Associate Professor Joy Hooton Independent Scholars Association of Australia **Professor Pat Jalland FASSA** Australian Academy of the Social Sciences

**Professor Joyce Kirk** Australian Library and Information Association

#### Secretariat

Australian Collections and Reader Services Division National Library of Australia

# Terms of reference

The Fellowships Advisory Committee's terms of reference are to make recommendations to the Council on the award and administration of fellowships and scholarships.

# **Community Heritage Grants Steering Committee**

# Chair

**Ms Jasmine Cameron** National Library of Australia

### Members

**Ms Maria Gravias** Department of the Prime Minister and Cabinet

**Ms Helen Walker** (from May 2011) National Archives of Australia

**Mr Adrian Cunningham** National Archives of Australia (until April 2011)

**Ms Helen Kon** National Museum of Australia (from May 2011) National Library of Australia (until April 2011)

Ms Meg Labrum National Film and Sound Archive

**Ms Dianne Dahlitz** National Library of Australia

# Secretariat

**Executive and Public Programs Division** National Library of Australia

# Terms of reference

The Community Heritage Grants Steering Committee provides advice and direction on matters associated with the Community Heritage Grants Program, including policy and administration. It also facilitates the exchange of information about the program between the Library and all funding partners.

# APPENDIX D

# **Freedom of information statement**

In 2010–11, the Library received one formal request under the Commonwealth FOI Act for access to documents.

# Freedom of information procedures and initial contacts

Applicants seeking access under the *Freedom of Information Act 1982* should forward a written request, providing an address to which responses may be sent, to:

The FOI Coordinator Accountability and Reform Branch National Library of Australia CANBERRA ACT 2600 Email: foi@nla.gov.au

FOI Coordination is available from Monday to Friday by telephone on (o2) 6262 1798 or by fax on (o2) 6257 1703. The Library will provide copies of documents, or make arrangements for the examination of documents, if access is approved. The Library may impose a charge for access to documents as permitted under the legislation.

If an applicant is dissatisfied with a decision made under the FOI Act the applicant may apply to the Director-General for an internal review.

### **Decision-making powers**

Library staff exercise decision-making powers under the National Library Act 1960.

# Participation in the formulation of policy

The Library welcomes comments on its policies from members of the public. In addition to the key supporting policies and documents listed in Appendix E, the Library publishes a wide range of policies on its website, including exposure drafts with a mechanism for online comments and inquiries.

The Library also publishes its Service Charter with advice on how to provide feedback on the Library's services.

# Categories of documents held

Library documents that are available for public access include policy statements, catalogues and other indexes associated with its collections of books and other documenting materials. A wide range of general publications produced by the Library is available for purchase by the public. Brochures describing Library services are available free of charge. Among other documents that are held by the Library are minutes, reports and submissions associated with internal and external committees, general correspondence relating to the activities and functions of the organisation, and administrative documents such as management, staffing, finance and personnel records. Many of these publications are available on the Library's website.

# Access to archival records

Under the *Archives Act 1983* members of the public may apply to the National Archives of Australia for access to records in the open access period provided that the record is not exempt. The open access period and exempt records are defined within the Act. As a general guide the open access period ranges from 31 years after the creation year for records created before 1980 to 21 years after the creation year for records created after 2000. People seeking access to the archival records of the Library should make their requests in the first instance directly to the National Archives of Australia.

# **Information Publication Scheme**

From 1 May 2011, agencies subject to the FOI Act are required to publish information to the public as part of the Information Publication Scheme (IPS). This requirement is in Part II of the FOI Act and has replaced the former requirement to publish a section 8 statement in an annual report. An agency plan showing what information is published is being developed in accordance with the IPS requirements and will be accessible from the Library's website.

# APPENDIX E

# Key supporting policies and documents

Information about the Library's functions, objectives, policies and activities can be found in the documents listed below. Most policy documents are available on the Library's website.

### Legislation

- National Library Act 1960
- National Library Regulations (1994)
- Commonwealth Authorities and Companies Act 1997
- Portfolio Budget Statement
- Public Service Act 1999

# Strategic and operational

- Directions for 2009–11
- Balanced Scorecard
- Information Technology Strategic Plan (2010–13)
- Risk Management Register (2011)
- Heritage Strategy (2008)
- Building Long Term Strategic Management Plan (2009)
- Business Continuity Framework (2011)
- Strategic Workforce Plan (2009–11)
- Social Media Policy (2010–12)

#### Collection

Collection Development Policy (2008)

#### Cataloguing

- Cataloguing Authority Control Policy (2011)
- Cataloguing Policy (2011)

#### **Electronic resources**

- Acceptable Use of Information and Communications Technology Policy (2011)
- Collection Digitisation Policy (2009)

#### Preservation

- Collection Disaster Plan (2007)
- Digital Preservation Policy (2008)
- Policy on Participation in Cooperative Microfilming Projects with Other Institutions (2010)
- Policy on Preservation Copying of Collection Materials (2007)
- Preservation Policy (2009)

### **Service Charter**

- Service Charter (2011)
- Policy on Handling Complaints and Other User Feedback (2011)

# **Reader services**

- Information and Research Services Policy (2011)
- Code of Conduct for Readers and Visitors (2011)
- Information and Research Services Policy (2011)

### **Corporate services**

- National Library of Australia Collective Agreement 2010–11
- Fraud Control Plan (2010–11)
- Protective Security Policy and Procedures (2006)
- Disability Framework (2011)
- User Charging Policy (2011)
- Environmental Management System (2011)

### **Public programs**

- Events and Education Policy (2010)
- Exhibitions Policy (2007)
- Exhibitions Loans Policy (2011)
- Policy on Sponsorship and Fundraising (2006)
- Publications Policy (2008)
- Travelling Exhibitions Policy (2007)
- Volunteer Program Policy (2009)

# **APPENDIX F**

# **Consultancy services**

The following table shows new consultancy services with an individual value of \$10,000 or more that were let in 2010–11, the nature of the consultancy, its value or estimated value, the selection process and justification of the decision to use the consultancy.

| Consultant                                       | Purpose  | Contract price<br>(\$) | Selection<br>process | Justification<br>(see note) |
|--|--|------------------------|----------------------|-----------------------------|
| Blake Dawson                                     | General legal advice   | 73,585                 | Open tender          | В                           |
| Clayton Utz                                      | General legal advice   | 30,741                 | Open tender          | В                           |
| Cunningham<br>Martyn Design<br>Pty Ltd           | Design and<br>documentation services<br>for redevelopment of the<br>Main Reading Room                    | 72,600                 | Direct sourcing      | В                           |
| Defire   | Preparation of a fire services upgrade report  | 31,152                 | Select tender        | В                           |
| DLA Phillips Fox                                 | Legal advice associated<br>with Forgotten<br>Australians oral history<br>project                         | 10,944                 | Open tender          | В                           |
| GHD  | Assessment of the<br>marble façade of the<br>Library building  | 21,912                 | Open tender          | В                           |
| GHD  | Update of the flood risk<br>report for the Library's<br>main building                                    | 14,630                 | Open tender          | В                           |
| Jakeman Business<br>Solutions Pty Ltd            | Undertake security<br>assessment of Library<br>positions   | 12,936                 | Select tender        | A                           |
| John Skurr<br>Consulting<br>Engineering          | Structural documentation<br>for the pressurisation of<br>fire stairs                                     | 19,800                 | Direct sourcing      | В                           |
| Karen Williams<br>Marketing                      | Development of<br>advertising and<br>marketing campaigns for<br>the promotion of Library<br>publications | 16,000                 | Direct sourcing      | A                           |
| Matthew<br>Harrington<br>Consulting<br>Engineers | Compilation of a property<br>data report   | 10,186                 | Direct sourcing      | В                           |
| Minter Ellison                                   | General legal advice   | 12,363                 | Open tender          | В                           |
| Oxide Interactive                                | Software enhancements<br>to improve <i>Trove</i> people<br>records                                       | 24,288                 | Direct sourcing      | A&B                         |

#### Table F.1 Consultancy services engaged, 2010–11

| Consultant                 | Purpose   | Contract price<br>(\$) | Selection<br>process | Justification<br>(see note) |
|----------------------------|---|------------------------|----------------------|-----------------------------|
| Oxide Interactive          | <i>Libraries Australia</i><br>website redesign  | 14,300                 | Direct sourcing      | A&B                         |
| PreviousNext<br>Pty Ltd    | Installation enhancement<br>for a new content<br>management system for<br>the Library's web pages | 28,600                 | Select tender        | В                           |
| Pricewaterhouse<br>Coopers | Internal audit services<br>(for a three-year contract)  | 240,000                | Select tender        | В                           |
| Rudds Consulting           | Provision of air<br>balancing advice and<br>documentation   | 54,780                 | Direct sourcing      | В                           |
| Sara Joynes                | Research undertaken<br>on the acquisition of<br>Australian collection<br>material                 | 25,217                 | Direct sourcing      | В                           |
| Viridis E3 Pty Ltd         | Undertake energy<br>audit and sustainability<br>assessment  | 33,000                 | Select tender        | В                           |
| Vision Australia           | Undertake accessibility<br>testing of the <i>Trove</i><br>website                                 | 29,920                 | Direct sourcing      | В                           |
| Wingrove Design<br>& XXVI  | Provision of a brand strategy   | 48,950                 | Select tender        | В                           |
| Total                      |   | 825,904                |                      |                             |

Note:

The following justifications are the rationales for the decisions to undertake consultancies:

A—skills currently unavailable within organisation B—need for specialised or professional skills C—need for independent research or assessment.

Values are GST inclusive.

# APPENDIX G

# **Staffing overview**

With the exception of the Director-General, all Library staff are employed under the Commonwealth *Public Service Act 1999*. Conditions of employment for staff below the senior executive service level are contained in the *National Library of Australia Enterprise Agreement 2010–2011*. Some staff received enhanced benefits through *Public Service Act 1999* Section 24(1) determinations.

At 30 June 2011, the Library had 408 full-time and part-time ongoing staff, 38 full-time and part-time non-ongoing staff and 15 casual staff. Refer to Table G.1 for more details.

# Staff distribution

|  | Ongo         | oing         | N            | on-ongo      | ing    | Total | Total |
|--|--------------|--------------|--------------|--------------|--------|-------|-------|
| Division                                   | Full<br>time | Part<br>time | Full<br>time | Part<br>time | Casual | 2011  | 2010  |
| Collections Management                     | 124          | 28           | 4            | 5            | 11     | 172   | 188   |
| Australian Collections and Reader Services | 86           | 19           | 10           | 7            | 0      | 122   | 134   |
| Resource Sharing and<br>Innovation         | 31           | 2            | 0            | 0            | 0      | 33    | 34    |
| Information Technology                     | 34           | 4            | 1            | 0            | 3      | 42    | 46    |
| Executive and Public Programs              | 38           | 8            | 4            | 1            | 1      | 52    | 56    |
| Corporate Services                         | 32           | 2            | 5            | 1            | 0      | 40    | 41    |
| Total                                      | 345          | 63           | 24           | 14           | 15     | 461   | 499   |

# Staff classification

Please note this table in the printed Annual Report contained an error—the data for Graduates and APS 2 was transposed. The data in this version is correct.

|                            | Ongoing |      |      | Non-ongoing |      |      |      | Total |     | Total |      |     |      |     |
|----------------------------|---------|------|------|-------------|------|------|------|-------|-----|-------|------|-----|------|-----|
|                            | Full    | time | Part | time        | Full | time | Part | time  | Cas | ual   | 2011 |     | 2010 |     |
| Classification             | м       | F    | м    | F           | Μ    | F    | м    | F     | Μ   | F     | м    | F   | м    | F   |
| Statutory office<br>holder | о       | 0    | 0    | 0           | ο    | 1    | 0    | 0     | о   | 0     | 0    | 1   | 0    | 1   |
| SES Band 1                 | 2       | 4    | 0    | 0           | 0    | 0    | ο    | 0     | 0   | 0     | 2    | 4   | 3    | 4   |
| EL 2                       | 13      | 14   | ο    | 0           | 0    | 0    | ο    | 0     | О   | 0     | 13   | 14  | 14   | 18  |
| EL 1                       | 30      | 35   | 3    | 4           | о    | 0    | ο    | 0     | 0   | 0     | 33   | 39  | 30   | 38  |
| APS 6                      | 18      | 44   | 1    | 12          | ο    | 1    | 0    | 0     | 0   | 0     | 19   | 57  | 25   | 58  |
| APS 5                      | 18      | 31   | 1    | 15          | 0    | 4    | 1    | 1     | 0   | 0     | 20   | 51  | 23   | 56  |
| APS 4                      | 15      | 44   | 0    | 15          | ο    | 3    | 0    | 1     | 2   | 0     | 17   | 63  | 17   | 62  |
| APS 3                      | 15      | 46   | 0    | 7           | 1    | 4    | ο    | 0     | 0   | 0     | 16   | 57  | 19   | 67  |
| APS 2                      | 2       | 12   | 0    | 5           | 5    | 4    | 2    | 9     | 3   | 10    | 12   | 40  | 19   | 41  |
| Graduate                   | 0       | 2    | 0    | 0           | 0    | 0    | ο    | 0     | 0   | 0     | 0    | 2   | 0    | 3   |
| APS 1                      | 0       | 0    | 0    | 0           | 1    | 0    | 0    | 0     | 0   | 0     | 1    | 0   | 1    | 0   |
| Total                      | 113     | 232  | 5    | 58          | 7    | 17   | 3    | 11    | 5   | 10    | 133  | 328 | 151  | 348 |
| Grand total                | 34      | 45   | 6    | 3           | :    | 24   | 1    | 4     | 1   | 5     | 4    | 61  | 49   | 99  |

# Table G.2 Ongoing and non-ongoing full-time and part-time staff by classification and gender, 30 June 2011

Note: Table is based on paid employees. Employees on long-term leave for more than 12 weeks are not included.

# Senior executive staff movements

Ms Jan Fullerton AO, FAHA retired as Director-General on 9 November 2010. Ms Anne-Marie Schwirtlich was subsequently appointed as Director-General and commenced formal duty at the Library on 11 March 2011.

Ms Helen Kon, Assistant Director-General Communications, Marketing and Community Programs, transferred to the National Museum of Australia on 23 May 2011.

Dr Warwick Cathro, Assistant Director-General Resource Sharing and Innovation, commenced leave on 14 June 2011 pending retirement.

# Equal employment opportunity

Please note this table in the printed Annual Report contained an error—the data for Graduates and APS 2 was transposed. The data in this version is correct.

| Table G.3 Staff by equal employment opportunity group and Australian Public Service |  |
|---|--|
| classification, 30 June 2011  |  |

| Classification          | Male | Female | Total | Indigenous<br>peoples | People with<br>disabilities | Culturally<br>and<br>linguistically<br>diverse<br>background |
|-------------------------|------|--------|-------|-----------------------|-----------------------------|--|
| Statutory office holder | 0    | 1      | 1     | 0                     | 0                           | 1  |
| SES Band 1              | 2    | 4      | 6     | 0                     | 0                           | 0  |
| EL 2                    | 13   | 14     | 27    | 1                     | 1                           | 3  |
| EL 1                    | 33   | 39     | 72    | 0                     | 0                           | 15   |
| APS 6                   | 19   | 57     | 76    | 1                     | 2                           | 11   |
| APS 5                   | 20   | 51     | 71    | 0                     | 0                           | 17   |
| APS 4                   | 17   | 63     | 80    | 0                     | 0                           | 22   |
| APS 3                   | 16   | 57     | 73    | 1                     | 5                           | 24   |
| APS 2                   | 12   | 40     | 52    | 0                     | 0                           | 18   |
| Graduate                | 0    | 2      | 2     | 0                     | 0                           | 0  |
| APS 1                   | 1    | 0      | 1     | 0                     | 0                           | 1  |
| Total                   | 133  | 328    | 461   | 3                     | 8                           | 112  |

Note: Data for equal employment opportunity groups are based on information that has been voluntarily supplied by individual staff members.

# Staff training

The Library develops an annual Staff Training Plan. The plan is developed through consultation with all areas of the Library and includes priorities that have been identified through the Library's Strategic Workforce Plan, division business plans and the individual performance development plans of staff.

Staff undertook development opportunities via internal and external programs, including seminars, workshops and on-the-job training and placements. Training opportunities covered Library technical skills such as cataloguing, digital publications and preservation as well as corporate skills such as productive computer skills, procurement, writing, strategic planning and the Library's induction program. The Library continues to use an e-learning induction activity for new staff. The module complements the existing face-to-face program and strengthens important messages about the Library and the APS Values.

OHS training provided staff with skills in manual handling and general OHS matters in the workplace. Health and wellbeing activities focused on psychological health and how to build personal resilience. Designated staff updated or received certification to be officers in first aid, health and safety and workplace harassment.

The total training and development expenditure, excluding staff time, was \$399,222. The number of training days undertaken by staff is set out in Table G.4. The total training and development expenditure, excluding staff time, was \$399,222. The number of training days undertaken by staff is set out in Table G.4.

#### Table G.4 Training days, 2010–11

| Classification | Male | Female | Total |
|----------------|------|--------|-------|
| SES            | 12   | 3      | 15    |
| EL 1–2         | 74   | 144    | 218   |
| APS 5–6        | 122  | 353    | 475   |
| APS 1-4        | 94   | 482    | 576   |
| Total          | 302  | 982    | 1,284 |

# APPENDIX H

# Gifts, grants and sponsorships

The individuals and organisations listed in this appendix made substantial financial or in-kind contributions or donations of collection material to the Library in 2010–11. Their generosity is gratefully acknowledged.

# Substantial collection material donations

#### Individuals

Professor Dennis Altman AM Professor Emeritus Bruce Bennett AO Dr Kate Challis Miss Ellestan Joyce Dusting OBE(C) Dr Jamie Kassler Dr Michael Kassler Mr William H. Marshall Mr Harry M. Miller Mr Alan Moir Dr Ann Moyal AM Estate of Mr James Murdoch Mr Edward O'Neill Dr Barrie Pittock Mr Geoffrey Pryor Ms Dianne Romney Mr John Spooner Professor Hugh Stretton AM Ms Jane Sullivan Ms Florence Walker Mr Ian Wilson **Corporate bodies** Australian Greens Woodside Valley Foundation **Foreign governments or government bodies** Embassy of the People's Republic of China

# Grants and sponsorships

#### Grants

Department of the Prime Minister and Cabinet Office for the Arts Gordon Darling Foundation National Archives of Australia National Film and Sound Archive National Museum of Australia

#### Sponsorships

Copyright Agency Limited The Brassey of Canberra\* B2B Canberra's Business and Government Magazine\*

Sponsors who supplied goods and/or services to the Library in 2010–11 are indicated by an asterisk (\*).

# Substantial financial donations and bequests

#### Bequests

Estate of Dr H.C. (Nugget) Coombs Estate of Ms Alison Euphemia Grant Lipp Estate of Ms Maxine Poynton Baker Estate of Mr Harold S. Williams Donation in her memory by friends of Barbara Goodhew

#### Support a Book program

Dr Diana Carroll Griffith 8 Book Club

#### Fellowships

Friends of the National Library of Australia (Friends of the National Library Travelling Fellowship)

Mrs Pat McCann (Norman McCann Summer Scholarships)

Mrs Alison Sanchez (Kenneth Binns Travelling Fellowship)

Dr John Seymour and Mrs Heather Seymour AO (Seymour Summer Scholarship)

Minerals Council of Australia (Minerals Council of Australia Fellowship)

### **Treasures Gallery Appeal**

Refer to Appendix I for details

# National Library of Australia Fund

Refer to Appendix J for details

#### Other Projects

Mrs Alison Sanchez (Kenneth Binns Lecture)

Dr John Seymour and Mrs Heather Seymour AO (Seymour Lecture in Biography)

Collective donations to the Trailblazing Women Lawyers Project

Collective donations to the Digitise 'The Dawn' Project

Mr James A. Ferguson (John Alexander Ferguson biography)

Origin Foundation (Handwritten: Ten Centuries of Manuscript Treasures from Staatsbibliothek zu Berlin)

Macquarie Group Foundation (Handwritten: Ten Centuries of Manuscript Treasures from Staatsbibliothek zu Berlin)

Mr Kevin McCann AM (Handwritten: Ten Centuries of Manuscript Treasures from Staatsbibliothek zu Berlin)

# Appendix I

# **Treasures Gallery Appeal**

The generosity of many individuals and organisations at all levels of giving and support has made possible the development of a new permanent exhibition space within the Library. The Treasures Gallery, opening in October 2011, will showcase significant and rare cultural heritage materials from the earliest colony at Port Jackson to important contemporary material including Indigenous documents such as the papers of Edward Koiki Mabo.

Treasures Gallery support levels are:

- Principal Treasures Gallery Partners—\$1 million and above
- Platinum Treasures Gallery Partners—\$250,000 and above
- Gold Treasures Gallery Partners—\$100,000 and above
- Silver Treasures Gallery Partners—\$50,000 and above
- Bronze Treasures Gallery Partners—\$25,000 and above
- Opal Treasures Gallery Partners—\$10,000 and above
- Jade Treasures Gallery Partners—\$5,000 and above
- Amber Treasures Gallery Partners—up to \$5,000.

The individuals and organisations listed in this appendix have collectively contributed more than \$3 million to the Treasures Gallery Appeal since it commenced in 2001. The Library gratefully acknowledges their generosity.

| Principal Treasures Gallery Partner          | <b>Opal Treasures Gallery Partners</b>  |
|--|---|
| The Ian Potter Foundation                    | F. and J. Ryan Foundation               |
| Platinum Treasures Gallery Partners          | Mr Philip Flood AO and Mrs Darole Flood |
| John T. Reid Charitable Trusts               | GHD Pty Ltd*                            |
| Sidney Myer Fund                             | Dr Kenneth Moss AM and Mrs Glenn Moss   |
| Gold Treasures Gallery Partners              | Jade Treasures Gallery Partners         |
| ActewAGL*                                    | Ms Cynthia Anderson                     |
| Dr James Bettison and Ms Helen James         | Dr Desmond Bright and Dr Ruth Bright AM |
| Professor Henry Ergas                        | Mr Michael Heard and Mrs Mary Heard     |
| Harold Mitchell Foundation                   | Mr Robert Hill-Ling AO and Mrs Rosemary |
| Macquarie Group Foundation                   | Hill-Ling OAM                           |
| Mr Kevin McCann AM                           | Mrs Claudia Hyles                       |
| Thyne Reid Foundation                        | Mr Baillieu Myer AC and Mrs Sarah Myer  |
| Silver Treasures Gallery Partner             | Miss Kay Rodda                          |
| Friends of the National Library of Australia | Mrs Mary Louise Simpson                 |
| Bronze Treasures Gallery Partners            | Mr John Uhrig AC and Mrs Shirley Uhrig  |
| Mr James Bain AM and Mrs Janette Bain        | One supporter donated anonymously at    |
| Mr Victor Crittenden OAM                     | this level.                             |
| Mr James O. Fairfax AC                       |   |

| Amber Treasures Gallery Partners          | Mr Brian Davidson                                   |
|---|---|
| Mr Karl Alderson                          | Dr Mary Dickenson                                   |
| Dr Marion Amies                           | Mr Norman Dickins                                   |
| Mr Shane Baker and Ms Linda Pearson       | Ms Rita Dodson                                      |
| Ms Lucy Bantermalis                       | Ms Naomi Doessel                                    |
| Mr and Mrs R.N. Barnett                   | Ms Chris Dormer                                     |
| Dr Pamela Bell OAM                        | Ms Melanie Drake                                    |
| Mrs Jessie Bennett                        | Mr Ian Dudgeon and Mrs Kay Stoquart                 |
| Mrs Maree Bentley and Mr Geoffrey Bentley | Mr Peter Duffy                                      |
| Ms Wendy Bertony                          | Ms Jeanette Dunkley                                 |
| Ms Baiba Berzins                          | Ms Kristen Durran                                   |
| Mr Udai N. Bhati                          | Ms Ennis Easton                                     |
| Mrs Phoebe Bischoff OAM                   | Mr Greg Ellway                                      |
| Mrs Rita M. Bishop                        | Mrs Pauline Fanning ISO, MBE                        |
| Blake Dawson Waldron                      | Professor Frank Fenner AC, CMG, MBE                 |
| Mr Kevin J. Blank                         | Mrs Shirley Fisher                                  |
| Mr Warwick Bradney                        | Mr Anthony Francombe and Mrs Roma                   |
| Mrs Mary Brennan                          | Francombe   |
| Sir Ron Brierley                          | Dr Donald Gibson                                    |
| Mr John H. Brook                          | Mr Ross Gibson and Mrs Rellie Gibson                |
| Ms Megan Brown                            | Ms Margot Girle                                     |
| Dr Robert Brown                           | Ms Sylvia Glanville                                 |
| Dr Thomas Brown AM                        | Ms Erica Gray                                       |
| Dr Geoffrey A. Burkhardt                  | Ms Sue Gray   |
| Ms Sheila Byard                           | Mr Jacob Grossbard                                  |
| Mr Graeme Camage and Mrs Elaine Camage    | Ms K.E. Halfpenny                                   |
| Mr Clyde Cameron AO                       | Mr and Mrs Warren Harding                           |
| Mrs Jennie Cameron                        | Mr John Hawkins and Mrs Robyn Hawkins               |
| Dr John J. Carmody                        | Ms Marion Hicks                                     |
| Ms Jennifer Carrington                    | Ms Tracey Hind                                      |
| Dr Diana Carroll                          | Mrs Janet Holmes à Court AO                         |
| Dr Patricia Clarke OAM, FAHA              | Mr Stephen Holt                                     |
| Mr G. Colson                              | Mrs J.M. Hooper                                     |
| Dr Veronica Condon                        | Mr Neville Horne and Mrs Noreen Horne               |
| Ms Barbara Connell                        | Dr Ron Houghton DFC and Mrs Nanette                 |
| Dr Russell Cope PSM                       | Houghton  |
| Professor James Cotton                    | In memory of Mr Reginald Fox and<br>Mrs Phyllis Fox |
| CRA International                         | Mis Phyllis Fox<br>Ms Katharine P. Hunter           |
| Mr Brian R. Crisp                         | Dr Anthea Hyslop                                    |
| Ms Debra Cunningham                       | Mr Ashton Johnston                                  |
|   |   |

Ms Ruth S. Kerr Ms A. J. Kitchin Ms Kaye Lawrence Mr Paul Legge-Wilkinson and Mrs Beryl Legge-Wilkinson Mr Andrew Ligertwood and Mrs Virginia Ligertwood Ms Nina Loder Ms Louise Luscombe Mr Donald McDonald AC and Mrs Janet McDonald AO Dr Rosemary McKenna Mr G. Meldrum Mrs Denyse Merchant Mrs Eveline K. Milne Mrs Mary Mitchell Ms G. Morrison Mr Claude Neumann Ms Michelle Nichols Ms Margaret Nixon Mr John Oliver and Mrs Libby Oliver Mrs Janette Owen Mr Angus Paltridge and Mrs Gwen Paltridge Ms Penny Pardoe-Matthews Mr J.W. de B. Persse In memory of Mr Noel Potter Lady Joyce Price **Oantas Airways Limited** The Hon Margaret Reid AO Mr Chris Richardson and Mrs Cathy Richardson Mrs Elizabeth Richardson OAM Mr Jack Ritch and Mrs Diana Ritch Ms Colleen Rivers Mrs Patricia Roberts Mrs Pamela Robinson Professor Alan Robson AM Mr Alan Rose AO and Mrs Helen Rose Ms Jane Sandilands Ms Jude Savage Mr Graham Scully

**Mrs Florine Simon** Ms Jill Smith Mrs Jane Smyth Mr Gavin Souter AO and Mrs Ngaire Souter Mr David Sparrow Mr Peter Spyropoulos Mrs Elinor Swan Mr Jack Taylor and Mrs Jess Taylor Mr K. Temperley Mrs Dossie Thompson Mr Bill Thorn and Mrs Angela Thorn Mrs Helen Todd Mr Tony Triado Mrs Geraldine Triffitt Ms Lisa Turner Mr J. Visione Mr Brian Wall and Mrs Margaret Wall Dr John O. Ward Ms Kylie Waring and Mr Tim Dyke Ms Lucille Warth Mr Sam Weiss and Mrs Judy Weiss Ms Eve White Mr Richard White Professor Robin Woods AM Words Discussion Group Four supporters donated anonymously at this level. Many other individual supporters contributed

generously through the Exhibitions Donations Box.

Contributors who supplied goods and/ or services to the Library in 2009–10 are indicated by an asterisk (\*).

# Appendix J

# **National Library of Australia Fund**

The National Library of Australia Fund was launched in 2009. The Fund will help to ensure that the Library's Australian documentary heritage collections remain world class and accessible.

National Library of Australia Fund donors are acknowledged at the following gift levels:

- Platinum Patron—gifts of \$100,000 and above
- Gold Patron—gifts of \$50,000 and above
- Silver Patron—gifts of \$25,000 and above
- Bronze Patron—gifts of \$10,000 and above
- Patron—gifts of \$1,000 and above
- Donor—gifts up to \$1,000.

The Library gratefully acknowledges the generosity of donors and patrons. Listed below are donors who have given during 2010–11 and Patrons who have given to the National Library of Australia Fund since its inception in 2009.

| Silver Patron                           | Ms Marjorie Lindenmayer                  |  |  |  |  |
|---|--|--|--|--|--|
| Dr Ron Houghton DFC and                 | Dr Jan Lyall PSM                         |  |  |  |  |
| Mrs Nanette Houghton                    | Ms Janet Manuell SC                      |  |  |  |  |
| Bronze Patron                           | Mrs Vacharin McFadden                    |  |  |  |  |
| Associate Professor Noel Dan AM and     | Mr Peter McGovern AM                     |  |  |  |  |
| Mrs Adrienne Dan                        | Ms Fiona McLeod SC                       |  |  |  |  |
| Two supporters have donated anonymously | Dr Kenneth Moss AM and Mrs Glennis Moss  |  |  |  |  |
| at this level.                          | Ms Jane Needham SC                       |  |  |  |  |
| Patrons                                 | Mr John Oliver and Mrs Libby Oliver      |  |  |  |  |
| Dr Marion Amies                         | Dr Melissa A. Perry QC                   |  |  |  |  |
| Arkajon Communications Pty Ltd          | Mrs Pamela Pickering                     |  |  |  |  |
| Mrs Jennifer Batrouney SC               | Professor Alan Robson AM                 |  |  |  |  |
| Mrs Phoebe Bischoff OAM                 | Ms Kay Rodda                             |  |  |  |  |
| Mrs Josephine Calaby                    | Ms Chris Ronalds AM, SC                  |  |  |  |  |
| Mr Victor Crittenden OAM                | Rotru Investments Pty Limited for        |  |  |  |  |
| The Lady Ebury                          | Mrs Eve Mahlab AO                        |  |  |  |  |
| Mr Andrew Freeman                       | Mr William Thorn and Mrs Angela Thorn    |  |  |  |  |
| Ms Jan Fullerton AO                     | Mr John Ulm and Mrs Valda Ulm            |  |  |  |  |
| Ms Jane Hemstritch                      | Ms Laura Wells                           |  |  |  |  |
| Mrs Claudia Hyles                       | Four supporters have donated anonymously |  |  |  |  |
| Ms Anna Katzmann                        | at this level.                           |  |  |  |  |
| Dr Terry Kirk and Professor Joyce Kirk  |  |  |  |  |  |

#### Donors Mrs Margaret J. Mashford Mr Quentin Anthony Dr Thomas Mautner Mrs Ninette Boothroyd Mayne-Wilson and Associates Mrs Mary Brennan Dr Michael McKernan Dr Doreen Bridges AM Ms Jennifer McVeigh Mr William Brown Mr Peter Mecham Dr Miles Burgess and Mrs Ann Burgess Mr Geoffrey Meldrum Mr David Burke OAM Mr John Myrtle and Mrs Bronwyn Myrtle Ms Jennifer Carrington Mr Claude Neumann Mrs Salli Chmura Mr Robert O'Connor OC Dr Patricia Clarke OAM, FAHA Mr Terence O'Neill Mr Brian Crisp Mrs Shirley O'Reilly Mrs Janette Owen Mrs Robyn Dean Mr Norman Dickins Mr Angus Paltridge Mr Malcolm Downing Mr J.W. de B. Persse Mr Allan Dudley Professor John Ramsland OAM, FACE and Dr Marie Ramsland Mrs June D. Foster Mr Leslie Roberts Mr Brian Fulton-Kennedy Dr Kris Sae Lee Ms Jennifer Gleeson Mrs Denise Scanlon Ms Christine Goode PSM Ms Mary Scholes Mrs Joyce Gow Ms Mary Sheen Mrs Isobel Hamilton Mr David Sparrow Mr Eric Harley Mr Peter Spyropoulos Mr Stephen Holt Mrs Gay Stuart and Mr Charles Stuart Mrs Joan M. Hooper Ms Anna Sura Dr Anthea Hyslop Mrs Margaret Taylor and Mr Linden Taylor Dr J. Vaughan Johnson Mrs Muriel Taylor Mr Arnold Johnston and Mrs Ailsa Johnston Mrs Doris Thompson Mrs Funice lukes Mrs Helen Todd Mrs Lily Kahan Mr Dave Tunbridge Mr David Kennemore Ms Jan Twomey Ms Anne Latreille Ms Jill Waterhouse Mr Paul Legge-Wilkinson and Mrs Beryl Legge-Wilkinson Ms Margaret Watts Professor Susan Magarey AM Ms Camilla Webster Mr Stephen Mally Mr Dan Young Mr John Malone Twenty-one supporters have donated anonymously at this level.



Thomas John Domville Taylor (c.1817–1889) Squatters Attack on an Aboriginal Camp, One Tree Hill, Queensland 1843 pencil drawing; 10.5 x 29.2 cm Pictures Collection, nla.pic-vn4970952 New acquisition

# GLOSSARY AND INDEXES



Thomas John Domville Taylor (c.1817–1889) First Camp at Tummaville, Darling Downs, Queensland 1844 pencil drawing; 16.5 x 12.3 cm Pictures Collection, nla.pic-vn4970965 New acquisition

## Glossary

| Balanced<br>Scorecard                  | A strategic management tool   |  |
|--|---|--|
| effectiveness                          | The extent to which actual outcomes are achieved, against the outcomes planned, via relevant outputs or administered expenses   |  |
| gigabyte                               | 1,000 megabytes of data storage capacity  |  |
| Libraries<br>Australia                 | A service providing information about items held by Australian libraries,<br>used by Australian libraries for automated cataloguing and inter-lending<br>see librariesaustralia.nla.gov.au  |  |
| logarithmic<br>scaling                 | A scale of measurement in which equal distances on the scale represent<br>equal ratios of increase (for example, with logarithmic scale to the base<br>of 10, the numbers 10, 100 and 1,000 are shown separately by equal<br>distances on the graph)              |  |
| OCLC WorldCat                          | A global network of library content and services; see oclc.org/worldcat   |  |
| open source                            | The development method used for many pieces of software where the source is freely available for anyone to work on, modify, learn from or use in other projects   |  |
| outcomes                               | The results, impacts or consequences of actions by the Australian<br>Government on the Australian community   |  |
| PANDORA:<br>Australia's Web<br>Archive | A web archive established by the Library in 1996. See pandora.nla.gov.au  |  |
| performance                            | The proficiency of an agency or authority in acquiring resources economically and using those resources efficiently and effectively in achieving planned outcomes   |  |
| performance<br>targets                 | Quantifiable performance levels or changes in level to be attained by a specific date   |  |
| petabyte                               | 1,000 terabytes   |  |
| quality                                | Relates to the characteristics by which customers or stakeholders judge<br>an organisation, product or service  |  |
| reference<br>service                   | Services provided by the Library that assist users to understand and navigate the information environment to pursue independent self-directed research  |  |
| Reimagining<br>Libraries               | An initiative of National and State Libraries Australasia, in which the<br>Library is working with the state and territory libraries and the National<br>Library of New Zealand to transform its library services to better meet<br>user needs in the digital age |  |
| terabyte                               | 1,000 gigabytes of data storage capacity  |  |
| Trove                                  | A national discovery service implemented by the Library in November<br>2009, providing a single point of access to a wide range of traditional and<br>digital content from Australian collections and global information sources                                  |  |
| web 2.0                                | The second generation of the World Wide Web, particularly the<br>movement away from static web pages to dynamic and shareable<br>content and social networking  |  |

# **Shortened forms**

| ADT     | Australasian Digital Theses  |
|---------|--|
| AGIMO   | Australian Government Information Management Office                        |
| ANPlan  | Australian Newspaper Plan  |
| APS     | Australian Public Service  |
| CAC Act | Commonwealth Authorities and Companies Act 1997                            |
| DLIR    | Digital Library Infrastructure Replacement                                 |
| EA      | Enterprise Agreement   |
| EAP     | Environmental Action Plan  |
| EL      | executive level  |
| EMS     | Environmental Management System  |
| ERA     | Electronic Resources Australia   |
| FaHCSIA | Department of Families, Housing, Community Services and Indigenous Affairs |
| FOI Act | Freedom of Information Act 1982  |
| GST     | good and services tax  |
| HSMAs   | Health and Safety Management Arrangements                                  |
| IT      | information technology   |
| NSLA    | National and State Libraries Australasia                                   |
| OCLC    | Online Computer Library Center   |
| OHS     | Occupational Health and Safety   |
| PADI    | Preserving Access to Digital Information                                   |
| PANDORA | Preserving and Accessing Networked Documentary Resources of Australia      |
| RDA     | Resource Description and Access  |
| SES     | Senior Executive Service   |
|         |  |

## **Compliance index**

This report complies with the Commonwealth Authorities and Companies (Report of Operations) Orders 2008 issued by the Minister for Finance and Deregulation on 30 June 2008.

| Requirement                                      | Page       |
|--|------------|
| Enabling legislation and responsible Minister    | 19         |
| Organisational structure                         | 20         |
| Review of operations and future prospects        | 3-9, 43-57 |
| Judicial decisions and reviews by outside bodies | 25         |
| Effects of ministerial directions                | 24         |
| Directors  | 111        |
| Statement on governance                          | 19–24      |
| Indemnities and insurance premiums for officers  | 25         |

While not required of statutory authorities, this report also selectively complies with the Department of the Prime Minister and Cabinet's *Requirements for Annual Reports* approved on 8 July 2011 by the Joint Committee of Public Accounts and Audit under subsections 63(2) and 70(2) of the *Public Service Act 1999*.

| Requirement                           | Page        |
|---------------------------------------|-------------|
| Commonwealth Fraud Control Guidelines | 29-30       |
| Occupational Health and Safety        | 30-32       |
| Assets management                     | 32-33       |
| Purchasing                            | 34          |
| Consultants                           | 28, 124–125 |
| Financial statements                  | 61          |
| Freedom of information                | 25, 120–121 |
| Grant programs                        | 35          |

#### Index

Acacia Armata (Redouté) 16, 18 acquisitions 7, 16, 18, 58, 60 Asian Collection 108, 110 Manuscripts Collection 8 Maps Collection 7, 40, 42 Pictures Collection ix, 2, 8, 138, 140 ACT Library Service 6 Adams, The Hon Dick 111 Adcorp Australia Ltd 28 advertising and market research 28 Annales des sciences naturelles (Brongniart, Audouin and Dumas), atlas supplement 58, 60 ANPlan 55 Apology to Forgotten Australians and Former Child Migrants (oral history project) 6, 26, 53 - 4Arago, Jacques 7 archival collections, access to, NSLA libraries 53 archival records (NLA), access to 121 Armfield. Neil 8 Arrowsmith, Aaron, maps 40, 42 Asia Studies Full Text Online 7 Asian Collection, new acquisitions 108, 110 AskNow chat reference service 53 asset management 32-3 Asset Management Committee 32 assets, total 13 Assistant Directors-General 19, 20 assistive technology room 26 Audit Committee 22–3, 24, 115 Auditor's report, independent 62-3 Aurion Human Resources Management Information System 28 Australasian Digital Theses (ADT) program 54 Australian Backyard Explorer (Macinnis) 49 Australian Consolidated Press 6, 48 Australian Government Information Management Office (AGIMO) 43 Australian National Audit Office 24, 29, 62–3 Australian National Bibliographic Database 55 Australian Newspaper Plan (ANPlan) 55 Australian newspapers, digitisation 6, 37, 48, 55 Australian Newspapers service 6, 27, 36, 38, 51, 55 Australian Public Service Code of Conduct and Values 30 Australian Public Service Commission Ethics Advisory Service 30 State of the Service Employee Survey 28

Australian Research Online service 36, 54 The Australian Women's Weekly 27 digitisation 6,48 donation of missing copies 48 balance sheet 66-7 Balanced Scorecard 23, 31 Barkindki Elders 25 Barrup Archives and Collection Group 25 Beer, Maggie 8 Bell, George W. Three Women and Two Men Playing Cricket in a Back Alley (photograph) ix Women Workers Supervising Sterilised Sliced Beans Being Filled into Cans at Leeton Co-operative Cannery (photograph) 2 beauests 131 Better Practice Guide: Fraud Control in Australian Government Entities 29 Bible (Royal Navy issue to convicts) 7 bibliographic description of library materials, international standard 43 Bijon, Dr Beatrice 35 Binns, Kenneth 35 blogs 36, 44 Bonpland, Aimé, Description des Plantes Rares Cultivées à Malmaison et à Navarre 7, 16, 18 book awards 49 Book Industry Strategy Group, submission to 24 Books Alive 26 botanical books 7, 16, 18 Bringing Them Home (Stolen Generation oral history project) 6, 26, 54 building redevelopment and design projects 32-3 Building Works Coordination Committee 32 Burn, Margy 20 Business Contingency Plan for Critical Building Systems 24 Business Continuity Plan 24, 33 Cameron, Jasmine 20 Campbell, Debbie 20 The Canberra Times 6 Canberra Youth Theatre Company 26 capital works projects 32-3 Carr, Senator the Hon Kim 24 cash flow 15

cash flow statement 69 cataloguing projects 49

cataloguing/indexing, collection items 45, 47 Cathro, Dr Warwick 114 Cengage Gale 54 Chair's report 3-4 Chan, Dr Kay-Wah 35 'Chart of the Southern Promontory of America from the Spanish Survey Made in the Years 1789, 1790, 1794 and 1795' (Arrowsmith) 40, 42 'A Chart of West Falkland Island from an Actual Survey by Lieut. Thos. Edgar of the Royal Navy in the Years 1786 & 1787' (Arrowsmith) 42 Charter of Operations 24 Charter of Public Service in a Culturally Diverse Community 25 Children's Book Week 26 Chinese Communist Party 7 climate change patterns, historical project 54 Coates, Stephanie 35 collaborating nationally and internationally 5, 6, 53 agencies subscribing 55, 56 collaborative services standards and timeframes 55, 57 issues and developments 54-5 major initiatives 53-4 performance 55-7 records/items contributed by subscribing agencies 55, 56 Collaborative Collections Project 53 collecting and preserving Australia's documentary heritage 43 issues and developments 44-5 major initiatives 43-4 performance 45-7 collecting program, overseas 6, 44 collection access 48 issues and developments 49–50 major initiatives 48-9 performance 50-2 Service Charter 51 collection asset 32 collection building 6-7 Collection Disaster Plan 23 collection items catalogued/indexed 45, 47 digitisation, donor recognition 49 on display, illumination policy 45 preservation treatment 45 rare acquisitions 7, 16, 18 storage and maintenance 45, 46 see also acquisitions

collection management, workflow 44 collection materials decline in demand for physical items 49, 50 delivered to users 50-1 direct online ordering of 49 efficient workflows in supplying 49 resource guides to finding and using 49 website access 50, 51–2 Collection Storage Plan 45 collections digital 37, 43 publications promoting 49 substantial material donations 130 Comcare's National Campaign on Health and Safety Management Arrangements 31 Comcover insurance coverage 25 insurance premium rate 32 Risk Management Benchmarking Survey 25 committees, NLA 22-3, 24, 28, 29, 32, 33, 115-16, 118-19 Commonwealth Authorities and Companies Act 1997 19, 23, 24, 64, 122 Commonwealth Ombudsman 25 Community Heritage Grants Program 6, 35 **Community Heritage Grants Steering** Committee 119 community based projects 26 complaints 25, 26, 27-8 compliance index 143 compliments 26, 27 Conservation Management Plan 33 Constans, C. (lithographer), Nyctinome du Brésil 60 consultancy services 28, 124-5 Consultative Committee 29 contemporary Indigenous dance, collecting project 26 contract management and procurement practices 34 Cook, James, Endeavour journal 8 Copies Direct 49 Corbould, Mark 20 corporate governance 21-4 Corporate Governance Committee 23, 116 corporate management 28-36 Corporate Management Forum 28, 36 Corporate Management Group 23, 33, 34 Corporate Planning Framework 23 Council 19, 22 Council members 22, 111-14

Crean, The Hon Simon 19 Crisp, Amos 7 Crowe-Delaney, Lesley 35 Cundall, Peter 8

The Dawn, digitisation 6, 131 Department of Families, Housing, Community Services and Indigenous Affairs 6,53-4 Department of the Prime Minister and Cabinet Office for the Arts 6, 35, 44 Description and Cataloguing Project 53 Description des Plantes Rares Cultivées à Malmaison et à Navarre (Bonpland) 7, 16, 18 Development Council 117 Développement de la Fécule dans les organs des Céréales (Pleé) 58 digital collections 37, 43 growth in storage 37 storage by material 37 Digital Library Infrastructure Replacement (DLIR) project 44 digital materials, legal deposit 2, 44 digital preservation system 43-4 digitisation 6 Australian journals 48 Australian newspapers 6, 37, 48, 55 collection items, donor funding recognition 49 notable items 6, 45 Director-General 2, 19, 20, 22, 23 Director-General's review 5–9 Disability Action Plan 30 Disability Framework 30 disability strategy 30 discovery service see Trove Dissertatio de Quadrante Murali (Nicander) 7 Dombrovskis, Peter, photographic archive digitisation 6 donations, grants and sponsorships 7, 49, 130-1, 133-7 The Dunera Boys: Seventy Years On 8 Dürer, Albrecht, The Great Passion 45

e-book publishing 50 e-books 36 e-journals, direct access to 49 e-resources facet (catalogue search result screen) 49 efficiency dividend (government funding model) 9 Electronic Resources Australia (ERA) consortium 55 Emergency Planning Committee 24, 33 energy efficiency 34 English as a second language groups, visits from 25 Enterprise Agreement 29, 30, 126 Environment Protection and Biodiversity Conservation Act 1999 33 Environmental Action Plan (EAP) 33 environmental management 33-4 Environmental Management Plan 33 Environmental Management System (EMS) 9,33 equal employment opportunity 128 equity 13 equity statements 68 ethical standards 30 events program 8 Exhibition Gallery 2, 8, 32, 34, 48 exhibition program 8,48 expenses 12 external audit 24, 62–3

federal election, 2010 materials 7 fellowships 8, 35, 131 Fellowships Advisory Committee 119 feminist newspaper, digitisation 6 Fenby, Claire 35 Ferguson, James A. 131 Ffoulkes, Patty, scrapbook 45 financial donations 131 financial performance summary 11–15 financial statements 61–72 notes to 73-107 Fire and Mechanical Services upgrade project 32 First Camp at Tummaville, Darling Downs, Queensland (Taylor) 140 The Fitzwilliam Book of Hours (Folio Society facsimile) 7 folklore recordings 44 Forgotten Australians and Former Child Migrants (oral history project) 6, 26, 53-4 Fraud Management Policy 29 Fraud Risk Assessment and Fraud Control Plan 29-30 Freedom of Information 25, 120-1 Freycinet, Louis de 7, 40, 42 Freycinet, Rose de 7 Friends Lounge 8 Friends of the National Library 131 Friends of the National Library Travelling Scholarship 35, 131 fringe publishing blog 36, 44 Fullerton, Jan 2, 114

Garrett, The Hon Peter 19 Gatenby, Pam 20 gifts and grants 130–1, 133–7 glossary 141–2 government enquiries 24 grant programs 8, 35

Handwritten: Ten Centuries of Manuscript Treasures from Staatsbibliothek zu Berlin (exhibition) 48, 131 Harold S. Williams Trust 8, 35 Harold White Fellowships 35 Ha'u maka Lucas (Ximenes) 7 Hawkesbury Library Service 6 Hay, Prof. John 111 hazard assessments 31 health promotion 31 Hemstrich, Jane 111 Heritage Management Strategy 33 historical furniture, management and preservation 33 House of Representatives Standing Committee on Infrastructure and Communications 24 Human Resources Management Information System 28 Hume repository 32 Hunter, Capt. John, Birds & Flowers of New South Wales Drawn on the Spot in 1788, '89 & '90 (sketchbook) 45

Illumination of Collection Items on Display, policy development 45 income 11 income statement 65 indemnities 25 independent auditor's report 62–3 Indigenous dance, contemporary 26 Indigenous groups, visits from 25 Indigenous Literacy Project 26 Information Communications and Technology sub-plan 28 Information Publication Scheme (IPS) 121 information technology 36 infrastructure and services 37-9 innovation 36 open-source software contentmanagement system 9, 38, 49 Information Technology Disaster Recovery Plan 23-4 innovation 36 Inquiry into the Role and Potential Benefits of the National Broadband Network, submission to 24

insurance coverage and premiums 25, 32 Insurance and Risk Management Corporate Insurance Forum 25 internal audit reports 24 *Irish Newspaper Archives* 7 *I've Got a Feeling!* (Reeder) 49

Japan Fellowships 8, 35 Japan Study Grants 8 Jennings, Kate 8 John, Sarah 35 Jolly, Dr Martyn 35 journals digitisation 48 *see* also e-journals Junor, Andrew 35

Kabuki actors banzuke (woodblock prints) 110 Kelty, Russell 35 Kenneth Binns Lecture 8 Kenneth Binns Travelling Fellowship 35, 131 Kenneth Myer Lecture 8 Koch, Christopher 8 Kostakidis, Mary 112 Kruk, Robyn 112 Kunichika Toyohara 35 Yanone Hachiro: Ichikawa Danjuro (woodblock print) 108 land and buildings 32-3 Latham, Russell 35 Lawson, Prof. Stephanie 35 legal action 25 legal deposit 2, 6, 44 legislation 19, 122 liabilities, total 14 Libraries Australia 5, 23, 53, 57 activities 55

member numbers 55 Libraries Australia Advisory Committee 118 Libraries and Information Week 26 Library Council 44 Libraryhack 2011 (mashup and apps competition) 36 lift refurbishment 32 Light Railway Research Historical Society 54 Linehan, Gerry 20 Liverpool City Council 6 Liz Lea Dance 26 London Missionary Society collection, digitisation 45 Long, Brian 112 Longreach Leader, digitisation 6

Longreach Regional Council 6

Mabo, Edward Koiki, papers 8 McCann, Kevin 112, 131 McCann, Pat 35, 131 Macinnis, Peter, Australian Backyard Explorer 49 Macquarie Group Foundation 131 Main Reading Room, new entrance and improvements 2, 8, 28, 32, 34, 48 Malhi, Dr Amrita 35 Manuscripts Collection, new acquisitions 8 Maps Collection, new acquisitions 7, 40, 42 Marcie Muir collection of Australian children's literature, cataloguing of 49 Martin, Dr Toby 35 Mature Age Staff Strategy 30 Mayhew, Louise 35 Melham, Daryl 113 Minerals Council of Australia Fellowship 8, 35, 131 Minister for the Arts 19 Minister for Environment Protection. Heritage and the Arts 19 Minister for Innovation, Science and Research 24 ministerial directions 24 mobile computing 36 Mosman Library 54 Museum of Australian Democracy 8 National and State Libraries Australasia (NSLA) Australian Newspaper Plan 55 collaboration 5, 53 E-resources Consortium 53 National Archives of Australia 6, 35 National Broadband Network, opportunities through 9, 24 National Capital Authority 28 National Disability Strategy 30 National Film and Sound Archive 6, 35, 44, 50 National Folk Festival 35 National Library Act 1960 19, 22, 120, 122 National Library of Australia committees 22–3, 24, 28, 29, 32, 33, 115–16, 118-19 corporate governance 21-4 Council 19, 22 Council meetings 114 Council members 22, 111–14

National Library of New Zealand 141 National Library Regulations (1994) 122 National Museum of Australia 6, 35 National Reconciliation Week 26 National Relay Service 26 National Safety Council of Australia 30 Newland, Amy 35 newspapers digitisation 48, 55 microfilming 55 online versions, text correction 54 preservation and storage guidelines 55 Nicander, Henric, Dissertatio de Quadrante Murali 7 Norman McCann Summer Scholarships 8, 35, 131 Nuremberg Chronicle 45 Nyctinome du Brésil (Constans lithograph) 60 occupational health and safety 9, 30-2, 128 Occupational Health and Safety Act 1991 31 reporting requirements 31 OCLC WorldCat service 5, 55 Office of the Australian Information Commissioner on the Draft Principles on Open Public Sector Information, submission to 24 online services 5, 6, 7, 26, 27, 36, 44, 49, 51, 53, 54 open-source software content-management system 9, 38, 49 operating outcome 11 oral history collection, interviewees 8 oral history projects 6, 26, 44, 53-4 organisational structure 19–20 Origin Foundation 131 outcome and program structure 43, 74 strategies 43-57 overseas collecting program, review 9,44 PADI: Preserving Access to Digital Information, closure 45 PANDORA: Australia's Web Archive 7,43 Parkinson, Sydney 45 parliamentary committees 24 people with disabilities, services for 26 people management 28–32 Performance Management Framework 29, 30 Peters, Dr Nonja 113 photographic archives 44

National Library of Australia Enterprise

National Library of Australia Fund 136–7

National Library of Australia National Folk

Agreement 2010-2011 126

Festival Fellowship 35

functions 19

objectives 74

Development Council 117

Service Charter 26-8, 51

organisational structure 19–20

photographs, new acquisitions ix, 2, 8 Pictures Collection, new acquisitions ix, 2, 8, 138,140 plant and equipment 32, 34 Pleé, V., Développement de la Fécule dans les organs des Céréales 58 policies and documents 122-3 Portfolio Budget Statement 2010-11 43 preservation system, digital 43–4 preservation treatment, collection items 45 Prime Minister and Cabinet portfolio 19 cooperation on corporate management issues within 36 print publications, overseas, review 9, 44 procurement practices 34 project management methodology 35 public accountability 24-8 Public Service Act 1999 19, 122, 126 publications promoting the Library's collection 49 receive awards 49 purchasing 34

Re-imagining Libraries initiative 5,49 Collaborative Collections Project 53 Description and Cataloguing Project 53 future reference services 53 Redouté, Pierre, Acacia Armata 16, 18 Reeder, Stephanie Owen, I've Got a Feeling! 49 reference services, future 53 remuneration 29 Senior Executives 29, 99–101 research guides (collection material use) 49 Resource Description and Access (RDA) standard 43 Risk Management Framework 23–4 Risk Management Register 23 RMIT Publishing 54 Rockhampton Regional Council Library 54 Sanchez, Alison 35, 131

Schwirtlich, Anne-Marie 2, 5–9, 20, 113 Searle, E.W., photographic archive digitisation 6 Security Access Control system 32 security and business continuity 33 Senior Executives remuneration 29, 99–101 staff movements 127 Service Charter 26–8, 51 Seymour, Heather 35, 131 Seymour, John 35, 131 Seymour Lecture in Biography 8 Seymour Summer Scholarship 8, 35, 131 shared procurement arrangements 34 Smith, Prof. Bernard (art historian), manuscripts 8 social history projects 8 social justice and equity 25-6 social networking 36, 44 Spalding, Frances 8 Spigelman, The Hon James 3-4, 111 sponsorships 130 Squatters Attack on an Aboriginal Camp, One Tree Hill, Queensland (Taylor) 8, 138 Stacey, Wes, photographic archive digitisation 6 staff 126-9 classification 127 disability strategy 30 distribution by division 126 Enterprise Agreement 29, 30, 126 equal employment opportunity 128 occupational health and safety 9, 30–2, 128 remuneration 29 training 26, 31, 128-9 workforce planning 28-9 workplace diversity 30 see also Senior Executives State Library of New South Wales 6, 48 State Library of Victoria 6 statement of changes in equity (consolidated) 68 statement of changes in equity (NLA) 68 statement of comprehensive income 65 Stolen Generation oral history project 26, 54 storage systems upgrade 45 Stow, Randolph, personal papers 8 Strategic Building Master Plan 32, 33 Strategic Management Plan (building works) 32 Strategic Workforce Plan 28 strategies collaborating nationally and internationally 53-7 collecting and preserving Australia's documentary heritage 43-7 providing access to the National Library's collection 48-52 Stretton, Prof. Hugh, manuscripts 8 Summers, Vic 8 Suzuki, David 8 The Sydney Morning Herald 7

Taylor, Thomas John Domville 45 First Camp at Tummaville, Darling Downs, *Queensland* (pencil drawing) 140 Squatters Attack on an Aboriginal Camp, One Tree Hill, Queensland (pencil drawing) 8,138 Terra Incognita 7 Thomas, Deborah 113 Thomson, Prof. Alistair 35 Three Women and Two Men Playing Cricket in a Back Alley (Bell) (photograph) ix total assets 13 total liabilities 14 Trailblazing Women Lawyers Project 131 training 26, 31, 128-9 Treasures Gallery 2, 8, 15, 32, 34, 35, 45, 48 Treasures Gallery Appeal 133-5 Trood, Senator Russell 113 *Trove* 2, 5–6, 27, 38, 48, 49, 51, 53, 57 expansion of 6, 36, 54 major outage 37 newspaper text correction function 54 social engagement space 54 visitor access to 5, 54 wins 'Excellence in eGovernment' Award 6 True Stories: Writing History (conference) 8 Twitter 36, 54

Utzon, Jørn, Sydney Opera House shells model 8

Virtual Reference Project Group 53 visitors 2 volunteers, use of 49 *Voss Journey* festival 50

Wagdy Hanna and Associated Pty Ltd 25 web archiving 43 web harvesting 43 website access and usage 38, 50, 51–2 Werder, Felix, musical manuscripts 8 White, Richard 35 *Women Workers Supervising Sterilised Sliced Beans Being Filled into Cans at Leeton Co-operative Cannery* (Bell) (photograph) 2 woodblock prints 35, 108, 110 Woodside Valley Foundation 7 workforce planning 28–9 Workforce Planning Committee 28 workplace diversity 30 Ximenes, Teodosio, Ha'u maka Lucas 7

Yanone Hachiro: Ichikawa Danjuro (Kunichika) (woodblock print) 108 youth and special needs arts activities 26

Zhong gong zhong yao li shi wen xian zi liao hui bian (Classified Documents on the Chinese Communist Party) 7 zines 44

